

April 30, 2024

To,

The National Stock Exchange of India Ltd.

Exchange Plaza, Plot No. C/1, G- Block, Bandra Kurla Complex, Bandra (E), Mumbai- 400051. BSE Limited
Phiroze Jeejeebhoy Towers,
Dalal Street,
Mumbai- 400001

Scrip Symbol "MINDSPACE" (Units)

Scrip Code "543217" (Units) and Scrip Code "973069", "973070", "973754", "974075", "974668", "974882", "975068" and "975537" (Debentures) and Scrip Code: "726151" and Scrip Code: "726938" (Commercial Paper)

Subject: <u>Outcome of the meeting of the Board of Directors of K Raheja Corp Investment Managers Private</u>
<u>Limited, Manager to Mindspace Business Parks REIT, held on April 30, 2024.</u>

Dear Sir / Madam,

We wish to inform you that the Board of Directors ("Board") of K Raheja Corp Investment Managers Private Limited ("Manager"), Manager to Mindspace Business Parks REIT ("Mindspace REIT") at its meeting held on April 30, 2024, has, inter-alia:

A. noted that proceeds raised through issue of following Non-Convertible Debentures by Mindspace REIT have been utilized in line with the objects/purposes as stated in the concerned Information Memorandum, without any deviations or variations.

Security Description	ISIN	BSE Scrip Code
34,000 Listed, Rated, Secured, Non-cumulative, Taxable,	INEOCCU07108	975537
Transferable, Redeemable Non-Convertible Debentures of		
nominal value of INR 1,00,000 per debenture aggregating to		
INR 340,00,00,000/-		

Further, Enclosed please find herewith:

Details of extent and nature of security (ies) created and maintained with respect to each of the
Debentures are set out at Note No.37 of the Audited Condensed Standalone Financial Statements and
at Note No. 47 of the Audited Condensed Consolidated Financial Statements of Mindspace REIT,
(pursuant to Regulation 54(2) of the SEBI (Listing Obligation and Disclosure Requirements) Regulations,
2015 ("Listing Regulations") as Annexure 1.



- 2. Security Cover Certificate pursuant to Regulation 54(3) of the Listing Regulations, as **Annexure 2**.
- 3. Statement indicating the utilisation of the issue proceeds and the statement of Nil material deviation for the quarter ended March 31, 2024 under Regulation 52(7) and Regulation 52 (7A) of Listing Regulations, respectively, as **Annexure 3.**
- B. In accordance with Regulation 52 of the Listing Regulations, Mindspace REIT would be publishing the Audited Consolidated Financial Results for the year ended March 31, 2024 in the prescribed newspapers.
- C. Pursuant to the provisions of Regulation 52(7) and 52(7A) of Listing Regulations read with Chapter IV of SEBI Operational Circular dated July 29, 2022, as amended, for listing obligations and disclosure requirements for non-convertible securities, securitized debt instruments and/ or commercial paper, kindly note that the proceeds of non-convertible securities issued by Mindspace REIT and listed on BSE Limited have been utilised for the purpose disclosed in the Offer Document/ Placement Memorandum of the issue and there is no deviation or variation in the use of proceeds of issue of non-convertible securities as compared to the objects of the issue for the guarter ended March 31, 2024.

The above information shall also be made available on Mindspace REIT's website athttps://www.mindspacereit.com/investor-relations/stock-exchange-filings.

Please take the same on your record.

Thanking you,

Yours sincerely,
For K Raheja Corp Investment Managers Private Limited
(Formerly known as K Raheja Corp Investment Managers LLP)

(acting as Manager to Mindspace Business Parks REIT)

Bharat Sanghavi Company Secretary and Compliance Officer Membership No.: A13157

Encl: as above

Phone: +91 - 22- 2656 4000 | www.mindspacereit.com

Chartered Accountants

Lotus Corporate Park 1st Floor, Wing A-G CTS No. 185/A, Jay Coach Off Western Express Highway Goregaon (East) Mumbai-400 063 Maharashtra. India

Tel: +91 22 6245 1000 Fax: +91 22 6245 1001

INDEPENDENT AUDITOR'S REPORT ON AUDIT OF ANNUAL CONDENSED STANDALONE FINANCIAL STATEMENTS AND REVIEW OF QUARTERLY AND HALF YEARLY CONDENSED STANDALONE FINANCIAL STATEMENTS

To

The Board of Directors,

K. Raheja Corp Investment Managers Private Limited (formerly known as K. Raheja Corp Investment Managers LLP(the "Investment Manager")

(Acting in capacity as the Investment Manager of Mindspace Business Parks REIT)

Opinion and Conclusion

5

We have :

- (a) audited the Condensed Standalone Financial statements for the year ended March 31, 2024 which comprises of the following:
 - the Condensed Standalone Balance Sheet as at 31 March 2024;
 - the Condensed Standalone Statement of Profit and Loss (including Other Comprehensive Income) for the year ended 31 March 2024;
 - the Condensed Standalone Statement of Cash Flows for the year ended 31 March 2024;
 - the Condensed Standalone Statement of Changes in Unitholders' Equity for the year ended 31 March 2024;
 - the Statement of Net Assets at fair value as at 31 March 2024;
 - the Statement of Total Return at fair value for the year ended 31 March 2024;
 - the Statement of Net Distributable Cash Flow for the year ended 31 March 2024; and
 - · summary of the material accounting policies and select explanatory notes
- (b) reviewed the Condensed Standalone Financial Statements, which were subject to limited review by us, which comprise of the following for the quarter and half year ended 31 March 2024 (refer 'Other Matters' section below):
 - the Condensed Standalone Statement of Profit and Loss (including Other Comprehensive Income) for the guarter and half year ended 31 March 2024;
 - the Condensed Standalone Statement of Cash Flows for the quarter and half year ended 31 March 2024;
 - the Statement of Total Return at fair value for the half year ended 31 March 2024;
 - the Statement of Net Distributable Cash Flow for the quarter and half year ended 31 March 2024; and
 - summary of the material accounting policies and select explanatory notes.

both included in the accompanying "Condensed Standalone Financial Statements" of **Mindspace Business Parks REIT** ("the REIT"/ "the Trust"), ("the Condensed Standalone Financial Statements"), being submitted by the REIT pursuant to the requirements of Securities and Exchange Board of India (Real Estate Investment Trusts) Regulations, 2014 as amended from time to time including any guidelines and circulars issued thereunder read with SEBI Circular SEBI/HO/DDHS-PoD-2/P/CIR/2023/116 dated July 6, 2023(the "REIT regulations") and Regulation 52 of the SEBI (Listing Obligations and Disclosure Requirements) Regulations, 2015, as amended.

(a) Opinion on Condensed Standalone Financial Statements

In our opinion and to the best of our information and according to the explanations given to us, the Condensed Standalone Financial Statements for the year ended March 31, 2024:

i. is presented in accordance with the requirements the REIT regulations and Regulation 52 and Regulation 54 of the SEBI (Listing Obligations and Disclosure Requirements) Regulations, 2015, as amended ("the Listing Regulations"); and

Regd. Office: One International Center, Tower 3, 32nd floor, Senapati Bapat Marg, Elphinstone Road (West), Mumbai-400 013, Maharashtra, India.
Deloitte Haskins & Sells LLP is registered with Limited Liability having LLP identification No: AAB-8737



ii. gives a true and fair view in conformity with the Indian Accounting Standards 34 "Interim Financial Reporting" ("Ind AS 34") and other accounting principles generally accepted in India to the extent not inconsistent with the REIT Regulations, of the state of affairs of the REIT as at 31 March 2024 its profit including other comprehensive income, its cash flows, its changes in Unitholder's equity, its net assets at fair value, total returns at fair value and net distributable cash flows and other financial information of the REIT for the year then ended.

(b) Conclusion on Unaudited Condensed Standalone Financial Statements for the quarter and half year ended March 31, 2024

With respect to the Condensed Standalone Financial Statements for the quarter and half year ended March 31, 2024, based on our review conducted and procedures performed as stated in paragraph (b) of Auditor's Responsibilities section below, nothing has come to our attention that causes us to believe that the Condensed Standalone Financial Statements for the quarter and half year ended March 31, 2024, prepared in accordance with the REIT Regulations, the Ind AS 34 and other accounting principles generally accepted in India, to the extent not inconsistent with the REIT Regulations, and has not disclosed the information required to be disclosed in terms of the REIT Regulations and Listing Regulations, including the manner in which it is to be disclosed, or that it contains any material misstatement.

Basis for Opinion on the Audited Condensed Standalone Financial Statements for the year ended March 31, 2024

We conducted our audit in accordance with the Standards on Auditing ("SAs") issued by Institute of Chartered Accountants of India (the "ICAI"). Our responsibilities under those Standards are further described in paragraph (a) of Auditor's Responsibilities section below. We are independent of the REIT in accordance with the Code of Ethics issued by the ICAI together with the ethical requirements that are relevant to our audit of the Condensed Standalone Financial Statements for the year ended March 31, 2024, and we have fulfilled our other ethical responsibilities in accordance with these requirements and the ICAI's Code of Ethics. We believe that the audit evidence obtained by us is sufficient and appropriate to provide a basis for our audit opinion.

Emphasis of Matter

We draw attention to Note 2 which describes the Basis of preparation of condensed standalone financial statements and Note 13(a)(i) which describes the presentation of "Unit Capital" as "Equity" instead of compound financial instrument to comply with the REIT Regulations. Our opinion is not modified in respect of this matter.

Management's Responsibilities for the Condensed Standalone Financial Statements

The Condensed Standalone Financial Statements is the responsibility of the Investment Manager (the "Management") and has been approved by them for the issuance. This responsibility includes the preparation and presentation of the Condensed Standalone Financial Statements for the quarter and year ended March 31, 2024 that give a true and fair view of the state of affairs as at 31 March 2024, its profit including other comprehensive income and cash flows for the quarter, half year and year ended 31 March 2024, its changes in Unitholder's equity for the year ended 31 March 2024, its net assets at fair value as at 31 March 2024, its total return at fair value for the half year and year ended 31 March 2024, its net distributable cash flows for the quarter, half year and year ended 31 March 2024 and other financial information of the REIT in conformity with the REIT Regulations, Ind AS 34 and other accounting principles generally accepted in India, to the extent not inconsistent with REIT Regulations and in compliance with the REIT Regulations and Listing Regulations. This responsibility also includes maintenance of adequate accounting records for safeguarding the assets of the REIT and for preventing and detecting frauds and other irregularities; selection and application of appropriate accounting policies; making judgments and estimates that are reasonable and prudent; and the design, implementation and maintenance of adequate internal financial controls that were operating effectively for ensuring the accuracy and completeness of the accounting records, relevant to the preparation and presentation of the Condensed Standalone Financial Statements that give a true and fair view and is free from material misstatement, whether due to fraud or error.

In preparing the Condensed Standalone Financial Statements, the Investment Manager's is responsible for assessing the REIT's ability, to continue as a going concern, disclosing, as applicable, matters related to going concern and using the going concern basis of accounting unless the Management either intends to liquidate the REIT or to cease operations, or has no realistic alternative but to do so.

The Investment Manager's is also responsible for overseeing the financial reporting process of the REIT.



Auditor's Responsibilities

(a) Audit of the Condensed Standalone Financial Statements for the year ended March 31, 2024

Our objectives are to obtain reasonable assurance about whether the Condensed Standalone Financial Statements for the year ended March 31, 2024 as a whole are free from material misstatement, whether due to fraud or error, and to issue an auditor's report that includes our opinion. Reasonable assurance is a high

level of assurance, but is not a guarantee that an audit conducted in accordance with SAs will always detect a material misstatement when it exists. Misstatements can arise from fraud or error and are considered material if, individually or in the aggregate, they could reasonably be expected to influence the economic decisions of users taken on the basis of this Condensed Standalone Financial Statements.

As part of an audit in accordance with SAs, we exercise professional judgment and maintain professional skepticism throughout the audit. We also:

- Identify and assess the risks of material misstatement of the Annual Condensed Standalone Financial Statements, whether due to fraud or error, design and perform audit procedures responsive to those risks, and obtain audit evidence that is sufficient and appropriate to provide a basis for our opinion. The risk of not detecting a material misstatement resulting from fraud is higher than for one resulting from error, as fraud may involve collusion, forgery, intentional omissions, misrepresentations, or the override of internal control.
- Obtain an understanding of internal control relevant to the audit in order to design audit procedures that are appropriate in the circumstances, but not for the purpose of expressing an opinion on the effectiveness of the Company's internal control.
- Evaluate the appropriateness of accounting policies used and the reasonableness of accounting estimates made by the Investment Manager.
- Evaluate the appropriateness and reasonableness of disclosures made by the Investment Manager in terms of the requirements specified under the REIT Regulations and Listing Regulations.
- Conclude on the appropriateness of the Investment Manager use of the going concern basis of accounting
 and, based on the audit evidence obtained, whether a material uncertainty exists related to events or
 conditions that may cast significant doubt on the ability of the REIT to continue as a going concern. If we
 conclude that a material uncertainty exists, we are required to draw attention in our auditor's report to the
 related disclosures in the Condensed Standalone Financial Statements or, if such disclosures are
 inadequate, to modify our opinion. Our conclusions are based on the audit evidence obtained up to the
 date of our auditor's report. However, future events or conditions may cause the REIT to cease to continue
 as a going concern.
- Evaluate the overall presentation, structure and content of the Annual Condensed Standalone Financial Statements, including the disclosures, and whether the Annual Condensed Standalone Financial Statements represent the underlying transactions and events in a manner that achieves fair presentation.
- Obtain sufficient appropriate audit evidence regarding the Annual Condensed Standalone Financial Statements of the REIT to express an opinion on the Annual Condensed Standalone Financial Statements.

Materiality is the magnitude of misstatements in the Annual Condensed Standalone Financial Statements that, individually or in aggregate, makes it probable that the economic decisions of a reasonably knowledgeable user of the Annual Condensed Standalone Financial Statements may be influenced. We consider quantitative materiality and qualitative factors in (i) planning the scope of our audit work and in evaluating the results of our work; and (ii) to evaluate the effect of any identified misstatements in the Annual Condensed Standalone Financial Statements.

We communicate with those charged with governance regarding, among other matters, the planned scope and timing of the audit and significant audit findings including any significant deficiencies in internal control that we identify during our audit.

We also provide those charged with governance with a statement that we have complied with relevant ethical requirements regarding independence, and to communicate with them all relationships and other matters that may reasonably be thought to bear on our independence, and where applicable, related safeguards.





(b) Review of the Condensed Standalone Financial Statements for the quarter and half year ended March 31, 2024

We conducted our review of the Condensed Standalone Financial Statements for the quarter and half year ended March 31, 2024 in accordance with the Standard on Review Engagements ("SRE") 2410 'Review of Interim Financial Information Performed by the Independent Auditor of the Entity', issued by the ICAI. A review of interim financial information consists of making inquiries, primarily of the Investment Manager's personnel responsible for financial and accounting matters, and applying analytical and other review procedures. A review is substantially less in scope than an audit conducted in accordance with SAs Act and consequently does not enable us to obtain assurance that we would become aware of all significant matters that might be identified in an audit. Accordingly, we do not express an audit opinion.

Other Matter

- As stated in Note 34(a) of the Condensed Standalone Financial Statements, the financial information for the quarter and half year ended 31 March 2024 are the balancing figures between the audited figures in respect of the full financial year and the published year to date figures up to the third quarter and second quarter of the current financial year which were subject to limited review by us. Our report on the Condensed Standalone Financial Statements is not modified in respect of this matter.
- As stated in Note 34(b) of the Condensed Standalone Financial Statements, the financial information for the Quarter and Half Year ended March 31, 2023 are the balancing figures between the annual audited figures in respect of the full financial year and the published year to date figures up to the third quarter and first half of the previous financial year which were subject to limited review by us. Our report on the Statement is not modified in respect of this matter.

For DELOITTE HASKINS & SELLS LLP Chartered Accountants (Firm's Registration No. 117366W/W-100018)

> Nilesh Shah Partner (Membership No. 49660)

UDIN: 24049660BKFRQW2408

Place: Mumbai Date: April 30, 2024



RN:IN/REIT/19-20/003

Condensed Standalone Balance Sheet

(all amounts are in Rs. million unless otherwise stated)

Particulars	Note	As at 31 March 2024 (Audited)	As at 31 March 2023 (Audited)
ASSETS			
Non-current assets			
Financial assets			
- Investments	4	1,54,103	1,53,103
- Loans	5	32,937	29,879
- Other financial assets	6	3	564
Other non-current assets	7	9	2
Total non-current assets		1,87,052	1,83,548
Current assets			
Financial assets			
- Investment			
- Loans	8	10,881	1,980
- Cash and cash equivalents	9	3,038	2,984
- Others financial assets	10	930	4
Other current assets	11	10	8
Total current assets		14,859	4,976
Total assets		2,01,911	1,88,524
EQUITY AND LIABILITIES			
EQUITY			
Corpus	12	0	0
Unit capital	13	1,62,839	1,62,839
Other equity	14	3,429	3,202
Total equity		1,66,268	1,66,041
LIABILITIES			
Non-current liabilities			
Financial liabilities			
- Borrowings	15	23,805	19,892
- Other financial liabilities	16	25	540
Total non-current liabilities		23,830	20,432
Current liabilities			
Financial liabilities			
- Borrowings	17	10,931	1,996
Trade payables	18		
 total outstanding dues of micro and small enterprises: and 		2	1
 total outstanding dues of creditors other than micro and small enterprise 		13	16
- Other financial liabilities	19	860	29
Other current liabilities	20	7	7
Current tax liabilities (net)	21	0	2
Total current liabilities		11,813	2,051
Total liabilities		35,643	22,483
Total equity and liabilities		2,01,911	1,88,524
Material accounting policies	3		
See the accompanying notes to the Condensed standalone financial	4-37		
see the accompanying notes to the condensed standarone financial	4-37		

As per our report of even date attached.

For Deloitte Haskins & Sells LLP

Chartered Accountants

Firm's registration number: 117366W/W-100018

Nilesh Shah Partner

statements

Membership number: 49660

Place: Mumbai Date: 30 April 2024 For and on behalf of the Board of Directors of

K Raheja Corp Investment Managers Private Limited

freeti N church (Formerly known as K Raheja Corp Investment Managers LLP)

(acting as the Manager to Mindspace Business Parks REIT)

Neel C. Raheja

Director DIN: 00029010 Place: Mumbai

Date: 30 April 2024

Ramesh Nair

Chief Executive Officer

Preeti N. Chheda Chief Financial Officer

Place: Mumbai Date: 30 April 2024 Place: Mumbai Date: 30 April 2024



(All amounts are in Rs. million unless otherwise stated) Condensed Standalone Statement of Profit and Loss

11,509 8 7 1 67 25 25 27 12,648 For the year ended 31 March 2023 (Audited) 3,443 23 2 52 39 176 13,842 11,620 89 11,612 19.58 19.58 2,222 For the year ended 31 March 2024 (Audited) For the half year ended 31 March 2023 (Unaudited) 6,510 1,191 5,380 19 6,590 5,868 5,860 3,860 For the half year 30 September 2023 1,594 5,266 12 18 20 **82 83** 5,799 6,790 5,803 6,872 987 5,799 (Unaudited) For the quarter ended For the half year ended 31 March 2023 31 March 2024 1,849 5,286 11 7,146 7,052 5,813 9.80 1,235 5,817 5,813 (Unaudited) 607,2 3,286 2,951 2,947 2,947 4.97 For the quarter ended 31 December 2023 (Unaudited)* 935 3,543 617 2,926 2,924 2,924 4.93 914 17 0 26 26 10 10 3,509 2,889 2,889 4.87 3,567 618 2,891 For the quarter ended 31 March 2024 (Unaudited)* 3 4-37 24 25 56 Total comprehensive income for the period/year Items of other comprehensive income Earnings before finance costs and tax Legal and professional fees Material accounting policies Profit for the period/year Diluted - (not annualised) Basic - (not annualised) Valuation expenses Audit fees** Insurance expenses Management fees Total Tax Expenses Other expenses Income and gains Interest **Earnings per unit** Profit before tax Trustee fees Other income Total expenses Finance cost Current tax Total income Tax expense Particulars Dividend Expenses

**Aultifees includes payments made to auditor's towards certification fees amounting to Rs. 0 million for the quarter ended 31 March 2024, Rs. Nil for the quarter ended 31 December 2023, Rs. Nil for the quarter ended 31 March 2024, Rs. 3 million for the See the accompanying notes to the Condensed standalone financial statements

half year ended 30 September 2023, Rs. 1 million for the half year ended 31 March 2023, Rs. 3 million for the year ended 31 March 2023,

*refer note 34

As per our report of even date attached

For Deloitte Haskins & Sells LLP

Chartered Accountants

Firm's registration number: 117366W/W-100018

K Raheja Corp Investment Managers Private Limited For and on behalf of the Board of Directors of

Formerly known as K Raheja Corp Investment Managers LLP) (action as the Manages to Mindspace Busines) Farks REIT)

pentin chur

Chief Executive Officer Director DIN: 00039010 Neel C. Raheja

Preeti N. Chheda Chief Financial Officer

Place: Mumbai Date: 30 April 2024

Place: Mumbai Date: 30 April 2024

Place: Mumis Date: 30 April

Membership number: 49660

Nilesh Shah

Place: Mumbaí Date: 30 April 2024

Mindspace Business Park REIT BNAIN/REIT/19-20/003 Condensed Standalone Statement of Cash Flows (all amounts are in Rs. million unless otherwise stat

Particulars	For the quarter ended	For the quarter ended	For the quarter ended	For the half year ended	For the half year ended	For the half year ended	For the year ended	For the year ended
	31 March 2024	31 December 2023	31 March 2023	31 March 2024		31 March 2023	31 March 2024	31 March 2023
	(Unaudited)*	(Unaudited)"	(Unaudited)*	(Unaudited)	(Unaudited)	(Unaudited)	(Audited)	(Audited)
A Cash flows from operating activities	,							
Profit before tax	2,891	2,927	2,951	5,818	5,803	2,868	11,621	11,509
Adjustments:	35	я						
Interest income	(915)	(386)		(1,850)	(1,594)	(1,191)	(3,444)	(2,123)
Dividend Income	(2,646)	(2,640)	(2,7)	(986'5)	(5,266)	(2,380)	(10,552)	(10,662)
Guarantee commission lees	(E)	(2)	(3)	(5)	(2)	(2)	(2)	(16)
Gain on redemption of mutual fund units	(4)	(2)	(9)	(9)	(10)	(12)	(16)	(21)
Finance costs	618	617		1,235	987	641	2,222	1,139
Operating cash flox/s before working capital changes	(65)	(32)	(68)	(94)	(83)	(81)	(176)	(174)
Changes in working capital								
Decrease in trade receivables	0		5	0	×	*	0	•
(Increase) / Decrease in financial and other assets	46	2	(1)	48	(56)	m	22	(15)
Increase / (Decrease) in financial and other liabilities	(0)	(2)		(2)	19	(1)	17	0
Increase / (Decrease) in Trade payables	. 9	ਜ਼ ਜ਼		4	(6)	9	(2)	7
Cash (used in) / generated from operations	(2)	(96)	(38)	(44)	(96)	(71)	(139)	(182)
Income tax paid (net)	2.5	(3)		(5)	(5)	(21)	(01)	(17)
Net cash (used in) / generated from operating activities (A)	(6)	(6E)	(46)	(49)	(101)	(83)	(149)	(199)
							•	
B Cash flows from investing activities		;		;	;	;		:
Loans repaid by SPV	8,700	9,270		17,970	15,940	19,165	33,910	45,025
Loans given to SPVs	(11,184)	(8,746)	(17,818)	(19,930)	(25,939)	(24,775)	(45,869)	(50,615)
Maturity proceeds of fixed deposits	2.5	14	i i	9	2	3	9	908
Investment in Equity Shares of SPVs	(1,000)		4	(1,000)	æ	9	(1,000)	
Investment in fixed deposit	*	*		*	98		*	(800)
Investment in Mutual Fund	(1,864)	(910)		(2,774)	(5,419)	(9,173)	(8,192)	(13,309)
Proceeds from redemption of mutual fund	1,867	912		2,780	5,429	9,185	8,208	13,330
Dividend Received	2,646	2,640	2	5,286	2,266	5,380	10,552	10,662
Interest received	794	840		1,633	1,414	1,036	3,048	2,388
Net cash generated / (used in) from investing activities (B)	(41)	4,006	(1,321)	3,965	(3)308)	818	657	7,487
C Cash flows from financing activities								
Proceeds from issue of Commercial Paper		1,446		1,446	•	983	1,446	983
Redemption of Commercial Paper	•		(883)			(983)		(£86)
Proceeds from issue of debentures	3,400		5,500	3,400	10,000	5,500	13,400	10,500
Redemption of debentures		(2,000)		(2,000)			(2,000)	(2,000)
Distribution to unit holders	(2,847)	(2,841)	(2,846)	(2,688)	(669'5)	(2,663)	(11,387)	(11,208)
Recovery Expense Fund Deposits	1	•			(1)	(o)	(1)	(1)
Interest paid	(203)	(089))	(1,033)	(818)	(482)	(1,851)	(1,351)
Debentures issue expenses	(9)	(2)		(14)	(48)	(30)	(61)	(28)
Net cash generated / {used in} from financing activities (C)	44	(3,932)	1,383	(3,888)	3,435	(423)	(454)	(7,118)
Net (decrease) / increase in cash and cash equivalents	(9)	35	16	28	25	23	54	170
Cash and cash equivalents at the beginning of the period/year	3,044	3,009	2	3,010	2,984	2,927	2,984	2,814
Cash and cash equivalents at the end of the period/year	3,038	3,044	2,984	3,038	3,009	2,984	3,038	2,984
Cash and cash equivalents comprise: Balance with banks								
- in current accounts	3,038	3,044		3,038	3,009	2,984	3,038	2,984
Cash and cash equivalents at the end of the period/year (refer note 9)	3,038	3,044	2,984	3,038	3,009	2,984	3,038	2,984

K Raheja Gorp Investment Managers Private Limited
(Formerly known as K Rahaja Corp Investment Managers LLP)
porting at the Managers Trinning pace Business Parks REIT) For and on behalf of the Board of Directors of

Firm's registration number: 117366W/W-100018

Chartered Accountants

MAS AL

See the accompanying notes to the Condensed standalone financial

Material accounting policies

As per our report of even date attached, For Deloitte Haskins & Sells LLP

statements

Ramesh Nair Chief Executive Officer Neet C gaheja Director DIN: 00029010

Place: Mumbai Date: 30 April 2024

Place: Mumbai Date : 30 April 2024

Preeti N. Chheda Chief Financial Officer

Place: Mumbaí Date : 30 April 2024

Place: Mumbai Date: 30 April 2024

Membership number: 49660

Nilesh Shah

Partner

RN:IN/REIT/19-20/003

Condensed Standalone Statement of changes in Unitholder's Equity (all amounts are in Rs. Millions unless otherwise stated)

A.	Corpus

Particulars	Amount
Balance as on 1 April 2022	0
Add: Changes during the year	<u> </u>
Balance as on 31 March 2023	0
Balance as on 1 April 2023	0
Add : Changes during the year	
Closing balance as at 31 March 2024	0

B. Unit Capital

One capital	
Particulars	Amount
Balance as on 1 April 2022	1,62,839
Add : Changes during the year	
Balance as on 31 March 2023	1,62,839
Balance as on 1 April 2023	1,62,839
Add : Changes during the year	<u> </u>
Closing balance as at 31 March 2024	1,62,839

C. Other equity

Particulars	Retained Earnings
Balance as on 1 April 2022	2,919
Profit for the year ended 31 March 2023	11,491
Less: Distribution to Unit holders for the quarter ended 31 March 2022*	(2,734)
Less: Distribution to Unit holders for the quarter ended 30 June 2022*	(2,811)
Less: Distribution to Unit holders for the quarter ended 30 September 2022*	(2,817)
Less: Distribution to Unit holders for the quarter ended 31 December 2022*	(2,846)
Balance at 31 March 2023	3,202
Balance as on 1 April 2023	3,202
Profit for the year ended 31 March 2024	11,612
Less: Distribution to Unit holders for the quarter ended 31 March 2023*	(2,852)
Less: Distribution to Unit holders for the quarter ended 30 June 2023*	(2,846)
Less: Distribution to Unitholders for the quarter ended 30 September 2023*	(2,841)
Less: Distribution to Unitholders for the quarter ended 31 December 2023*	(2,846)
Balance at 31 March 2024	3,429

^{*}The distributions made by Mindspace REIT to its Unit holders are based on the Net Distributable Cash flows (NDCF) of Mindspace REIT under the REIT Regulations.

See the accompanying notes to the Condensed

standalone financial statements

4-37

As per our report of even date attached,

For Deloitte Haskins & Sells LLP

Chartered Accountants

Firm's registration number: 117366W/W-100018

For and on behalf of the Board of Directors of

K Raheja Corp Investment Managers Private Limited

(Formerly known as K Raheja Corp Investment Managers LLP)

(acting as the Manager to Mindspace Business Parks REIT)

Nilesh Shah

Partner

Membership number: 49660

DIN: 00029010

Director

eel C. Baheja

Chief Executive Officer

Preeti N. Chheda Chief Financial Officer

fruit victure

Place: Mumbai Date: 30 April 2024 Place: Mumbai Date: 30 April 2024 Place: Mumbai Date: 30 April 2024 Place: Mumbai Date: 30 April 2024

A

RN:IN/REIT/19-20/003

Statement of Net Assets at fair value

(all amounts in Rs. million unless otherwise stated)

Disclosure pursuant to SEBI circular No. CIR/IMD/DF/146/2016

Statement of Net Assets at fair value

S.No	Particulars	Unit of	As at 31 March 2024	(Audited)	As at 31 March	2023 (Audited)
		measurement	Book Value	Fair Value	Book Value	Fair Value
A	Assets	Rs in million	201,911	256,820	188,524	238,629
В	Liabilities	Rs in million	35,643	35,643	22,483	22,483
С	Net Assets (A-B)	Rs in million	166,268	221,177	166,041	216,146
D	No. of units	Numbers	593,018,182	593,018,182	593,018,182	593,018,182
E	NAV (C/D)	Rs	280	373	280	364

Notes

1) Measurement of fair values:

The fair values of Investments in SPV are computed basis the fair value of Investment property, Property, plant and equipment, Investment property under construction and Capital work-inprogress which are solely based on an independent valuation performed by an external property valuer ("independent valuer"), having appropriately recognised professional qualification and recent experience in the location and category of the properties being valued.

Other assets include cash and cash equivalents and other working capital balances which are not factored in the discounted cashflow method used in determining the fair value of investment property, investment property under development, property, plant and equipment, capital work-in-progress and intangibles.

Valuation Technique

The fair value measurement for all of the Investment property, Property, plant and equipment, Investment property under construction and Capital work-in-progress (excluding Pocharam) has been categorized as a Level 3 fair value based on the inputs to the valuation technique used. The valuer has followed a Discounted Cash Flow method, except for valuation of land for future development where the valuer has adopted Market Approach or Government Benchmark Price / Guideline Value as may be applicable. The Discounted Cash Flow valuation model considers the present value of net cash flows to be generated from the respective properties, taking into account the expected rental growth rate, vacancy period, occupancy rate, and lease incentive costs. The expected net cash flows are discounted using the risk adjusted discount rates. Among other factors, the discount rate estimation considers the quality of a building and its location (prime vs secondary), tenant credit quality, lease terms and investor return expectations from such properties.

The existing buildings in Pocharam are unoccupied. Considering the absence of leasing demand in the near term, and therefore no expected income stream and also since the asset is held for sale, the Valuer has opted for the Cost Approach. Under this method, the land component is assessed using the Comparable Sales/Quoted Instances Method under the Market Approach while building and plant & machinery components have been valued using the Depreciated Replacement Cost Method.

Break up of Net asset value as at 31 March 2024

Particulars	As at 31 March 2024 (Audited)	As at 31 March 2023 (Audited)
Fair Value of Investments in SPVs	209,012	203,208
Add: Other assets*	47,808	35,421
Less: Liabilities	(35,643)	(22,483)
Net Assets	221,177	216,146

^{*}Other assets includes cash and cash equivalents, loans to spvs and other working capital balances which are not factored in the discounted cashflow method used in determining the fair

value of investment property, investment property under development, property, plant and equipment, capital work-in-progress and intangibles.

The Trust holds investment in SPVs which in turn hold the properties. Hence, the breakup of property wise fair values has been disclosed in the Condensed Consolidated financial 3) statements.

Statement of Total Returns at fair value

S.No	Particulars	For the half year ended	For the half year ended	For the half year ended	For the year	For the year
•					ended	ended
		31 March 2024	30 September 2023	31 March 2023	31 March 2024	31 March 2023
		(Unaudited*)	(Unaudited)	(Unaudited*)	(Audited)	(Audited)
А	Total comprehensive income	5,813	5,799	5,860	11,612	11,491
	Add: Changes in fair value not recognised in the other comprehensive income and other adjustments					
		6,207	(1,401)	2,907	4,806	6,346
C=(A+B)	Total Return	12,020	4,398	8,767	16,418	17,837

Note: Total Return for the purpose of Standalone financial statements has been considered based on the total return of Mindspace REIT on a consolidated basis adjusted for consolidation adjustments

*refer note 34

As per our report of even date attached.

For Deloitte Haskins & Sells LLP

Chartered Accountants

Firm's registration number: 117366W/W-100018

For and on behalf of the Board of Directors of

K Raheja Corp Investment Managers Private Limited

(Formerly known as K Raheja Corp Investment Managers LLP)

Nilesh Shah

Partner

Membership number: 49660

Place: Mumbai Date: 30 April 2024

(acting as the Manager to Mindspace Business Parks REIT) funtion chlun

Chief Executive Officer

Preeti N. Chheda Chief Financial Officer

DUN: 00029010 Place: Mumbai Date: 30 April 2024

Raheja

Place: Mumbai Date: 30 April 2024

Place: Mumbai Date: 30 April 2024

RN:IN/REIT/19-20/003

Net Distributable Cash Flows (NDCF) pursuant to guidance under Chapter 3, Paragraph 3,20 to SEBI master circular no. SEBI/HO/DDHS-PoD-2/P/CIR/2023/116
(all amounts in Rs. million unless otherwise stated)

S.no	S.no Description	For the quarter ended	For the quarter ended For the quarter ended	For the quarter ended	For the half year	For the half year ended For the half year ended	For the half year ended	For the year ended	For the year ended
		31 March 2024 (Unaudited)	31 December 2023 (Unaudited)	31 March 2023 (Unaudited)	ended 31 March 2024 {Unaudited}	30 September 2023 (Unaudited)	31 March 2023 (Unaudited)	31 March 2024 (Audited)	31 March 2023 (Audited)
п	Cash flows received from Asset SPVs including but not limited to: interest dividends (net of applicable taxes)	794 2,646		532 2,709	1,634 5,286	1,414	1,036	3,048 10,552	2,388
7	Add: Proceeds from sale of investments, assets, sale of shares of Asset SPVs, liquidation of	6,564	5,906	15,610	12,470	18,809	19,353	31,279	43,449
	any other asset or investment (incl. cash equivalents) or any form of fund raise at Mindspace								
	REIT level adjusted for the following:						88	9	(26)
	 transaction costs investments as permitted under the REIT regulations 	(1,000)	e 5	98 t 8	(1,000)	€.O.€.O	NG.		
	· lending to Asset SPVs	(5,564)	(3,926)	(14,627)	(9,490)	(18,809)	(18,370)	(28,299)	(37,440)
_	as may be deemed necessary by the Manager	**	Ž.	*:	•				
n		٠		10%	34	33	*	97	X
	Regulations, if such proceeds are not intended to be invested subsequently				,		13	16	31
4 0	Add: Any other income received by Mindspace REIT not captured herein Less: Any other expenses paid by Mindspace REIT not captured herein	4 (6)	(12)	(11)	(18)	(52)			
7	Less: Net debt repayment / (drawdown), redemption of preference shares / debentures / any other such instrument / premiums / any other obligations / liabilities, etc., as maybe deemed necessary by the Manager		(2,000)	(586)	(2,000)	,4	(586)	(2,000)	(5,983)
00	Add/Less: Other adjustments, including but not limited to net changes in security deposits,	(94)	(45)	(112)	(139)	(123)	(200)	(292)	(324)
0	working capital, etc., as may be deemed necessary by the Manager laws: interest tasid on external debt borrowing at Mindspace REIT level	(605)	(0ES)	(257)	(1,033)	(818)	(482)	(1,851)	(1,351)
19			(2)	(7)	(5)	(5)	(12)	(01)	
	Net Distributable Cash Flows (NDCF)	2,839	9 2,872	2,860	5,711	5,718	5,715	11,430	11,355

The Board of Directors of the Manager to the Trust, in their meeting held on 30 April 2024, has declared distribution to unitholders of Rs 4,77 per unit which aggregates to Rs, 2,829 million for the quarter ended 31 March 2024, has declared distribution for the year ended 31 March 2024 aggregates to Rs. 19.16 per unit.

Along with the distribution of Rs, 14,39 per unit for the period ended 31 December 2023, the cumulative distribution for the year ended 31 March 2024 aggregates to Rs. 19.16 per unit.

2 Repayment of REIT funding which is further lent to SPVs has been captured under "Liquidation of assets"

3 Lending to and repayment from SPVs within the same period has been adjusted under "Other Adjustments" and includes loan given by REIT to SPV out of surplus funds or repayment of such loans.

4 NDCF is calculated on quarterly basis, amounts presented for half year and year ended is mathematical summation of quarterly numbers.

As per our report of even date attached.

For Deloitte Haskins & Sells LLP Chartered Accountants Firm's registration number: 117366W/W-100018

Nilesh Shah

Membership number: 49660

Date: 30 April 2024 Place: Mumbai

K Raheja Corp investment Managers Private Limited Gorfmerty known as K Raheja Corp Investment Managers LLP) Jacting as the Mynager to Mindspace Business Parks REIT) For and on behalf of the Board of Directors of

Ramesh Nair Preeti N. Chheda Chief Executive Officer Chief Financial Officer

Place: Mumbai Date : 30 April 2024

Place: Mumbai Date: 30 April 2024

Place: Numbai Date: 30 April 2024

RN:IN/REIT/19-20/003

Notes to the Condensed Standalone Financial Statements (all amounts in Rs. million unless otherwise stated)

1 Mindspace REIT Information

Mindspace Business Parks REIT ('Mindspace REIT' or 'Trust') was set up on 18 November 2019 at Mumbai, Maharashtra, India as a contributory, determinate and irrevocable trust under the provisions of the Indian Trusts Act, 1882, pursuant to a trust deed dated 18 November 2019. Mindspace REIT was registered with Securities and Exchange Board of India ('SEBI') on 10 December 2019, at Mumbai as a Real Estate Investment Trust ('REIT') pursuant to the SEBI (Real Estate Investment Trusts) Regulations, 2014 as amended from time to time including guidelines and circulars issued thereunder ('REIT Regulations') having registration number IN/REIT/19-20/0003. The Trust's principal place of business address is at Raheja Tower, Level 8, Block 'G', C-30, Bandra Kurla Complex, Mumbai - 400 051.

Anbee Constructions LLP (ACL) and Cape Trading LLP ('CTL') are the sponsors of Mindspace REIT. The Trustee to Mindspace REIT is Axis Trustee Services Limited (the 'Trustee') and the Manager for Mindspace REIT is K Raheja Corp Investment Managers Private Limited (the 'Manager').

The objectives and principal activity of Mindspace REIT is to carry on the activity of a real estate investment trust, as permissible under the REIT Regulations, to raise funds through the REIT, to make investments in accordance with the REIT Regulations and the investment strategy and to carry on the activities as may be required for operating the REIT, including incidental and ancillary matters thereto.

The units of the Trust were listed on the BSE Limited (BSE) and National Stock Exchange of India Limited (NSE) on 7 August 2020. The brief activities and shareholding pattern of the Special Purpose Vehicles ('SPVs') are provided below:

Name of the SPV	Activities	Equity Shareholding (in percentage) as at 31 March 2024	Equity Shareholding (in percentage) as at 31 March 2023
Mindspace Business Parks Private Limited (MBPPL)	The SPV is engaged in real estate development projects such as Special Economic Zone (SEZ), Information Technology Parks and other commercial assets. The SPV has its projects in Airoli (Navi Mumbai), Pune and Pocharam (Hyderabad). The SPV is a deemed distribution licensee pursuant to which it can distribute power to the SEZ tenants within the Park. It commenced distribution of electricity in its project at Airoli, Navi Mumbai from 9 April 2015.		Mindspace REIT : 100%
Gigaplex Estate Private Limited (Gigaplex)	The SPV is engaged in real estate development projects such as Special Economic Zone (SEZ), Information Technology Parks and other commercial assets. The SPV has its projects in Airoli (Navi Mumbai). The SPV is a deemed distribution licensee pursuant to which it can distribute power to the SEZ tenants within the Park. It commenced distribution of electricity in its project at Airoli, Navi Mumbai from 19 April 2016.		Mindspace REIT : 100%







RN:IN/REIT/19-20/003

Notes to the Condensed Standalone Financial Statements (all amounts in Rs. million unless otherwise stated)

Name of the SPV	Activities	Equity Shareholding (in percentage) as at 31 March 2024	Equity Shareholding (in percentage) as at 31 March 2023
Sundew Properties Limited (Sundew)	The SPV is engaged in development and leasing/licensing of Information Technology (IT) park, SEZ to different customers in Hyderabad.	Mindspace REIT: 89% Telangana State Industrial Infrastructure Corporation Limited (11%)	Mindspace REIT: 89% Telangana State Industrial Infrastructure Corporation Limited (11%)
Intime Properties Limited (Intime)	The SPV is engaged in development and leasing/licensing of IT park to different customers in Hyderabad.		Mindspace REIT : 89% Telangana State Industrial Infrastructure Corporation Limited (11%)
K. Raheja IT Park (Hyderabad) Limited (KRIT)	The SPV is engaged in development and leasing/licensing of IT park to different customers in Hyderabad.	Mindspace REIT : 89% Telangana State Industrial Infrastructure Corporation Limited (11%)	Mindspace REIT: 89% Telangana State Industrial Infrastructure Corporation Limited (11%)
KRC Infrastructure And Projects Private Limited (KRC Infra)	The SPV is engaged in real estate development projects such as Special Economic Zone (SEZ) and Information Technology Parks. The SPV has its project in Kharadi Pune. The SPV is a deemed distribution licensee pursuant to which it can distribute power to the SEZ tenants within the Park. It commenced distribution of electricity in its project at Kharadi, Pune from 1 June 2019. The SPV is also engaged in Facility Management services.		Mindspace REIT : 100%
Horizonview Properties Private Limited (Horizonview)	The SPV is engaged in development and leasing/licensing of IT park to different customers in Chennai.		Mindspace REIT : 100%
Avacado Properties and Trading Private Limited (Avacado)	The SPV has developed an Industrial park for the purpose of letting out to different customers in Paradigm building at Malad-Mumbai and is being maintained and operated by the SPV. The SPV also has a commercial project in Bandra Kurla Complex, Mumbai.		Mindspace REIT : 100%







RN:IN/REIT/19-20/003

Notes to the Condensed Standalone Financial Statements (all amounts in Rs. million unless otherwise stated)

2 Basis of Preparation

The Condensed Standalone Financial Statements of Mindspace Business Parks REIT comprises the Condensed Standalone Balance Sheet as at 31 March 2024, the Condensed Standalone Statement of Profit and Loss, including other comprehensive income, the Condensed Standalone Statement of Cash Flow for the quarter, half year and year ended 31 March, 2024, the Condensed Standalone Statement of Changes in Unitholders Equity for the year ended 31 March, 2024, the Statement of Net Distributable Cashflows of Mindspace Business Parks REIT for the quarter, half year and year ended 31 March 2024, the Statement of Net Assets at Fair Value as at 31 March 2024, the Statement of Total Returns at Fair Value for the half year and year ended 31 March 2024 and a summary of the material accounting policies and select explanatory information and other additional financial disclosures.

The condensed standalone interim financial statements have been prepared in accordance with the requirements of Securities and Exchange Board of India (Real Estate Investment Trusts) Regulations, 2014 as amended from time to time including guidelines and circulars issued thereunder read with SEBI Circular No. SEBI/HO/DDHS-PoD-2/P/CIR/2023/116 dated 6 July 2023 ("the REIT regulations"); Regulation 52 and Regulation 54 of the SEBI (Listing Obligations and Disclosure Requirements) Regulations 2015, as amended from time to time ("Listing Regulations"); Indian Accounting Standard (Ind AS) 34 "Interim Financial Reporting", as prescribed in Rule 2(1)(a) of the Companies (Indian Accounting Standards) Rules, 2015 (as amended) and other accounting principles generally accepted in India, to the extent not inconsistent with the REIT regulations. (refer note 13 on presentation of "Unit Capital" as "Equity" instead of compound instruments under Ind AS 32 – Financial Instruments: Presentation).

Accordingly, these condensed standalone financial statements do not include all the information required for a complete set of financial statements. These condensed standalone financial statements should be read in conjunction with the standalone financial statements of the Trust for the year ended 31 March 2024.

Accounting policies have been consistently applied except where a newly issued accounting standard is initially adopted or a revision to an existing accounting standard requires a change in the accounting policy hitherto in use.

These Condensed Standalone Financial Statements were authorised for issue in accordance with the resolution passed by the Board of Directors of the Manager on April 30, 2024.

Statement of compliance to Ind-AS

These Condensed Standalone financial statements for the quarter and year ended 31 March 2024 have been prepared in accordance with Indian Accounting Standard (Ind AS) 34 "Interim Financial Reporting", as prescribed in Rule 2(1)(a) of the Companies (Indian Accounting Standards) Rules, 2015 (as amended) to the extent not inconsistent with the REIT regulations as more fully described above and Note 14 to the condensed standalone financial statements.

3 Material accounting policies

a) Functional and Presentation Currency

The Condensed Standalone Financial Statements are presented in Indian Rupees, which is also Mindspace REIT functional currency in which Mindspace REIT operates. All financial information presented in Indian Rupees has been rounded off to the nearest million except otherwise stated.

b) Basis of measurement

These Condensed Standalone Financial Statements are prepared on the historical cost basis, except for certain financial assets and liabilities (refer accounting policy regarding financial instrument) measured at fair values.

c) Use of judgments and estimates

The preparation of the Condensed Standalone Financial Statements in conformity with generally accepted accounting principles in India (Ind AS) requires management to make estimates and assumptions that affect the reported amounts of assets, liabilities, income and expenses. Actual results could differ from those estimates.

Estimates and underlying assumptions are reviewed on a periodic basis. Revisions to accounting estimates are recognised in the period in which the estimates are revised and in any future periods affected.

Information about critical judgements in applying accounting policies that have the most material effect on the amounts recognised in the Condensed Standalone Financial Statements is included in the following notes:

- (i) Presentation of "Unit Capital" as "Equity" in accordance with the SEBI REIT Regulations instead of compound instrument (Note no 13)
- (ii) Empairment and Fair valuation of Investments in SPVs and impairment of loans to SPVs.
- (iii) recognition and measurement of provisions for contingencies and disclosure of contingent liabilities (Note 30 (a))







RN:IN/REIT/19-20/003

Notes to the Condensed Standalone Financial Statements (all amounts in Rs. million unless otherwise stated)

d) Current versus non-current classification

Mindspace REIT presents assets and liabilities in the Balance Sheet based on current/ non-current classification:

An asset is treated as current when it is:

- Expected to be realised or intended to be sold or consumed in normal operating cycle;
- Held primarily for the purpose of trading;
- Expected to be realised within twelve months after the reporting date; or
- Cash or cash equivalent unless it is restricted from being exchanged or used to settle a liability for at least twelve months after the reporting

All other assets are classified as non-current.

A liability is current when:

- It is expected to be settled in normal operating cycle;
- It is held primarily for the purpose of trading;
- It is due to be settled within twelve months after the reporting date; or
- There is no unconditional right to defer the settlement of the liability for at least twelve months after the reporting period. Mindspace REIT classifies all other liabilities as non-current.

Deferred tax assets and liabilities are classified as non-current assets and liabilities.

The operating cycle is the time between the acquisition of assets for processing and their realisation in cash and cash equivalents. Mindspace REIT has identified twelve months as its operating cycle.

e) Measurement of fair values

Fair value is the price that would be received to sell an asset or paid to transfer a liability in an orderly transaction between market participants at the measurement date, regardless of whether that price is directly observable or estimated using another valuation technique. In estimating the fair value of an asset or a liability, the Company takes into account the characteristics of the asset or liability and how market participants would take those characteristics into account when pricing the asset or liability at the measurement date.

Mindspace REIT accounting policies and disclosures require the measurement of fair values, for both financial and non-financial assets and liabilities. Mindspace REIT has an established control framework with respect to the measurement of fair values.

Mindspace REIT regularly reviews significant unobservable inputs and valuation adjustments. If third party information is used to measure fair values then the finance team assesses the evidence obtained from the third parties to support the conclusion that such valuations meet the requirements of Ind AS, including the level in the fair value hierarchy in which such valuations should be classified.

When measuring the fair value of an asset or a liability, Mindspace REIT uses observable market data as far as possible. Fair values are categorised into different levels in a fair value hierarchy based on the inputs used in the valuation techniques as follows:

- Level 1: quoted prices (unadjusted) in active markets for identical assets or liabilities that entity can access on measurement date.
- Level 2: inputs other than quoted prices included in Level 1 that are observable for the asset or liability, either directly (i.e. as prices) or indirectly (i.e. derived from prices).
- Level 3: inputs for the asset or liability that are not based on observable market data (unobservable inputs).

If the inputs used to measure the fair value of an asset or a liability fall into different levels of the fair value hierarchy, then the fair value measurement is categorised in its entirety in the same level of the fair value hierarchy as the lowest level input that is significant to the entire measurement.







RN:IN/REIT/19-20/003

Notes to the Condensed Standalone Financial Statements (all amounts in Rs. million unless otherwise stated)

3.1 Impairment of assets

Mindspace REIT assesses at each reporting date, whether there is any indication that an asset may be impaired. If any such indication exists, the trust estimates the recoverable amount of the asset. The recoverable amount of the assets (or where applicable that of the cash generating unit to which the asset belongs) is estimated as the higher of its net selling price and its value in use. Value in use is the present value of estimated future cash flows (discounted using a pre-tax discount rate that reflects current market assessments of the time value of money and the risks specific to the asset) expected to arise from the continuing use of the assets and from its disposal at the end of its useful life. In determining fair value less costs of disposal, recent market transactions are taken into account. For the purpose of impairment testing, assets that cannot be tested individually are grouped together into the smallest group of assets that generates cash inflows from continuing use that are largely independent of the cash inflows of other assets or CGU. An impairment loss is recognised whenever the carrying amount of an asset or the cash-generating unit to which it belongs, exceeds its recoverable amount. Impairment loss is recognised in the Condensed Standalone Statement of Profit and Loss.

When an impairment loss subsequently reverses, the carrying amount of the asset (or a cash-generating unit) is increased to the revised estimate of its recoverable amount, but so that the increased carrying amount does not exceed the carrying amount that would have been determined had no impairment loss been recognised for the asset (or cash-generating unit) in prior years. A reversal of an impairment loss is recognised immediately in the Condensed Standalone Statement of Profit and Loss.

3.2 Asset Acquisition

If the acquisition of an asset or a group of assets does not constitute a business, Mindspace REIT identifies and recognises the individual identifiable assets acquired (including those assets that meet the definition of, and recognition criteria for, intangible assets in Ind AS 38, Intangible Assets) and liabilities assumed. The cost of the group is allocated to the individual identifiable assets and liabilities on the basis of their relative fair values at the date of purchase and no goodwill is recognised.

3.3 Foreign currency transactions

Transactions denominated in foreign currency are recorded at the exchange rate prevailing on the date of transactions. Exchange differences arising on foreign exchange transactions settled during the period/ year are recognised in the Statement of Profit and Loss of the period/ year.

Monetary assets and liabilities denominated in foreign currency, which are outstanding as at the end of the period and not covered by forward contracts, are translated at the end of the period at the closing exchange rate and the resultant exchange differences are recognised in the Condensed Standalone Statement of Profit and Loss. Non-monetary foreign currency items are carried at cost.

3.4 Compound financial instruments

The component parts of compound financial instruments issued by Mindspace REIT are classified separately as financial liabilities and equity in accordance with the substance of the contractual arrangements and the definitions of a financial liability and an equity instrument. A conversion option that will be settled by the exchange of a fixed amount of cash or another financial asset for a fixed number of the Trust's own equity instruments is an equity instrument.

At the date of issue, the fair value of the liability component is estimated using the prevailing market interest rate for similar non-convertible instruments. This amount is recorded as a liability on an amortised cost basis using the effective interest method until extinguished upon conversion or at the instrument's maturity date.

The conversion option classified as equity is determined by deducting the amount of the liability component from the fair value of the compound instrument as a whole. This is recognised and included in equity, net of income tax effects, and is not subsequently remeasured.

Transaction costs that relate to the issue of the convertible instruments are allocated to the liability and equity components in proportion to the allocation of the gross proceeds. Transaction costs relating to the equity component are recognised directly in equity. Transaction costs relating to the liability component are included in the carrying amount of the liability component and are amortised over the lives of the convertible instrument using the effective interest method.

3.5 Embedded derivatives

Derivatives embedded in a host contract that is an asset within the scope of Ind AS 109 are not separated. Financial assets with embedded derivatives are considered in their entirety when determining whether their cash flows are solely payment of principal and interest. Embedded derivatives closely related to the host contracts are not separated. Derivatives embedded in all other host contract are separated only if the economic characteristics and risks of the embedded derivative are not closely related to the economic characteristics and risks of the host and are measured at fair value through profit or loss.







RN:IN/REIT/19-20/003

Notes to the Condensed Standalone Financial Statements (all amounts in Rs. million unless otherwise stated)

3.6 Tax expense

Income tax expense comprises current tax and deferred tax charge or credit. It is recognised in the Condensed Standalone Statement of Profit and Loss except to the extent that it relates to an item recognised directly in equity or in other comprehensive income in which case, the current and deferred tax are also recognised in equity and other comprehensive income respectively.

a) Current tax

Current tax comprises the expected tax payable or receivable on the taxable income for the period and any adjustment to the tax payable or receivable in respect of previous years. The amount of current tax reflects the best estimate of the tax amount expected to be paid after considering the uncertainty, if any, related to income taxes. It is measured using tax rates (and tax laws) enacted or substantively enacted by end of reporting period.

Current tax assets and liabilities are offset only if there is a legally enforceable right to set off the recognised amounts, and it is intended to realise the asset and settle the liability on a net basis or simultaneously.

b) Deferred tax

Deferred tax asset/ liability is recognized on temporary differences between the carrying amounts of assets and liabilities in the Condensed Standalone Financial Statements and the corresponding tax bases used in the computation of taxable profit. Deferred tax assets and liabilities are measured that are expected to apply to the period when the asset is realised or the liability is settled, using the tax rates and tax laws that have been enacted or substantively enacted by the end of the reporting period.

The measurement of deferred tax liabilities and assets reflects the tax consequences that would follow from the manner in which Mindspace REIT expects, at the end of the reporting period, to recover or settle the carrying amount of its assets and liabilities.

Deferred tax liabilities are generally recognized for all taxable temporary differences. Deferred tax assets are generally recognized for all deductible temporary differences to the extent that it is probable that taxable profits will be available against which those deductible temporary differences can be utilized. Such deferred tax assets and liabilities are not recognized if the temporary difference arises from the initial recognition (other than in a business combination) of assets and liabilities in a transaction that affects neither the taxable profit nor the accounting profit.

The carrying amount of deferred tax assets are reviewed at the end of each reporting period and reduced to the extent that it is no longer probable that sufficient taxable profits will be available to allow all or part of the asset to be recovered.

Deferred tax assets and liabilities are offset if there is a legally enforceable right to offset current tax assets and liabilities, and they relate to income taxes levied by the same tax authority on the same taxable entity, or on different tax entities, but they intend to settle current tax liabilities and assets on a net basis or their tax assets and liabilities will be realized simultaneously.

3.7 Provisions, contingent liabilities and contingent assets

Provisions are recognised when Mindspace REIT has a present legal or constructive obligation as a result of a past event, it is probable that the Trust will be required to settle the obligation, and a reliable estimate can be made of the amount of the obligation. The amount recognised as a provision is the best estimate of the consideration net of recoveries if any, required to settle the present obligation at the end of the reporting period, taking into account the risks and uncertainties surrounding the obligation. Provisions are determined by discounting the expected future cash flows at a pre-tax rate that reflects current market assessments of the time value of money and the risks specific to the liability. The unwinding of the discount is recognised as finance cost.

Contingent liabilities are disclosed when there is a possible obligation or a present obligation that may, but will probably not, require an outflow of resources. When there is a possible obligation of a present obligation in respect of which the likelihood of outflow of resources is remote, no provision or disclosure is made.

Provisions for onerous contracts, i.e. contracts where the expected unavoidable costs of meeting the obligations under the contract exceed the economic benefits expected to be received under it, are recognised when it is probable that an outflow of resources embodying economic benefits will be required to settle a present obligation as a result of an obligating event, based on a reliable estimate of such obligation. If the effect of the time value of money is material, provisions are discounted.

A contingent asset is disclosed when there would be a possible asset that arises from past events and whose existence will be confirmed only by the occurrence or non-occurrence of one or more uncertain future events not wholly within the control of Mindspace REIT.

Provisions, Contingent Liabilities and Contingent Assets are reviewed at each reporting date and adjusted to reflect the current best estimates.







RN:IN/REIT/19-20/003

Notes to the Condensed Standalone Financial Statements (all amounts in Rs. million unless otherwise stated)

3.8 Investment in SPVs

The Company has elected to recognize its investments in SPVs at cost in accordance with the option available in Ind AS 27, 'Separate Financial Statements'. The details of such investments are given in Note 4.

Assets representing investments in SPVs are reviewed for impairment, whenever events or changes in circumstances indicate that carrying amount may not be recoverable. Such circumstances include, though are not limited to, significant or sustained decline in revenues or earnings and material adverse changes in the economic environment.

3.9 Financial instruments

1 Initial recognition and measurement

Financial assets and/or financial liabilities are recognised when Mindspace REIT becomes party to a contract embodying the related financial instruments. All financial assets, financial liabilities are initially measured at fair value. Transaction costs that are attributable to the acquisition or issue of financial assets and financial liabilities (other than financial assets and financial liabilities at fair value through profit or loss) are added to or deducted from as the case may be, the fair value of such assets or liabilities, on initial recognition. Transaction costs directly attributable to the acquisition of financial assets or financial liabilities at fair value through profit or loss are recognised immediately in the Condensed Standalone Statement of Profit and Loss.

2 Financial assets:

a) Classification of financial assets:

- (i) Mindspace REIT classifies its financial assets in the following measurement categories:
 - those to be measured subsequently at fair value (either through other comprehensive income, or through the Statement of Profit and Loss), and
 - those measured at amortised cost.
- (ii) The classification is done depending upon Mindspace REIT business model for managing the financial assets and the contractual terms of the cash flows.
- (iii) For investments in debt instruments, this will depend on the business model in which the investment is held.
- (iv) Mindspace REIT reclassifies debt investments when and only when its business model for managing those assets changes.

b) Subsequent Measurement

(i) Investment in Debt instruments:

Subsequent measurement of debt instruments depends on Mindspace REIT business model for managing the asset and the cash flow characteristics of the asset. There are three measurement categories into which the Trust classifies its debt instruments:

Financial assets at amortised cost

Financial assets are subsequently measured at amortised cost if these financial assets are held within a business whose objective is to hold these assets in order to collect contractual cash flows and the contractual terms of the financial asset give rise on specified dates to cash flows that are solely payments of principal and interest on the principal amount outstanding.

Financial assets at fair value through other comprehensive income (FVTOCI)

Financial assets are subsequently measured at fair value through other comprehensive income if these financial assets are held within a business whose objective is achieved by both collecting contractual cash flows that give rise on specified dates to solely payments of principal and interest on the principal amount outstanding and by selling financial assets.

Financial assets at fair value through the Statement of Profit and Loss (FVTPL)

Financial assets are subsequently measured at fair value through the Statement of Profit and Loss unless it is measured at amortised cost or fair value through other comprehensive income on initial recognition. The transaction costs directly attributable to the acquisition of financial assets and liabilities at fair value through profit or loss are immediately recognised in the Statement of Profit and Loss.







RN:IN/REIT/19-20/003

Notes to the Condensed Standalone Financial Statements (all amounts in Rs. million unless otherwise stated)

c) Impairment of financial assets:

The Mindspace REIT applies the expected credit loss model for recognising impairment loss on financial assets measured at amortised cost, lease receivables, trade receivables, other contractual rights to receive cash or other financial asset. For trade receivables, the Mindspace Group measures the loss allowance at an amount equal to lifetime expected credit losses. Further, for the purpose of measuring lifetime expected credit loss allowance for trade receivables, the Mindspace Group has used a practical expedient as permitted under Ind AS 109. This expected credit loss allowance is computed based on a provision matrix which takes into account historical credit loss experience and adjusted for forward-looking information.

d) Derecognition of financial assets:

A financial asset is primarily derecognised when:

- (i) the right to receive cash flows from the asset has expired, or
- (ii) Mindspace REIT has transferred its rights to receive cash flows from the asset; and Mindspace REIT has transferred substantially all the risks and rewards of the asset, or

Mindspace REIT has neither transferred nor retained substantially all the risks and rewards of the asset, but has transferred control of the asset

On derecognition of a financial asset in its entirety (other than investments in equity instruments at FVOCI), the differences between the carrying amounts measured at the date of derecognition and the consideration received is recognised in Statement of Profit and Loss. Any interest in transferred financial assets that is created or retained by Mindspace REIT is recognised as a separate asset or liability.

3.10 Financial liabilities and equity instruments

(a) Classification as debt or equity

Financial liabilities and equity instruments issued by Mindspace REIT are classified according to the substance of the contractual arrangements entered into and the definitions of a financial liability and an equity instrument.

Financial Liabilities

Recognition, measurement and classification

Financial liabilities are classified as either held at a) fair value through the Statement of Profit and Loss, or b) at amortised cost. Management

determines the classification of its financial liabilities at the time of initial recognition or, where applicable, at the time of reclassification.

Mindspace REIT financial liabilities include trade and other payables, loans and borrowings and derivative financial instruments. Subsequent measurement of financial liabilities depends on their classification as fair value through the Statement of Profit and Loss or at amortised cost. All changes in fair value of financial liabilities classified as FVTPL are recognised in the Statement of Profit and Loss. Amortised cost category is applicable to loans and borrowings, trade and other payables. After initial recognition the financial liabilities are measured at amortised cost using the Effective Interest Rate method.

Derecognition

A financial liability is derecognised when the obligation under the liability is discharged or cancelled or expires. Gains and losses are recognised in the Statement of Profit and Loss when the liabilities are derecognised.

Offsetting of financial instruments

Financial assets and financial liabilities are offset and presented on net basis in the Balance Sheet when there is a currently enforceable legal right to offset the recognised amounts and there is an intention either to settle on a net basis or to realise the assets and settle the liabilities simultaneously.

3.11 Financial guarantee contracts

A financial guarantee contract is a contract that requires the issuer to make specified payments to reimburse the holder for a loss it incurs because a specified debtor fails to make payments when due in accordance with the terms of a debt instrument.

Financial guarantee contract are measured initially at the fair value and in accordance with Ind AS 109 unless on a case to case basis Mindspace REIT elects to account for financial guarantee as Insurance Contracts as specified under Ind AS 104.

3.12 Revenue Recognition

Revenue is measured at the fair value of the consideration received or receivable. This inter alia involves discounting of the consideration due to the present value if payment extends beyond normal credit terms.

Revenue is recognised when recovery of the consideration is probable and the amount of revenue can be measured reliably.







RN:IN/REIT/19-20/003

Notes to the Condensed Standalone Financial Statements (all amounts in Rs. million unless otherwise stated)

Recognition of dividend income, interest income

Dividend income is recognised in profit or loss on the date on which Mindspace REIT's right to receive payment is established.

Interest income is recognised using the effective interest method. The 'effective interest rate' is the rate that exactly discounts estimated future

cash receipts through the expected life of the financial instrument to the gross carrying amount of the financial asset.

In calculating interest income, the effective interest rate is applied to the gross carrying amount of the asset (when the asset is not credit-impaired). However, for financial assets that have become credit-impaired subsequent to initial recognition, interest income is calculated by applying the effective interest rate to the amortised cost of the financial asset. If the asset is no longer credit-impaired, then the calculation of interest income reverts to the gross basis.

3.13 Borrowing costs

Borrowing costs are interest and other costs (including exchange differences relating to foreign currency borrowings to the extent that they are regarded as an adjustment to interest costs) incurred in connection with the borrowing of funds. Borrowing costs directly attributable to acquisition or construction of an asset which necessarily take a substantial period of time to get ready for their intended use are capitalised as part of the cost of that asset. Other borrowing costs are recognised as an expense in the period in which they are incurred.

Interest expense is recognised using the effective interest method. The 'effective interest rate' is the rate that exactly discounts estimated future cash payments through the expected life of the financial instrument to the amortised cost of the financial liability. In calculating interest expense, the effective interest rate is applied to the amortised cost of the liability.

3.14 Cash and cash equivalents

Cash and cash equivalents comprises of cash at bank and on hand, demand deposits, other short term, highly liquid investments with original maturities of three months or less that are readily convertible to known amounts of cash and which are subject to an insignificant risk of changes in value.

3.15 Cash distribution to unit holders

Mindspace REIT recognises a liability to make cash distributions to Unitholders when the distribution is authorised and a legal obligation has been created. As per the REIT Regulations, a distribution is authorised when it is approved by the Board of Directors of the Manager. A corresponding amount is recognised directly in equity.

3.16 Condensed Standalone Statement of Cash flows

Cash flow is reported using the indirect method, whereby net profit before tax is adjusted for the effects of transactions of a non-cash nature and any deferrals or accruals of past or future cash receipts or payments. The cash flows from operating, investing and financing activities of Mindspace REIT are segregated.

For the purpose of the Statement of Cash Flow, cash and cash equivalents consist of cash and short-term deposits, as defined above, net of outstanding bank overdrafts as they are considered an integral part of the Mindspace REIT's cash management.

3.17 Subsequent events

The Condensed Standalone Financial Statements are adjusted to reflect events that occur after the reporting date but before the Financial Statements are issued. The Financial Statements have their own date of authorisation. Therefore, when preparing the Financial Statements, management considers events up to the date of authorisation of these financial statements.

3.18 Earnings per unit

The basic earnings per unit is computed by dividing the net profit/ (loss) attributable to the unit holders of the REIT by the weighted average number of units outstanding during the reporting period. The number of units used in computing diluted earnings/ (loss) per unit comprises the weighted average units considered for deriving basic earnings/ (loss) per unit and also the weighted average number of units which could have been issued on the conversion of all dilutive potential units.

Dilutive potential units are deemed converted as of the beginning of the reporting date, unless they have been issued at a later date. In computing diluted earnings per unit, only potential equity units that are dilutive and which either reduces earnings per share or increase loss per units are included.







RN:IN/REIT/19-20/003

Notes to the Condensed Standalone Financial Statements (all amounts in Rs. million unless otherwise stated)

3.19 Earnings before finance costs and tax

Mindspace REIT has elected to present earnings before finance cost and tax as a separate line item on the face of the Condensed Standalone Statement of Profit and Loss. Mindspace REIT measures earnings before finance cost and tax on the basis of profit/ (loss) from continuing operations. In its measurement, Mindspace REIT does not include finance costs and tax expense.

3.20 Errors and estimates

Mindspace REIT revises its accounting policies if the change is required due to a change in Ind AS or if the change will provide more relevant and reliable information to the users of the Financial Statement. Changes in accounting policies are applied retrospectively.

A change in an accounting estimate that results in changes in the carrying amounts of recognised assets or liabilities or to profit or loss is applied prospectively in the period(s) of change.

Discovery of errors results in revisions retrospectively by restating the comparative amounts of assets, liabilities and equity of the earliest prior period in which the error is discovered. The opening balances of the earliest period presented are also restated.

3.21 Distributions

The Net Distributable Cash Flows of Mindspace REIT are based on the cash flows generated from Mindspace REIT's assets and investments.

In terms of the Distribution Policy and the REIT Regulations, not less than 90% of the NDCF of each of the Asset SPVs is required to be distributed to Mindspace REIT, in proportion of their shareholding in the Asset SPV, subject to applicable provisions of the Companies Act. Presently, NDCF to be received by Mindspace REIT from the Asset SPVs may be in the form of dividends, interest income, principal loan repayment, proceeds of any capital reduction or buyback from the Asset SPVs, sale proceeds out of disposal of investments if any or assets directly held by Mindspace REIT or as specifically permitted under the Trust Deed or in such other form as may be permissible under the applicable law.

The Manager is required to and shall declare and distribute at least 90% of the NDCF of Mindspace REIT as distributions ("REIT Distributions") to the Unitholders. Such REIT Distributions shall be declared and made for every quarter of a Financial Year.

3.22 Amended standards

(a) The Ministry of Corporate Affairs has notified Companies (Indian Accounting Standard) Amendment Rules 2023 dated March 31, 2023 to amend the following Ind AS which are effective from April 01, 2023:

Ind AS 1 – Presentation of Financial Statements

The amendments require companies to disclose their material accounting policies rather than their significant accounting policies. Accounting policy information, together with other information, is material when it can reasonably be expected to influence decisions of primary users of general purpose financial statements. This amendment does not have any significant impact in the financial statements.

Ind AS 12 - Income Taxes

The amendments clarify how companies account for deferred tax on transactions such as leases and decommissioning obligations. The amendments narrowed the scope of the recognition exemption in paragraphs 15 and 24 of Ind AS 12 (recognition exemption) so that it no longer applies to transactions that, on initial recognition, give rise to equal taxable and deductible temporary differences. This amendment does not have any significant impact in the financial statements.

Ind AS 8 – Accounting Policies, Changes in Accounting Estimates and Errors

The amendments will help entities to distinguish between accounting policies and accounting estimates. The definition of a change in accounting estimates has been replaced with a definition of accounting estimates. Under the new definition, accounting estimates are "monetary amounts in financial statements that are subject to measurement uncertainty". Entities develop accounting estimates if accounting policies require items in financial statements to be measured in a way that involves measurement uncertainty. This amendment does not have any significant impact in the financial statements.

There were certain amendments to standards and interpretations which are applicable for the first time for the year ended 31 March 2024, but either the same are not relevant or do not have an impact on the condensed standalone financial statements.





p

RN:IN/REIT/19-20/003

Notes to the Condensed Standalone Financial Statements (all amounts are in Rs. millions unless otherwise stated)

4 Non-current investments

Non-tunent investments	As at	As at
Particulars	31 March 2024	31 March 2023
Unquoted Investments in SPVs (at cost)		
(refer note below)		
- 39,75,000 (31 March 2023: 39,75,000) equity shares of Avacado Properties and Trading Private	9,482	9,482
Limited of Rs.10 each, fully paid up		
- 9,99,90,735 (31 March 2023: 11,765) equity shares of Horizonview Properties Private Limited of	1,000	0
Rs.10 each, fully paid up*		
- 5,88,235 (31 March 2023: 5,88,235) equity shares of KRC Infrastructure And Projects Private	6,868	6,868
Limited of Rs.10 each, fully paid up		
- 1,96,01,403 (31 March 2023: 1,96,01,403) equity shares of Gigaplex Estate Private Limited of	13,121	13,121
Rs.1 each, fully paid up		
- 2,50,71,875 (31 March 2023: 2,50,71,875) equity shares of Sundew Properties Limited of Rs.10	33,722	± 33,722
each, fully paid up		
- 12,03,033 (31 March 2023: 12,03,033) equity shares of Intime Properties Limited of Rs.10 each,	15,478	15,478
fully paid up		
-1,78,00,000 (31 March 2023: 1,78,00,000) equity shares of K. Raheja IT Park (Hyderabad) Limited	25,618	25,618
of Rs.10 each, fully paid up		
- 81,513 (31 March 2023: 81,513) equity shares of Mindspace Business Parks Private Limited of	48,814	48,814
Rs.10 each, fully paid up		
Total	154,103	153,103

Note: At the time of initial public offer, the Trust has issued units as consideration to acquire these investments wherein the tradable REIT Unit has been issued at Rs 275 each.

*During the current year, Mindspace REIT has further invested Rs. 999.79 Mn towards right issue of 9,99,78,970 equity shares of Horizonview Properties Private Limited.

Refer Note 1 for details of % shareholding in the SPVs held by Mindspace REIT.





RN:IN/REIT/19-20/003

Notes to the Condensed Standalone Financial Statements (all amounts are in Rs. millions unless otherwise stated)

5 Loans (Non current)

Particulars	As at	As at
	31 March 2024	31 March 2023
Unsecured, considered good		
Loan to SPVs- (Refer note 29)	32,937	29,879
Total	32,937	29,879

Note: Mindspace REIT has given loan amounting Rs. 45,869 million and repayment done by SPVs amounting Rs.33,910 million during the year ended 31 March 2024 to Gigaplex, Avacado, Horizonview, Sundew, KRC Infra, MBPPL and KRIT and the outstanding balance as at end of 31 March 2024 is Rs. 43,818 million (including Loans to SPVs of current nature amounting to Rs. 10,881 million) (31 March 2023 Rs. 31,859 million, including Loans to SPVs of current nature amounting to Rs. 1,980 million) (refer note 8).

Security: Unsecured

Interest: 8.55% -8.60% per annum for the year ended 31 March 2024 (31 March 2023 - 7.22% - 8.40% per annum) in accordance with interest rate policy adopted by Mindspace REIT.

Terms of repayment:

- a) Bullet repayment of Rs. 9,054 million on date falling 15 years from the first disbursement date or such other date as may be mutually agreed between the Lender and the Borrower in writing. (31 March 2023 9,969 million)
- b) Bullet repayment of Rs. 4,470 million is due on 17 May 2024 and accordingly the same has been classified as current as on 31 March 2024. (31 March 2023 4,470 million) (refer note 8)
- c) Bullet repayment of Rs. 1,980 million was made on 16 December 2023 during the year ended 31 March 2024. The same was classified as current as on 31 March 2023. (31 March 2023 Rs. 1,980 million) (refer note 8)
- d) Bullet repayment of Rs. 4,965 million is due on 31 December 2024 and accordingly the same has been classified as current as on 31 March 2024. (31 March 2023 Rs. 4,965 million) (refer note 8)
- e) Bullet repayment of Rs. 4,975 million is due on 27 July 2027. (31 March 2023 Rs. 4,975 million)
- f) Bullet repayment of Rs. 5,500 million is due on 13 April 2026. (31 March 2023 Rs. 5,500 million)
- g) Bullet repayment of Rs. 5,000 million is due on 30 June 2026. (31 March 2023 Rs. Nil)
- h) Bullet repayment of Rs. 5,004 million is due on 10 December 2026. (31 March 2023 Rs. Nil)
- i) Bullet repayment of Rs. 1,446 million is due on 06 June 2024 and accordingly the same has been classified as current as on 31 March 2024. (31 March 2023 Rs. Nil) (refer note 8)
- j) Bullet repayment of Rs. 3,404 million is due on 20 March 2027. (31 March 2023 Rs. Nil)

Note: There are no Loans or Advances to Promoters, KMPs or related parties repayable on demand or having no terms or period of repayment.

6 Other financial assets (Non-current)

As at	As at
31 March 2024	31 March 2023
	530
:	31
3	3
3	564
	31 March 2024

7 Other non-current assets

Particulars	As at	As at
	31 March 2024	31 March 2023
Prepaid expenses	9	2
Total	9	2





RN:IN/REIT/19-20/003

Notes to the Condensed Standalone Financial Statements (all amounts are in Rs. millions unless otherwise stated)

Loans (current)			
Particulars	As at	As at	
	31 March 2024	31 March 2023	
Unsecured, considered good			
Loan to SPVs- (Refer Note 5 and 29)	10,881	1,980	
Total	10,881	1,980	

9 Cash and cash equivalents

Particulars	As at	As at
	31 March 2024	31 March 2023
Balances with banks		
- in current accounts* (Refer note 29)	3,038	2,984
Total	3,038	2,984

^{*}Includes balance with banks of Rs. 0 million (31 March 2023 Rs. 0 million) for unpaid distributions.

10 Other financial assets (Current)

Other intantial assets (eartern)			
Particulars	As at	As at	
	31 March 2024	31 March 2023	
Unsecured, considered good			
Interest receivable on Ioan to SPVs- (Refer note 29)	926		
Other receivables from related parties- (Refer note 29)	4	4	
Other receivables from others	0	3	
Total	930	4	

11 Other current assets

Particulars	As at	As at
	31 March 2024	31 March 2023
Unsecured, considered good		
Advance for supply of goods and rendering of services	2	1
Prepaid expenses	7	6
Balances with government authorities	1	1
Total	10	8





RN:IN/REIT/19-20/003

Notes to the Condensed Standalone Financial Statements (all amounts are in Rs. millions unless otherwise stated)

12 Corpus

Corpus	
Particulars	Amount
As at 1 April 2022	0
As at 31 March 2023	0
As at 1 April 2023	0
Closing balance as at 31 March 2024	0

13 Unit Capital

Offic Capital		
Particulars	No.	Amount
As at 1 April 2022	593,018,182	162,839
As at 31 March 2023	593,018,182	162,839
As at 1 April 2023	593,018,182	162,839
Closing Balance as at 31 March 2024	593,018,182	162,839

(a) Terms/rights attached to units and other disclosures

The Trust has only one class of Units. Each Unit represents an undivided beneficial interest in the Trust. Each holder of Units is entitled to one vote per unit. The Unitholders have the right to receive at least 90% of the Net Distributable Cash Flows of the Trust on quarterly basis in accordance with REIT Regulations/ in terms of the Distribution Policy. The Board of directors of Investment Manager approves distributions. The distribution will be in proportion to the number of Units held by the Unitholders. The Trust declares and pays distributions in Indian Rupees.

Under the provisions of the REIT Regulations, Mindspace Business Parks REIT is required to distribute to Unitholders not less than 90% of the net distributable cash flows of Mindspace Business Parks REIT on half yearly basis for each financial year. Accordingly, a portion of the Unit Capital contains a contractual obligation of the Mindspace Business Parks REIT to pay to its Unitholders cash distributions. Hence, the Unit Capital is a compound financial instrument which contains equity and liability components in accordance with Ind AS 32 - Financial Instruments: Presentation. However, in accordance with SEBI Circular No. SEBI/HO/DDHS-PoD-2/P/CIR/2023/116 dated 6 July 2023 issued under the REIT Regulations, the Unitholders' funds have been presented as "Equity" in order to comply with the requirements of Section H of Chapter 3 to the SEBI master circular dated 6 July 2023 dealing with the minimum presentation and disclosure requirements for key financial statements. Consistent with Unit Capital being classified as equity, the distributions to Unitholders is also presented in Statement of Changes in Unitholders' Equity when the distributions are approved by the Board of Directors of Investment Manager.

(b) Unit holders holding more than 5 percent Units in Mindspace REIT

Offic Holders Holding Hote than 5 bercent office in Miniaspace very				
Name of the unit holder	As at 31 Marc	th 2024	As at 31 M	arch 2023
	No of Units	% holding	No of Units	% holding
Platinum Illumination A 2018 Trust	54,375,000	9.17%	54,375,000	9.17%
Anbee Constructions LLP	35,404,890	5.97%	35,404,890	5.97%
Cape Trading LLP	35,438,895	5.98%	35,404,890	5.97%
Chandru Lachmandas Raheja*	32,634,433	5.50%	32,634,433	5.50%
Capstan Trading LLP	41,095,719	6.93%	41,095,719	6.93%
Casa Maria Properties LLP	46,820,719	7.90%	46,820,719	7.90%
Palm Shelter Estate Development LLP	41,095,719	6.93%	41,095,719	6.93%
Raghukool Estate Developement LLP	42,004,546	7.08%	41,937,069	7.07%
K Raheja Corp Private Limited	36,596,296	6.17%	36,596,296	6.17%

^{*} Excludes holding in for and on behalf of beneficiaries of Ivory Property Trust.

(c) The Trust has not allotted any fully paid-up units by way of bonus units nor has it bought back any class of units from the date of registration till the balance sheet date. Further, the Trust had issued an aggregate of 36,363,600 Units for cash at Rs. 275 per unit and 556,654,582 Units at a price of Rs. 275 per unit for consideration other than cash during the period of five years immediately preceding the balance sheet date.





RN:IN/REIT/19-20/003

Notes to the Condensed Standalone Financial Statements (all amounts are in Rs. millions unless otherwise stated)

14 Other Equity

Other Equity		
Particulars	As at	As at
	31 March 2024	31 March 2023
Reserves and Surplus		
Retained earnings*	3,429	3,202
Total	3,429	3,202

^{*}Refer Condensed Standalone Statement of Changes in Unit holder's Equity for detailed movement in other equity balances.

Retained earnings

The cumulative gain or loss arising from the operations which is retained and is recognized and accumulated under the heading of retained earnings. At the end of the period/year, the profit after tax is transferred from the statement of profit and loss to the retained earnings account.

15 Borrowings (Non-current

Particulars	As at 31 March 2024	As at 31 March 2023
10 year G-Sec linked secured, listed, senior, taxable, non-cumulative, rated, principal protected – market linked, redeemable, non-convertible debentures ("Market Linked Debentures / MLD Series 2") (net of issue expenses, at amortised cost) (31 March 2023: 3,741 million) (refer Note 1)	e .	3,741
Secured, listed, senior, taxable, non-cumulative, rated, redeemable non-convertible debentures (NCD Series 2) (net of issue expenses, at amortised cost) (31 March 2023: 750 million) (refer Note 3)	*	750
Secured, listed, senior, taxable, non-cumulative, rated, redeemable non-convertible debentures (NCD Series 3) (net of issue expenses, at amortised cost) (31 March 2023 : 4,971 million) (refer Note 4)	*	4,971
Secured, listed, senior, taxable, non-cumulative, rated, redeemable non-convertible debentures (NCD Series 4) (net of issue expenses, at amortised cost) (31 March 2023 : 4,969 million) (refer Note 5)	4,976	4,969
Secured, listed, rated, non-cumulative, taxable, transferable, redeemable non-convertible debentures ("Mindspace REIT Green Bond 1") (net of issue expenses, at amortised cost) (31 March 2023: 5,461 million) (refer Note 6)	5,473	5,461
Secured, listed, rated, non-cumulative, taxable, transferable, redeemable non-convertible debentures (NCD Series 6) (net of issue expenses, at amortised cost) (31 March 2023: NIL) (refer Note 7)	4,978	*
Secured, listed, rated, non-cumulative, taxable, transferable, redeemable non-convertible debentures (NCD Series 7) (net of issue expenses, at amortised cost) (31 March 2023: NIL) (refer Note 8)	4,986	2
Secured, listed, rated, non-cumulative, taxable, transferable, redeemable non-convertible debentures (NCD Series 8) (net of issue expenses, at amortised cost) (31 March 2023 : NIL) (refer Note 9)	3,392	
Total	23,805	19,892

Note 1 In March 2021, Mindspace REIT issued 3,750 10 year G-Sec linked secured, listed, senior, taxable, non-cumulative, rated, principal protected – market linked, redeemable, non-convertible debentures ("Market Linked Debentures / MLD Series 2") having face value of Rs. 10,00,000 (Rupees ten lakhs only) each, amounting to Rs. 3,750,000,000 (Indian Rupees three thousand seven hundred fifty millions only). The tenure of the said MLD Series 2 is 38 months from 18 March 2021, being date of allotment of the MLD Series 2 and coupon, if any shall be payable on the Scheduled Redemption Date i.e. on maturity on 17 May 2024. The coupon payoff structure is linked to condition where the payoff will be fixed on the final fixing date i.e. 16 April 2024. If identified 10 year G-Sec's last traded price as on final fixing date is greater than 25% of its last traded price as on initial fixing date i.e. 18 March 2021, the coupon rate will be 6.65% p.a. If identified 10 year G-Sec's last traded price as on final fixing date is less than or equal to 25% of its last traded price as on initial fixing date, the coupon rate will be zero percent. As per the valuers report in respect of valuation of these MLD Series 2, the probability of occurrence of such an event (last traded price of identified 10 year G-Sec on final fixing date being less than or equal to 25% of its last traded price on initial fixing date) is remote and hence the value of the option considered as zero.

This MLD Series 2 was listed on BSE Limited on 22 March 2021.

Security terms

MLD Series 2 are secured by each of the following security in favour of the Debenture Trustee (holding for the benefit of the Debenture Holders):

a) First and exclusive charge being created by way of equitable mortgage on the aggregate leasable area of approximately 13,71,442 Sq. Ft. or thereabouts in buildings no. 12A and Units of Building 12B of Madhapur, Hyderabad (approx. 12,69,140 sq. ft. in building no.12A and approx. 1,02,302 sq. ft in building no. 12B) together with the proportionate undivided right, title and interest in the notionally demarcated land admeasuring approximately 29,842 sq. mtrs on which the said two building no.12A and 12B, out of all those pieces and parcels of larger land that are situated, lying and being in Madhapur Village, Serilingampally Mandal, Ranga Reddy District, Hyderabad ("Mortgaged Properties"), for MLD Series 2.



RN:IN/REIT/19-20/003

Notes to the Condensed Standalone Financial Statements (all amounts are in Rs. millions unless otherwise stated)

- b) First ranking exclusive charge created by way of a hypothecation over the Hypothecated Properties of MLD Series 2.
- c) A charge on the escrow account has been created, in which receivables of the Mortgaged Properties of Sundew shall be received, save and except any common area maintenance charges payable to Sundew with respect to the maintenance of the mortgaged properties.
- d) Corporate guarantee executed by Sundew.

Redemption terms:

- a) MLD Series 2 are redeemable by way of bullet payment at the end of 38 months from the date of allotment, i.e. 17 May 2024 and accordingly the same has been classified as current maturities of long term borrowings as on 31 March 2024 (Refer Note 17)
- b) The Coupon shall be increased by 25 bps for every notch downgrade in the rating by the Credit Rating Agency. In case rating is upgraded after any rating downgrade, the Coupon shall be decreased by 25 bps for each upgrade. The Investors shall have the right to accelerate the MLD Series 2 if the rating is downgraded to A+.
- c) Upon occurrence of a mandatory redemption event, the Debenture Trustee may, by issuing not less than 30 (thirty) business days notice to the Issuer require the Issuer to redeem in full, all the Debentures then outstanding by paying an amount equal to the total mandatory redemption amount in respect of each Debenture.
- Note 2 In December 2020, Mindspace Business Parks REIT issued 2,000 secured, listed, senior, taxable, non-cumulative, rated, redeemable, non-convertible debentures ("NCD Series 1") having face value of Rs. 10,00,000 (Rupees ten lakhs only) each, amounting to Rs. 2,000,000,000 (Indian Rupees two thousand millions only) with a coupon rate of 6.45% p.a. payable quarterly beginning from the end of first full quarter from the date of allotment i.e. 31 March 2021, with last coupon payment on the scheduled redemption date i.e. 16 December 2023. The tenure of the said NCD Series 1 is 36 months from 17 December 2020, being date of allotment.

This NCD Series 1 was listed on BSE Limited on 21 December 2020.

Security terms

NCD Series 1 are secured by each of the following security in favour of the Debenture Trustee (holding for the benefit of the NCD Holders):

- a) First and exclusive charge registered by way of simple mortgage (including receivables arising therefrom) on the aggregate leasable area of approximately 414,599 Sq. Ft. or thereabouts in buildings no. 1 and 5 of Commerzone Yerawada (approx. 43,200 sq. ft. in building no. 1 and approx. 371,399 in building no. 5) together with the proportionate undivided right, title and interest in the notionally demarcated land admeasuring approximately 18,264 sq. mtrs on which the said two building no. 1 and 5, out of all those pieces and parcels of larger land that are situated, lying and being in Village Yerawada, Taluka Haveli, District Pune ("Mortgaged Properties") of NCD Series 1.
- b) A charge on the escrow account in which receivables of the Mortgaged Properties shall be received save and except any common area maintenance charges payable to MBBPL with respect to the maintenance of the mortgaged properties.
- c) Corporate guarantee was executed by MBPPL.

Redemption terms:

- a) NCD Series 1 were redeemable by way of bullet repayment at the end of 36 months from the date of allotment, i.e. 16 December 2023 and accordingly the same has been redeemed.
- b) Interest is payable on the last day of each financial quarter in a year (starting from 31 March, 2021) until the scheduled redemption date.
- c) The Coupon shall be increased by 25 bps for every notch downgrade in the rating by the Credit Rating Agency. In case rating is upgraded after any rating downgrade, the Coupon shall be decreased by 25 bps for each upgrade.
- d) Upon occurrence of a mandatory redemption event, the Debenture Trustee may, by issuing not less than 30 (thirty) business days' notice to the Issuer require the Issuer to redeem in full, all the debentures then outstanding by paying an amount equal to the total mandatory redemption amount in respect of each debenture.
- Note 3 In March 2021, Mindspace Business Parks REIT issued 750 secured, listed, senior, taxable, non-cumulative, rated, redeemable, non-convertible debentures ("NCD Series 2") having face value of Rs. 10,00,000 (Rupees ten lakhs only) each, amounting to Rs. 75,00,00,000 (Rupees seventy five crores only) with a coupon rate of 6.6861% p.a. payable quarterly beginning from the end of first full quarter from the date of allotment i.e. 30 June 2021, with last coupon payment on the scheduled redemption date i.e. 17 May 2024. The tenure of the said NCD Series 2 is 38 months from 18 March 2021, being date of allotment.

This NCD Series 2 was listed on BSE Limited on 22 March 2021.

Security terms

NCD Series 2 are secured by each of the following security in favour of the Debenture Trustee (holding for the benefit of the NCD Holders):

a) First and exclusive charge being registered by way of simple mortgage (including receivables arising therefrom) on the aggregate leasable area of approximately 151,460 Sq. Ft. or thereabouts in building no. 4 of Commerzone Yerawada together with the proportionate undivided right, title and interest in the notionally demarcated land admeasuring approximately 9,561 sq. mtrs on which the said building, out of all those pieces and parcels of larger land that are situated, lying and being in Village Yerawada, Taluka Haveli, District Pune ("Mortgaged Properties") of NCD Series 2.





RN:IN/REIT/19-20/003

Notes to the Condensed Standalone Financial Statements (all amounts are in Rs. millions unless otherwise stated)

- b) A charge on the escrow account has been created, in which receivables of the Mortgaged Properties shall be received, save and except any common area maintenance charges payable to MBPPL with respect to the maintenance of the mortgaged properties.
- c) Corporate guarantee executed by MBPPL.

Redemption terms:

- a) NCD Series 2 are redeemable by way of bullet repayment at the end of 38 months from the date of allotment, i.e. 17 May 2024 and accordingly the same has been classified as current maturities of long term borrowings as on 31 March 2024 (Refer Note 17)
- b) Interest is payable on the last day of each financial quarter in a year (starting from 30 June, 2021) until the scheduled redemption date.
- c) The Coupon shall be increased by 25 bps for every notch downgrade in the rating by the Credit Rating Agency. In case rating is upgraded after any rating downgrade, the Coupon shall be decreased by 25 bps for each upgrade.
- d) Upon occurrence of a mandatory redemption event, the Debenture Trustee may, by issuing not less than 30 (thirty) business days' notice to the Issuer require the Issuer to redeem in full, all the debentures then outstanding by paying an amount equal to the total mandatory redemption amount in respect of each debenture.
- Note 4 In February 2022, Mindspace Business Parks REIT issued 5,000 senior, listed, rated, secured, non-cumulative, taxable, transferable, redeemable, non-convertible debentures ("NCD Series 3") having face value of Rs. 10,00,000 (Rupees ten lakhs only) each, amounting to Rs. 5,000,000,000 (Indian Rupees five thousand millions only) with a coupon rate of 6.35% p.a. Coupon on the outstanding Nominal value of each debenture shall be applicable and computed from day to day, be prorated on an actual/ actual basis for the actual number of days in the Coupon Period and be payable in arrears on the relevant Coupon Payment date to the Debenture Holder whose name is appearing on the Register of Beneficial Owners as on the Record Date. The Issuer hereby aknowledges and agrees that there shall be no moratorium period for the payment of Coupon. The first Coupon payment Date is 31 March 2022, with last coupon payment on the scheduled redemption date i.e. 31 December 2024. The tenure of the said NCD Series 3 is 35 months from 1 February 2022, being date of allotment.

This NCD Series 3 was listed on BSE Limited on February 04, 2022.

Security terms

NCD Series 3 are secured by each of the following security in favour of the Debenture Trustee (holding for the benefit of the NCD Holders):

- a) First and exclusive charge being registered by way of simple mortgage on the carpet area of approximately 5,52,974 Sq. Ft. (save and except entire 2nd floor admeasuring 11,883 Sq. Ft. carpet area in building no. 2) (the building no. 2) situated on the Mortgage land along with proportionate covered and open parking spaces, in Building 2 together with all the beneficial rights, title and interest of the Assets SPV in appurtenant to Building 2 and all erections. The Building 2 is situated on a portion of the Mortgage Land admeasuring 8.04 Hectares, which portion is notified as a Special Economic Zone & first and exclusive charge being registered by way of simple mortgage on the identified units with aggregating to carpet area of approximately 4,61,527 Sq. Ft. (identified units of building no. 3) situated on the Mortgage land along with proportionate covered and open parking spaces, in Building 3 together with all the beneficial rights, title and interest of the Assets SPV in appurtenant to Building 3 and all erections ("Mortgaged Properties") of NCD Series 3 as further detailed in transaction documents.
- b) A charge on the escrow account has been created, in which receivables of the Mortgaged Properties shall be received, save and except any common area maintenance charges payable to Gigaplex with respect to the maintenance of the mortgaged properties.
- c) Corporate guarantee executed by Gigaplex.

Redemption terms:

- a) NCD Series 3 are redeemable by way of bullet repayment at the end of 35 months from the date of allotment, i.e. 31 December, 2024 and accordingly the same has been classified as current maturities of long term borrowings as on 31 March 2024 (Refer Note 17)
- b) Interest is payable on the last day of each financial quarter in a year (starting from 31 March, 2022) until the scheduled redemption date.
- c) The Coupon shall be increased by 25 bps for every notch downgrade in the rating by the Credit Rating Agency. In case rating is upgraded after any rating downgrade, the Coupon shall be decreased by 25 bps for each upgrade.
- d) Upon occurrence of a mandatory redemption event, the Debenture Trustee may, by issuing not less than 30 (thirty) business days' notice to the Issuer require the Issuer to redeem in full, all the debentures then outstanding by paying an amount equal to the total mandatory redemption amount in respect of each debenture.
- Note 5 In July 2022, Mindspace Business Park REIT issued 5,000 senior, listed, rated, secured, non-cumulative, taxable, transferrable, redeemable, non-convertible debentures of face value of INR 1,000,000 (Indian Rupees One Million) per Debenture for aggregate principal amount of upto INR 5,000,000,000/- (Indian Rupees Five Thousand Million Only) with a coupon rate of 7.95% p.a. Coupon on the outstanding Nominal value of each debenture shall be applicable and computed from day to day, be prorated on an actual/ actual basis for the actual number of days in the Coupon Period and be payable in arrears on the relevant Coupon Payment date to the Debenture Holder whose name is appearing on the Register of Beneficial Owners as on the Record Date. The first Coupon payment Date is 30 Sept 2022, with last coupon payment on the scheduled redemption date i.e. 27 July 2027. The tenure of the said NCD Series 4 is 60 months.

This NCD Series 4 was listed on BSE Limited on July 29, 2022





RN:IN/REIT/19-20/003

Notes to the Condensed Standalone Financial Statements (all amounts are in Rs. millions unless otherwise stated)

Security terms

NCD Series 4 are secured by each of the following security in favour of the Debenture Trustee (holding for the benefit of the NCD Holders):

- a) First ranking sole and exclusive security interest by way of an equitable mortgage on carpet area of approximately 779,466 sq ft in building 12 D (identified units in building) along with the common areas, usage and access rights appurtenant to the units mortgaged in Building 12D as mentioned in the trust deet, situated on a notionally demarcated land admeasuring approximately 17414.77 square metres (equivalent to 4.30 acres), forming part of a portion of land admeasuring 14.02 hectares equivalent to 34.64 acres or thereabout declared as 'Special Economic Zone' land from and out of the larger piece of land bearing Survey no. 64(part), lying, being and situated at Madhapur Village, Serilingampally Mandal, Ranga Reddy District, Hyderabad.
- b) A charge on the escrow account has been created, in which receivables of the Mortgaged Properties shall be received, save and except any common area maintenance charges payable to Sundew with respect to the maintenance of the mortgaged properties.
- c) Corporate guarantee executed by Sundew.

Redemption terms:

- a) NCD Series 4 are redeemable by way of bullet repayment at the end of 60 months from the date of allotment, i.e. 27 July, 2027.
- b) Interest is payable on the last day of each financial quarter in a year (starting from 30 September, 2022) until the scheduled redemption date.
- c) The Coupon shall be increased by 25 bps for every notch downgrade in the rating by the Credit Rating Agency. In case rating is upgraded after any rating downgrade, the Coupon shall be decreased by 25 bps for each upgrade.
- d) Upon occurrence of a mandatory redemption event, the Debenture Trustee may, by issuing not less than 30 (thirty) business days' notice to the Issuer require the Issuer to redeem in full, all the debentures then outstanding by paying an amount equal to the total mandatory redemption amount in respect of each debenture.
- Note 6 On 15 March 2023, Mindspace Business Parks REIT issued 55000 Green Debt Securities in the form of listed, rated, secured, non-cumulative, taxable, transferable, redeemable non-convertible debentures ("Mindspace REIT Green Bond 1") having nominal value of Rs. 1,00,000 (Rupees One lakh only) each, amounting to Rs. 5,500,000,000 (Rupees Five thousand five hundred millions only) with a coupon rate of 8.02% p.a. payable quarterly beginning from the end of first quarter from the date of allotment i.e. 15 March 2023, with last coupon payment on the scheduled redemption date i.e. 13 April 2026. The tenure of the said Mindspace REIT Green Bond 1 is 3 year and 30 days from 15 March 2023, being date of allotment. The date of payment of first coupon is 31 March 2023.

Mindspace REIT Green Bond 1 was listed on BSE Limited on March 16, 2023.

Security terms

Mindspace REIT Green Bond 1 are secured by each of the following security in favour of the Debenture Trustee (holding for the benefit of the NCD Holders) as more particularly described in the transaction documents, summarized as follows:

- a) First and exclusive charge registered by way of equitable mortgage (including receivables arising therefrom) on the aggregate leasable area of approximately 1.067 million square feet or thereabouts in buildings no. 5B and 9 of Madhapur Hyderabad (approx. 245,977 sq. ft. in building no. 5B and approx. 821,717 building no. 9) together with the proportionate undivided right, title and interest in (i) the notionally demarcated land admeasuring approximately 7,169.90 square metres (equivalent to 1.7717 acres) on which Building 5B is situated, and (ii) the notionally demarcated land admeasuring approximately 16,871.82 square metres (equivalent to 4.17 acres) on which Building 9 is situated.
- b) A charge on the escrow account in which receivables of the Mortgaged Properties shall be payable to Intime Properties Limited.
- c) Corporate guarantee executed by Intime Properties Limited.

Redemption terms:

- a) Mindspace REIT Green Bond 1 are redeemable by way of bullet repayment at the end of 3 years and 30 days from the date of allotment (date of allotment being 15 March 2023 and date of redemption being 13 April 2026).
- b) Interest is payable on the last day of each financial quarter in a year (starting from 31 March, 2023) until the scheduled redemption date and on the scheduled redemption date
- c) The Coupon shall be increased by 25 bps for every notch downgrade in the rating by the Credit Rating Agency. In case rating is upgraded after any rating downgrade, the Coupon shall be decreased by 25 bps for each upgrade.
- d) Upon occurrence of a mandatory redemption event, the Debenture Trustee may, by issuing not less than 30 (thirty) business days' notice to the Issuer require the Issuer to redeem in full, all the debentures then outstanding by paying an amount equal to the total mandatory redemption amount in respect of each debenture.





RN:IN/REIT/19-20/003

Notes to the Condensed Standalone Financial Statements (all amounts are in Rs. millions unless otherwise stated)

Note 7 In June 2023, Mindspace Business Park REIT issued 50,000 listed, rated, secured, non-cumulative; taxable, transferrable, redeemable, non-convertible debentures of face value of INR 1,00,000 (Indian Rupees One Lakh only) per Debenture for aggregate principal amount of upto INR 5,000,000,000/- (Rupees Five Thousand Million Only) with a coupon rate of 7.75% p.a. payable quarterly. Coupon on the outstanding Nominal value of each debenture shall be applicable and computed from day to day, be prorated on an actual/ actual basis for the actual number of days in the Coupon Period and be payable in arrears on the relevant Coupon Payment date to the Debenture Holder whose name is appearing on the Register of Beneficial Owners as on the Record Date. The first Coupon payment Date is 30 June 2023, with last coupon payment on the scheduled redemption date i.e. 30 June 2026. The tenure of the said NCD Series 6 is 3 year and 29 days.

This NCD Series 6 was listed on BSE Limited on June 06, 2023.

Security terms

NCD Series 6 are secured by each of the following security in favour of the Debenture Trustee (holding for the benefit of the NCD Holders):

- a) first ranking sole and exclusive security interest, by way of a registered simple mortgage on identified units in buildings 6, 7 and 8 of Commerzone Yerwada adding to a cumulative carpet area of approximately 0.7msf across these 3 buildings at Commerzone Yerwada, Pune along with the common areas, usage and access rights appurtenant to the units mortgaged in Buildings 6, 7 and 8 as mentioned in the trust deed, situated on a notionally demarcated land admeasuring approximately 26,162 square metres, forming part of a portion of land larger land admeasuring 1,03,919 square metres (after deducting 21 square metres for road from total extent of 1,03,940 square metres) at Village Yerwada, Taluka Haveli, District Pune and within the limits of Pune Municipal Corporation
- b) A charge on the escrow account has been created, in which receivables of the Mortgaged Properties shall be received, save and except any common area maintenance charges payable to Sundew with respect to the maintenance of the mortgaged properties.
- c) Corporate guarantee executed by Mindspace Business Parks Private Limited.

Redemption terms:

- a) NCD Series 6 are redeemable by way of bullet repayment at the end of 3 year and 29 days from the date of allotment i.e. 30 June 2026
- b) Interest is payable on the last day of each financial quarter in a year (starting from 30 June 2023) until the scheduled redemption date.
- c) The Coupon shall be increased by 25 bps for every notch downgrade in the rating by the Credit Rating Agency. In case rating is upgraded after any rating downgrade, the Coupon shall be decreased by 25 bps for each upgrade.
- d) Upon occurrence of a mandatory redemption event, the Debenture Trustee may, by issuing not less than 30 (thirty) business days' notice to the Issuer require the Issuer to redeem in full, all the debentures then outstanding by paying an amount equal to the total mandatory redemption amount in respect of each debenture.
- Note 8 In September 2023, Mindspace Business Park REIT issued 50,000 listed, rated, secured, non-cumulative, taxable, transferrable, redeemable, non-convertible debentures of face value of INR 1,00,000 (Indian Rupees One Lakh only) per Debenture for aggregate principal amount of upto INR 5,000,000,000/- (Rupees Five Thousand Million Only) with a coupon rate of 8.03% p.a. payable quarterly. Coupon on the outstanding Nominal value of each debenture shall be applicable and computed from day to day, be prorated on an actual/ actual basis for the actual number of days in the Coupon Period and be payable in arrears on the relevant Coupon Payment date to the Debenture Holder whose name is appearing on the Register of Beneficial Owners as on the Record Date. The first Coupon Payment Date is 30 September 2023, with last coupon payment on the scheduled redemption date i.e. 10 December 2026. The tenure of the said NCD Series 7 is 3 years and 3 months.

This NCD Series 7 was listed on BSE Limited on September 13, 2023.

Security terms

NCD Series 7 are secured by each of the following security in favour of the Debenture Trustee (holding for the benefit of the NCD Holders):

- a) first ranking sole and exclusive security interest, by way of an equitable mortgage on identified units in buildings 2A, 2B and 10 of Mindspace Madhapur adding to a cumulative carpet area of approximately 0.73 msf across these 3 buildings in buildings 2A, 2B and 10 as mentioned in the trust deed, situated on a notionally demarcated land admeasuring approximately 36,258 square metres, being and situated at Mindspace Madhapur, Madhapur Village, Serilingampally Mandal, Ranga Reddy District, Hyderabad.
- b) first ranking sole and exclusive security interest by way of a hypothecation over Collection Account and Escrow Account and all amounts standing to the credit of or accrued or accruing on, receivables, movable assets pertaining to Mortgaged Immovable Properties as further specified in transaction documents.
- c) Corporate guarantee executed by KRIT.

Redemption terms:

- a) NCD Series 7 are redeemable by way of bullet repayment at the end of 3 year and 3 months from the date of allotment i.e. 10 December 2026.
- b) Interest is payable on the last day of each financial quarter in a year (starting from 30 September 2023) until the scheduled redemption date with last payment falling on the scheduled redemption date.
- c) The Coupon shall be increased by 25 bps for every notch downgrade in the rating by the Credit Rating Agency. In case rating is upgraded after any rating downgrade, the Coupon shall be decreased by 25 bps for each upgrade.





RN:IN/REIT/19-20/003

Notes to the Condensed Standalone Financial Statements (all amounts are in Rs. millions unless otherwise stated)

d) Upon occurrence of a mandatory redemption event, the Debenture Trustee may, by issuing not less than 30 (thirty) business days' notice to the Issuer require the Issuer to redeem in full, all the debentures then outstanding by paying an amount equal to the total mandatory redemption amount in respect of each debenture.

Note 9 In March 2024, Mindspace Business Park REIT issued 34,000 listed, rated, secured, non-cumulative, taxable, transferrable, redeemable, non-convertible debentures of face value of INR 1,00,000 (Indian Rupees One Lakh only) per Debenture for aggregate principal amount of upto INR 3,400,000,000/- (Rupees Three Thousand Four Hundred Million Only) with a coupon rate of 7.93% p.a. payable quarterly. Coupon on the outstanding Nominal value of each debenture shall be applicable and computed from day to day, be prorated on an actual/ actual basis for the actual number of days in the Coupon Period and be payable in arrears on the relevant Coupon Payment date to the Debenture Holder whose name is appearing on the Register of Beneficial Owners as on the Record Date. The first Coupon Payment Date is 31 March 2024, with last coupon payment on the scheduled redemption date i.e. 20 March 2027. The tenure of the said NCD Series 8 is 3 years.

This NCD Series 8 was listed on BSE Limited on March 22, 2024.

Security terms

NCD Series 8 are secured by each of the following security in favour of the Debenture Trustee (holding for the benefit of the NCD Holders):

- a) first ranking sole and exclusive security interest, by way of an equitable mortgage on identified units in buildings 1, 4, 5 and Amenity building of Commerzone Yerwada adding to a cumulative leasable area of approximately 0.55 msf and carpet area of c.0.43 msf across these 4 buildings in buildings as mentioned in the trust deed, situated on a notionally demarcated land admeasuring approximately 27,826 square metres, being and situated at Village Yerawada, Taluka Haveli, District Pune and within the limits of Pune Municipal Corporation, and bounded as follows:
- b) first ranking sole and exclusive security interest by way of a simple mortgage over Collection Account and Escrow Account and all amounts standing to the credit of or accrued or accruing on, receivables, movable assets pertaining to Mortgaged Immovable Properties as further specified in transaction documents.
- c) Corporate guarantee executed by MBPPL.

Redemption terms:

- a) NCD Series 8 are redeemable by way of bullet repayment at the end of 3 year from the date of allotment i.e. 20 March 2027.
- b)) Interest is payable on the last day of each financial quarter in a year (starting from 31 March 2024) until the scheduled redemption date with last payment falling on the scheduled redemption date.
- c) The Coupon shall be increased by 25 bps for every notch downgrade in the rating by the Credit Rating Agency. In case rating is upgraded after any rating downgrade, the Coupon shall be decreased by 25 bps for each upgrade.
- d) Upon occurrence of a mandatory redemption event, the Debenture Trustee may, by issuing not less than 30 (thirty) business days' notice to the Issuer require the Issuer to redeem in full, all the debentures then outstanding by paying an amount equal to the total mandatory redemption amount in respect of each debenture.

Refer note 37 for Ratio disclosure.

16 Other financial liabilities (Non-current)

Particulars	As at	As at
	31 March 2024	31 March 2023
Interest accrued but not due on debentures	72	522
Other payables to related party (refer Note 29)	25	18_
Total	25	540

17 Borrowings (Current)

Particulars	As at	As at
	31 March 2024	31 March 2023
Secured		
Current maturities of long-term debt		
10 year G-Sec linked secured, listed, senior, taxable, non-cumulative, rated, principal protected – market linked, redeemable,	3,749	(a)
non-convertible debentures ("Market Linked Debentures / MLD Series 2") (net of issue expenses, at amortised cost) (31 March		
2023 : 3,741 million) (refer note 15 (1))		
Secured, listed, senior, taxable, non-cumulative, rated, redeemable non-convertible debentures (NCD Series 1) (net of issue	·	1,996
expenses, at amortised cost) (31 March 2023 : 1,996 million) (refer note 15 (2))		
Secured, listed, senior, taxable, non-cumulative, rated, redeemable non-convertible debentures (NCD Series 2) (net of issue	750	395
expenses, at amortised cost) (31 March 2023: 750 million) (refer note 15 (3))		
Secured, listed, senior, taxable, non-cumulative, rated, redeemable non-convertible debentures (NCD Series 3) (net of issue	4,986	(2)
expenses, at amortised cost) (31 March 2023: 4,971 million) (refer Note 4)		
Commercial Paper (Series -2) (31 March 2023 : Nil) (refer Note 2 below)	1,446	
Total	10,931	1,996





RN:IN/REIT/19-20/003

Notes to the Condensed Standalone Financial Statements (all amounts are in Rs. millions unless otherwise stated)

Note 1 On 20 December 2022, Mindspace Business Parks REIT issued 2,000 Commercial Papers with a face value of Rs. 5,00,000 (Rupees five lakks only) each, at a discount of 7.2% per annum to the face value. The discounted amount raised by the REIT through MREIT CP/1 was Rs. 982,556,000 (Rupees nine hundred eighty three millions only) and the value payable on maturity is Rs. 1000,000,000 (Rupees one thousand millions only). Discount on Commercial papers is amortized over the tenor of the underlying instrument. The commercial papers were listed on BSE and matured and repaid on 20 March 2023.

Note 2 On 19 December 2023, Mindspace Business Parks REIT issued 3,000 Commercial Papers with a face value of Rs. 5,00,000 (Rupees five lakks only) each, at a discount of 8.0% per annum to the face value. The discounted amount raised by the REIT through the commercial paper was Rs. 1,446,117,000 (Rupees one billion four hundred forty-six million one hundred seventeen thousand only) and the value payable on maturity is Rs. 1,500,000,000 (Rupees one billion five hundred million only). Discount on Commercial papers is amortized over the tenor of the underlying instrument. The commercial papers are listed on BSE and shall mature on 06 June 2024.

18 Trade payables

Particulars	As at	As at
	31 March 2024	31 March 2023
Trade payables		
- Total outstanding dues to micro and small enterprises	2	1
- Total outstanding dues other than micro and small enterprises	13	16
Total	15	17

19 Other financial liabilities (Current)

Particulars	As at	As at
	31 March 2024	31 March 2023
Interest accrued but not due on debentures	830	3
Interest accrued and due on others	0	0
Unpaid Distributions	0	0
Other liabilities	-	
- to related party (refer Note29)	28	26
- to others	2	*
Total	860	29

Other current liabilities

o their duri duri duri duri duri duri duri du		
Particulars	As at	As at
	31 March 2024	31 March 2023
Statutory dues	7	7
Total	7	7

21 Current tax liabilities

Culterit tax liabilities		
Particulars	As at	As at
	31 March 2024	31 March 2023
Provision for Income Tax (Net of Advance Tax)	0	2
Total	0	2





RN:IN/REIT/19-20/003

Notes to the Condensed Standalone Financial Statements (all amounts are in Rs. millions unless otherwise stated)

2,117 For the year ended 31 March 2023 3,443 For the year ended 31 March 2024 1,191 For the half year ended For the half year ended 31 March 2023 1,594 30 September 2023 (Unaudited) 1,849 For the half year ended 31 March 2024 607 For the quarter ended 31 March 2023 (Unaudited) 332 332 For the quarter ended For the quarter ended 31 December 2023 (Unaudited) 914 31 March 2024 (Unaudited) - on loans given to SPVs (refer Note29) Total 22 Interest income Particulars

Particulars	For the quarter ended For the quarter ended	For the quarter ended	For the quarter ended	For the half year ended	For the half year ended	For the half year ended For the half year ended	For the year ended	For the year ended
	31 March 2024	31 December 2023	31 March 2023	31 March 2024	30 September 2023	31 March 2023	31 March 2024	31 March 2023
	(Unaudited)	(Unaudited)	(Unaudited)	(Unaudited)	(Unaudited)	(Unaudited)	(Audited)	(Audited)
Guarantee commission fees	m	2	m	3	2	7	7	16
Gain on redemption of mutual fund units	4	2	9	9	10	12	16	21
Total	7	4	6	12	12	19	23	37
24 Other expenses								
Particulars	For the quarter anded For the quarter anded	For the quarter ended	For the quarter anded	For the half year ended	Cor the half was a conde	Ear the half was conded - Ear the half was noticed - Ear the man saided	Andreas section of the second	Lobour source office of

Particulars	For the quarter ended	For the quarter ended For the quarter ended	For the quarter ended	For the half year ended	For the half year ended For the half year ended	For the half year ended	For the year ended	For the year ended
	31 March 2024	31 December 2023	31 March 2023	31 March 2024	30 September 2023	31 March 2023	31 March 2024	31 March 2023
Bank charges	0		0	0	0	0	O Mannau	(manual)
Filing and stamping fees	•	4	4	80	11	80	19	21
Travelling and conveyance	2	(0)	0	2	н	0	8	_
Printing and stationery		1	6	c	0	ř	0	•
Marketing and advertisement expenses		1	0	2	m	0	5	
Membership & subscription charges	-	5	((3) (*)	9	•		9	•
Foreign Exchange Loss	0	0	200	0	0	0	0	
Miscellaneous expenses	2	1		m	m	4	9	
Total	10	11	7	21	11	12	39	25

Particulars	For the quarter ended For the quarter ended	For the quarter ended	For the quarter ended	For the half year ended	For the half year ended	For the half year ended For the half year ended	For the year ended	For the year ended
	31 March 2024	31 March 2024 31 December 2023	31 March 2023	31 March 2024	30 September 2023	31 March 2023	31 March 2024	31 March 2023
	(Unaudited)	(Unaudited)	(Unaudited)	(Unaudited)	(Unaudited)	(Unaudited)	(Audited)	(Audited)
Interest expense on external debts (refer Note 15	616	615	334	1,230	982	6E9	2,213	1,135
and 17)								
Guarantee commission charges	2	2		4	40	2	a	
Total	618	617	335	1,235	987	641	2.222	1.139

Particulars	For the quarter ended	or the quarter ended For the quarter ended	For the quarter ended	For the half year ended	For the half year ended	For the half year ended	For the year ended	For the year ended
	31 March 2024	31 December 2023	31 March 2023	31 March 2024	30 September 2023	31 March 2023	31 March 2024	31 March 2023
	(Unaudited)	(Unaudited)	(Unaudited)	(Unaudited)	(Unaudited)	(Unaudited)	(Audited)	(Audited)
Current tax	2	2	4	4	4	8	80	18
Total	2	2	4	4	4	00	60	18

27 Earnings Per Unit (EPU)

Basic FU amounts are calculated by dividing the profit for the period attributable to unit holders by the weighted average number of units outstanding the period. Diluted EPU amounts are calculated by dividing the profit attributable to unit holders by the weighted average number of units that would be issued on conversion of all the dilutive potential units into unit capital.





RN:IN/REIT/19-20/003
Notes to the Condensed Standalone Financial Statements (all amounts are in Rs. millions unless otherwise stated)

The following reflects the profit and unit data used in the basic and diluted EPU computation	ed in the basic and diluted	l EPU computation						
Particulars	For the quarter ended	For the quarter ended For the quarter ended	For the quarter ended	For the half year ended	For the half year ended	For the half year ended For the half year ended	For the year ended	For the year ended
	31 March 2024	31 December 2023	31 March 2023	31 March 2024	30 September 2023	m	31 March 2024	31 March 2023
	(Unaudited)	(Unaudited)	(Unaudited)	(Unaudited)	(Unaudited)	(Unaudited)	(Audited)	(Audited)
Profit after tax for calculating basic and diluted	2,889	2,924	2,947	5,813	5,799		11,612	11,491
EPU								
Weighted average number of Units (Nos)	59,30,18,182	59,30,18,182	59,30,18,182	59,30,18,182	59,30,18,182	59,30,18,182	59,30,18,182	59,30,18,182
Basic (Rupees/unit)(Not annualised)	4.87	4.93	4.97	9.80	9.78	9.88	19.58	19.38
Diluted (Runees/unit)(Not annualised)*	4.87	4.93	4.97	9.80	9.78	88.6	19.58	19.38

*Mindspace REIT does not have any outstanding dilutive units

28 Management Fees

REIT Management Fees

Pursuant to the investment Management dated 21 November 2019, the Manager is entitled to fees @ 0.5% of REIT Net Distributable Cash Flows which shall be payable either in cash or in units or a combination of both, at the discretion of the Management fees (including GST) accrued for the quarter and year ended 31 March 2024 are Rs. 17 million and Rs. 68 million respectively and for the quarter and year ended 31 March 2023 are Rs. 17 million and Rs. 67 million respectively. There are no changes during the period/year in the methodology for computation of fees paid to the Manager.







RN:IN/REIT/19-20/003
Notes to the Condensed Standalone Financial Statements (all amounts in Rs. millions unless otherwise stated)

- Related party disclosures
- Parties to Mindspace REIT as at 31 March 2024

SI. No.	Particulars	Name of Entities	Promoters/Partners*	Directors
			Axis Bank Limited	Ms. Deepa Rath
1	Trustee	Axis Trustee Services Limited	(Refer note below)	Mr. Rajesh Kumar Dahiya til January 15, 2024 Mr. Ganesh Sankaran til January 15, 2024 Mr. Sumit Bali w.e.f, January 16, 2024 Mr. Prashant Joshi w.e.f. January 16, 2024
		Ý		
2	Manager	K Raheja Corp Investment Managers Private Limited (formerly known as K Raheja Corp Investment Managers LLP) (Refer note 35)	Mr. Ravi C. Raheja Mr. Neel C _. Raheja	Mr. Ravi C. Raheja w.e.f. July 7, 2023 Mr. Neel C. Raheja w.e.f. July 7, 2023 Mr. Deepak Ghaisas w.e.f. July 11, 2023 Mr. Bobby Parikh w.e.f. July 11, 2023 Ms, Manisha Girotra w.e.f. July 11, 2023 Mr. Manish Kejriwal w.e.f. July 11, 2023 Mr. Vinod Rohira w.e.f. September 1, 2023
3	Sponsors	Anbee Constructions LLP	Mr. Ravi C. Raheja Mr. Neel C. Raheja Mr. Chandru L. Raheja Mrs. Jyoti C. Raheja Ms. Sumati Raheja	-
4		Cape Trading LLP	Mr., Ravi C., Raheja Mr. Neel C. Raheja Mr. Chandru L. Raheja Mrs. Jyoti C. Raheja	
5		Mr. Chandru L. Raheja	2	=
6	Sponsors Group	Mr. Ravi C. Raheja		<u> </u>
7		Mr. Neel C. Raheja		E
8		Mrs. Jyoti C. Raheja	8	•
9		Ms. Sumati Raheja		£
10		Capstan Trading LLP	Mr. Ravi C. Raheja Mr. Neel C. Raheja Mr. Chandru L. Raheja Mrs. Jyoti C. Raheja	
11		Casa Maria Properties LLP	Mr. Ravi C. Raheja Mr. Neel C. Raheja Mr. Chandru L. Raheja Mrs. Jyoti C. Raheja	
12		Raghukool Estate Developement LLP	Mr. Ravi C. Raheja Mr. Neel C. Raheja Mr. Chandru L. Raheja Mrs. Jyoti C. Raheja	
13		Palm Shelter Estate Development LLP	Mr. Ravi C. Raheja Mr. Neel C. Raheja Mr. Chandru L. Raheja Mrs. Jyoti C. Raheja	e .





RN:IN/REIT/19-20/003

Notes to the Condensed Standalone Financial Statements (all amounts in Rs. millions unless otherwise stated)

r			Mr. Chandry I. Dahoia lointly with	Ravi C. Raheja
			Mr. Chandru L. Raheja Jointly with Mrs. Jyoti C. Raheja	Neel C. Raheja
			Innersyon of Huneya	Ramesh Valecha
			Mrs. Jyoti C. Raheja Jointly with	Ramesh Ranganthan
			Mr. Chandru L. Raheja	Sunil Hingoranî
		,		
			Mr. Ravi C. Raheja Jointly with	
			Mr. Chandru L. Raheja Jointly with Mrs. Jyoti C. Raheja	
			IVIIS. Jyou C. Kaneja	
			Mr. Neel C. Raheja Jointly with	
			Mr. Chandru L. Raheja Jointly with	
14	Sponsors Group	K. Raheja Corp Pvt. Ltd.	Mrs. Jyoti C. Raheja	
			Anbee Constructions LLP	
			Cape Trading LLP	
			Capstan Trading LLP	
			Casa Maria Properties LLP	
			Raghukool Estate Developement LLP	
			Palm Shelter Estate Development LLP	
			Mr. Neel C. Raheja Jointly with	
			Mr. Ramesh M. Valecha	
-			Chandru L. Raheja	
			Jyoti C. Raheja	
			Ivory Properties & Hotels Pvt Ltd	
			Ravi C. Raheja	
15		Ivory Property Trust	Neel C. Raheja	
			(all are trustees)	
				1
	Sponsors Group		Mr. Ravi C. Raheja Jointly with	Ravi C. Raheja
			Mr. Chandru L. Raheja Jointly with	Neel C. Raheja
			Mrs. Jyoti C. Raheja	Ramesh Valecha
			Mr. Neel C. Raheja Jointly with	Ramesh Ranganthan
4.		Conovt Hardwaro & Barks Brigato Ltd	Mr. Chandru L. Raheja Jointly with	
16		Genext Hardware & Parks Private Ltd.	Mrs. Jyoti C. Raheja	
			Chandru L. Raheja jointly with Jyoti C.	
			Raheja, on behalf of the beneficiaries of	
			Ivory Property Trust.	
		1 Average Proportion and Tradica / India / Prints		
		Avacado Properties and Trading (India) Private Limited		
		2. Gigaplex Estate Private Limited		
		3. Horizon Properties Private Limited		
17	Names of SPVs / subsidiaries	KRC Infrastructure and Projects Private Limited		
1 1	, turnes of all 13 / substantiales			
		5. Intime Properties Limited		
	-	Sundew Properties Limited K. Raheja IT Park (Hyderabad) Limited		
		8. Mindspace Business Parks Private Limited.		
		·		





RN:IN/REIT/19-20/003

Notes to the Condensed Standalone Financial Statements (all amounts in Rs. millions unless otherwise stated)

18	Managerial Personnel of the Manager (K Raheja Corp Investment	Board of Directors Mr. Deepak Ghaisas (Independent Member) Ms. Manisha Girotra (Independent Member) Mr. Bobby Parikh (Independent Member) Mr. Manish Kejriwal (Independent Member) Mr. Ravi C. Raheja (Non Executive Non Independent Member) Mr. Neel C. Raheja (Non Executive Non Independent Member) Mr. Vinod Rohira (Non Executive Non Independent Member) Mr. Vinod Rohira (Non Executive Non Independent Member) w.e.f. September 1, 2023 Key Managerial Personnel Mr. Ramesh Nair (Chief Executive Officer) w.e.f. September 1, 2023 Mr. Vinod Rohira (Chief Executive Officer) resigned w.e.f August 31, 2023 Ms. Preeti Chheda (Chief Financial Officer)	
19	Entities controlled/jointly controlled by members of the Board of Directors/Key Managerial Personnel of the Manager	Brookfields Agro & Development Private Limited Grange Hotels And Properties Private Limited Immense Properties Private Limited Novel Properties Private Limited Pact Real Estate Private Limited Paradigm Logistics & Distribution Private Limited Aqualine Real Estate Private Limited K Raheja Corp Real Estate Private Limited (Formerly known as "Feat Properties Private Limited") (till 8th August 2023) Carin Properties Private Limited Asterope Properties Private Limited Content Properties Private Limited Sundew Real Estate Private Limited Gencoval Stretagic Services Private Limited Stemade Biotech Private Limited Hariom Infrafacilities Services Private Limited K. Raheja Corp Advisory Services (Cyprus) Private	
		Limited Convex Properties Private Limited M/s Bobby Parikh & Associates	

Note:

Axis Bank Limited, being a promoter of Axis Trustee Services Limited ("Trustee"), trustee to Mindspace Business Parks REIT, also a Debenture Trustee regulated by SEBI, is considered as a related party of Mindspace REIT in line with the SEBI REIT Regulations based on recent directions from SEBI dated 12 June 2023.





Mindspace Business Park REIT RN:II/REI713-20/003 Notes to the Condensed Standalone Financial Statements (all amounts are in Rs. millions unless otherwise stated)

29 Related party disclosures

B Transaction with related parties during the Period/Year
The nature and volume of transactions of the company with the above related parties were as follows:

	For the quarter ended	For the quarter ended	For the quarter ended	For the half year ended	For the half year ended	For the half year ended	For the year ended	For the year ended
Particualrs	31 March 2024	31 December 2023	31 March 2023	31 March 2024	30 September 2023	31 March 2023	31 March 2024	31 March 2023
	(Unaudited)	(Unaudited)	(Unaudited)	(Unaudited)	(Unaudited)	(Unaudited)	(Audited)	(Audited)
Unsecured loans given to								
Avacado Properties & Trading (India) Private Limited	400	240	100		730	275	1,370	2,485
Gigaplex Estate Private Limited	1,404	1,680			5,294		8,378	18,950
Horizonview Properties Private Limited	210	920			2,880		7,040	2,328
Sundew Properties Limited	1,270	640			1,050		2,960	5,125
KRC Infrastructure & Projects Private Limited	3,600	1,910			5,855	1	11,365	14,167
Mindspace Business Park Private Limited	3,000	1,976	2	4,976	4,410	m	9,386	5,690
K. Raheja IT Park (Hyderabad) Limited	1,300	1,350	250	2,650	2,720	059	5,370	1,870
Offisecured roans repain by								1 1
Avacado Properties & Trading (India) Private Limited	1/0	170	130		1,430			5,135
Gigaplex Estate Private Limited	1,180				1,270	2,830		12,445
Horizonview Properties Private Limited	1,230				2,680			2,680
Sundew Properties Limited	006	099		1,560	2,910		4,470	3,510
KRC Infrastructure & Projects Private Limited	3,190	2,250		5,440	3,380	7,360	8,820	9,170
Mindspace Business Park Private Limited	1,600	1,730		3,330	3,575		906'9	9,985
K. Raheja IT Park (Hyderabad) Limited	430	2,680	1,340	3,110	569	1,660	3,805	2,100
Investment in equity shares								
Horizonview Properties Private Limited	1,000			1,000	<u> </u>		1,000	•
Trustee fee expenses Axis Trustee Services Limited	e	1	<i>a</i>	2	1	н	2	2
Rank Charges								
Axis Bank Limited	0	•		0	0	0	0	0
Dividend Income								
Avacado Properties & Trading (India) Private Limited	250			200	712			1,618
Sundew Properties Limited	757		629					2,047
Mindspace Business Park Private Limited	1,050				1,200			2,565
K. Ruheja IT Park (Hyderabad) Limited	222	312	1,068			г	. 2	3,204
Intime properties Limited	267			534		552	979	1,228
KRC Infrastructure & Projects Private Limited	100			200	150	AI.	320	
Interest Income**								
Avacado Properties & Trading (India) Private Limited	15							126
Gigaplex Estate Private Limited	366		218		059		4	269
Horizonview Properties Private Limited	166							386
Sundew Properties Limited	21							159
KRC Infrastructure & Projects Private Limited	239					2		455
Mindspace Business Park Private Limited	87	82	51	169		96	283	223
K. Raheja IT Park (Hyderabad) Limited	92				48		INI	18/
					(





Mindspace Business Park REIT
RN:IN/REIT/19-20/003
Notes to the Condensed Standalone Financial Statements
(all amounts are in Rs. millions unless otherwise stated)

29 Related party disclosures

B Transaction with related parties during the Period/Year
The nature and volume of transactions of the company with the above related parties were as follows:

	For the quarter ended	For the quarter ended	For the quarter ended	For the half year ended	For the half year ended	For the half year ended	For the year ended	For the year ended
Calendary Condition	(patipireuli)	(Unaudited)	(linaudited)	(Unandited)	(Upandited)	(Unaudited)	(Audited)	(Audited)
	(2)	(1000)	(2)	in the second			farment	
Reimbursement of Expenses K Raheja Corp Investment Managers Private Limited*	Ę.		1	2	Ö	·v	2	23
Investment Management Fees K Raheja Corp Investment Managers Private Limited	71	71	71	34	34	in in	89	29
Legal & Professional Fee M/s Bobby Parikh & Associates	0		۰	0		2	0	2
Guarantee commission fees from SPV Horizonview Properties Private Limited Sundew Properties Limited KRC Infrastructure & Projects Private Limited Mindspace Business Park Private Limited	(0)	1 3/13	1000	1 3 3 0 1	1 0 0	1 9 0 1	e no	1 4 7 7 9
Guarantee commision fees to SPV Gigaplex Estate Private Limited Sundew Properties Limited Mindspace Business Park Private Limited Intime properties Limited K. Raheja IT Park (Hyderabad) Limited	* * 0 * *	* * 3 ' 6	2	* * 3 9	100	(2)	* * 6 * 7	(S) S & E & P
Distribution paid to Sponsors, Sponsors Group, Board of directors and key Managerial Personnel Anbee Constructions LIP Cape Trading LIP Raw Chandru Raheja Neel Chandru Raheja Neel Chandru Raheja Neel Chandru Raheja Jyoti Chandru Raheja LILP Capstan Trading LILP Capstan Handward And Paris Private LICP Genext Handward And Paris Private LICP Genext Handward And Paris Private LICP Clandru Lachmandas Raheja (Private LICP Clandru Lachmandas Raheja (Private LICP Clandru Lachmandas Raheja (Private LICP Clandru Lachmandas Raheja Parish Nir Bobby Kanubhai Parish	170 170 16 17 17 17 17 18 18 18 18 18 19 10 10 10 10 10 10 10 10 10 10 10 10 10	# H ¹¹ H Z H Z H H	17 1 1 1 1 1 1 1 1 1 1 1 1 1 1 1 1 1 1	340 340 33 33 340 340 111 114 114 114 114 114 114 114 114 1	340 340 29 111 143 143 143 143 143 143 143 143 143	338 338 26 105 142 392 400 400 209 209 209 209 209 209 209 209 209 2	680 680 627 224 285 899 899 899 899 806 806 806 703 703 71	669 669 511 2117 777 733 433 693 159
Mr. Manish Kejriwal Mr. Vinod Rohira	H 0 6			0			11 0	п п
Mr. Ramesh Nair				Viol				





Mindspace Business Park REIT RN:IN/REIT/19-20/003 Notes to the Condensed Standalone Financial Statements (all amounts are in Rs. millions unless otherwise stated)

29 Related party disclosures

9 rensection with related parties during the Period/Year The nature and volume of transactions of the company with the above related parties were as follows:

	For the quarter ended	For the quarter ended	For the quarter ended	For the half year ended	For the half year ended	For the half year ended	For the year ended	For the year ended
Particualrs	31 March 2024	31 December 2023	31 March 2023	31 March 2024	30 September 2023	31 March 2023	31 March 2024	31 March 2023
	(Unaudited)	(Unaudited)	(Unaudited)	(Unaudited)	(Unaudited)	(Unaudited)	(Audited)	(Audited)
Non cash transactions								0001
Corporate Guarantee extended to Mindspace Business			20				•	4,900
Park Private Limited towards Bonds Issued			2770,004					A Particular of
Corporate Guarantee extended to Mindspace Business			2,000	17:	51	2,000		2,000
Park Private Limited towards Loan taken								
Corporate Guarantee extended by Sundew Properties					(4)			2,000
Limited towards Debentures issued								
Corporate Guarantee extended by Intime Properties			5,500	*	**	5,500	•	8,500
Limited towards Debentures issued								
Corporate Guarantee extended to KRC Infrastructure and		2,100	2,440	2,100	9	2,440	2,100	2,440
Projects Private Limited towards Loan taken								
Corporate Guarantee extended by Mindspace Business	3,400		3.	3,400	2,000		8,400	
Park Private Limited towards Debenture Issued								
Corporate Guarantee extended by K. Raheja IT Park		4.		35	5,000		2,000	
(Hyderabad) Limited towards Debenture Issued								
			_	_				
*Includes fees paid to M/s Bobby Parikh & Associates amounting to Rs. 0 million for the quarter	ng to Rs. 0 million for the qu	arter ended 31 March 2024,	Rs. Nil for the quarter ended	l 31 December 2023, Rs. 0 mi	llion for the quarter ended 3	r ended 31 March 2024, Rs. Nil for the quarter ended 31 December 2023, Rs. 0 million for the quarter ended 31 March 2024, Rs. 0 million for the half year ended 31 March 2024, Rs. Nil for the	for the half year ended 31 M	arch 2024, Rs. Nil for the
half year ended 30 September 2023, Rs. 2 million for the half year ended 31 March 2023, Rs. 0 million for the year ended 31 March 2024 and Rs. 2 million for the year ended 31 March 2023	ear ended 31 March 2023, F	is. 0 million for the year ende	ed 31 March 2024 and Rs. 2 r	nillion for the year ended 31	March 2023,			
**after ind AS Adjustments								







RN:IN/REIT/19-20/003

Notes to the Condensed Standalone Financial Statements (all amounts are in Rs. millions unless otherwise stated)

29 Related party disclosures

C Closing Balances

	As at	As at
Particualrs	31 March 2024	31 March 2023
Unsecured loan receivable (non-current)		
Avacado Properties & Trading (India) Private Limited	893	793
Gigaplex Estate Private Limited	12,393	11,983
Horizonview Properties Private Limited	3,813	4,490
Sundew Properties Limited	845	2,195
KRC Infrastructure & Projects Private Limited	9,692	7,857
Mindspace Business Park Private Limited	3,860	2,44
K. Raheja IT Park (Hyderabad) Limited	1,441	116
Unsecured loan receivable (current)		
Avacado Properties & Trading (India) Private Limited		450
Gigaplex Estate Private Limited	5,018	800
Horizonview Properties Private Limited	3,477	200
Sundew Properties Limited	10	170
KRC Infrastructure & Projects Private Limited	1,070	360
Mindspace Business Park Private Limited	1,066	
K. Raheja IT Park (Hyderabad) Limited	240	
Investment in equity share of SPVs		
Avacado Properties & Trading (India) Private Limited	9,482	9,48
Gigaplex Estate Private Limited	13,121	13,12
Horizonview Properties Private Limited	1,000	1
Sundew Properties Limited	33,722	33,72
KRC Infrastructure & Projects Private Limited	6,868	6,86
Mindspace Business Park Private Limited	48,814	48,81
K. Raheja IT Park (Hyderabad) Limited	25,618	25,61
Intime properties Limited	15,478	15,47
Interest receivable (non-current)*		_
Gigaplex Estate Private Limited	1	9
Horizonview Properties Private Limited	1	21
Sundew Properties Limited	Ī	18
KRC Infrastructure & Projects Private Limited		10
Mindspace Business Park Private Limited	1	9
K. Raheja IT Park (Hyderabad) Limited	Ī	2
Interest receivable (current)*		8
Avacado Properties & Trading (India) Private Limited		
Gigaplex Estate Private Limited	301	
Horizonview Properties Private Limited	80	
Sundew Properties Limited	204	
KRC Infrastructure & Projects Private Limited	177	
Mindspace Business Park Private Limited	126	
K. Raheja IT Park (Hyderabad) Limited	38	







RN:IN/REIT/19-20/003

Notes to the Condensed Standalone Financial Statements (all amounts are in Rs. millions unless otherwise stated)

29 Related party disclosures

C Closing Balances

Guarantee commision fees receivable (non-current) Gigaplex Estate Private Limited		
Ginaniay Estate Private Limited		
	î	
Horizonview Properties Private Limited	-	
Sundew Properties Limited	1	
KRC Infrastructure & Projects Private Limited	1	13
Mindspace Business Park Private Limited	•	9
Guarantee commision fees receivable (current)	224	
Horizonview Properties Private Limited	(0)	10
Sundew Properties Limited	a	
KRC Infrastructure & Projects Private Limited	4	3
Mindspace Business Park Private Limited	0	25
Other Financial Liabilities (non-current other payables)		
Gigaplex Estate Private Limited	·	5
Sundew Properties Limited	4	10
Mindspace Business Park Private Limited	9	2
K. Raheja IT Park (Hyderabad) Limited	7	13
Intime properties Limited	5	92
Other Financial Liabilities (current other liabilities)		
Gigaplex Estate Private Limited	5	(2
Sundew Properties Limited	6	-
Mindspace Business Park Private Limited	(0)	
Intime properties Limited	-	5
K Raheja Corp Investment Managers Private Limited	17	18
Co-Sponsor Initial Corpus		
Anbee Constructions LLP	o	Ċ
Cape Trading LLP	0	3
Current Account		
Axis Bank Limited	3,038	2,984
Dividend Account		
Axis Bank Limited	0	C
Corporate guarantees outstanding		
Horizonview Properties Private Limited	3	1,17
Sundew Properties Limited	4,000	4,000
KRC Infrastructure & Projects Private Limited	8,772	5,85
Mindspace Business Park Private Limited	1,706	5,400





RN:IN/REIT/19-20/003

Notes to the Condensed Standalone Financial Statements (all amounts are in Rs. millions unless otherwise stated)

29 Related party disclosures

C Closing Balances

8,750	8,750
9,150	2,750
5,000	5,000
5,500	5,500
5,000	





RN:IN/REIT/19-20/003

Notes to the Condensed Standalone Financial Statements (all amounts are in Rs. millions unless otherwise stated)

30 Commitments and contingencies

a) Contingent Liabilities

Mindspace REIT has provided corporate guarantees for loans availed by KRC Infra, MBPPL and Sundew and the outstanding guarantee is Rs. 14,478 million (31 March 2023 Rs. 16,434 million)

There are no commitments as at March 31, 2024 and March 31, 2023 b) Commitments

Financial instrunents
 The carrying value and fair value of financial instruments by categories are as below:

Particulars	Carrying value	Carrying value
	31 March 2024	31 March 2023
Financial assets		
Fair value through profit and loss	38	
Fair value through other comprehensive income	ii.	ķ
Measured at amortised cost		
Loans (Non current)	32,937	29,879
Loans (current)	10,881	1,980
Cash and cash equivalents	3,038	2,984
Other financial assets	933	895
Total Assets	47,789	35,411
Financial liabilities		
Fair value through profit and loss	*	*
Fair value through other comprehensive income	<i>∰</i>	Ĭši
Measured at amortised cost		
Borrowings (Non Current)	23,805	19,892
Borrowings (Current)	10,931	1,996
Other Financial Liabilities	885	92
Trade Payables	15	17
Total liabilities	35,636	22,474

The management considers that the carrying amounts of above financial assets and financial liabilities approximate their fair values.

(b) Measurement of fair values

The section explains the judgement and estimates made in determining the fair values of the financial instruments that are: a) recognised and measured at fair value

b) measured at amortised cost and for which fair values are disclosed in the Condensed Standalone financial statements,

To provide an indication about the reliability of the inputs used in determining fair value, Mindspace REIT has classified its financial instruments into the three levels prescribed under the accounting standard. An explanation of each level is mentioned below:

Fair value hierarchy

Level 1 - Quoted prices (unadjusted) in active markets for identical assets or liabilities.

Level 2 - Inputs other than quoted prices included within Level 1 that are observable for the asset or liability, either directly (i.e. as prices) or indirectly (i.e. derived from prices).

Level 3 - Inputs for the assets or liabilities that are not based on observable market data (unobservable inputs).

(c) Transfers between Level 1, Level 2 and Level 3

There were no transfers between Level 1, Level 2 or Level 3 during the year ended 31 March 2024 and 31 March 2023,





ells

Mindspace Business Park REIT
RN:IN/REIT/19-20/003
Notes to the Condensed Standalone Financial Statements (all amounts are in Rs. millions unless otherwise stated)

(d) Determination of fair values

Fair values of financial assets and liabilities have been determined for measurement and/or disclosure purposes based on the following methods. When applicable, further information about the assumptions made in determining fair values is disclosed in the notes specific to that asset or liability.

i) The fair value of mutual funds are based on price quotations at reporting date.

ii) The fair values of other current financial assets and financial liabilities are considered to be equivalent to their carrying values.

iii) The fair values of borrowings at fixed rates are considered to be equivalent to present value of the future contracted cashflows discounted at the current market rate.

32 Segment Reporting
Mindspace REIT does not have any reportable operating segments as at 31st March 2024 and 31st March 2023 and hence, disclosure under Ind AS 108, operating segments has not been provided in the Standalone financial statements.

33 Initial Disclosure to be made by an entity identified as a Large Corporate (Annexure A)

0.000		
Sr. No.	Particulars	Details
1	Name of the entity	Windspace Business Parks REIT (acting through its Manager, K Raheja Corp Investment Managers LLP)
2	CIN / SEBI Registration No.	CIN - Not applicable SEBI Registration No IN/REIT/19-20/0003
m	Outstanding borrowing of the entity as on 31 March, 2024	Rs. 34,736 million Outstanding borrowing of the entity as on 31 March, 2024 (Rs. Thirty Four Thousand Seven Hundred and Thirty Six million only)
4	Highest Credit Rating During the previous FY along with name of the Credit Rating Agency	For Issuer: CRISIL AAA/Stable, [ICRA] AAA (Stable) [ICRA] AAA (Stable) [Stable] (Stable) For Market Linked Debentures: CRISIL AAA/Stable
v	Name of Stock Exchange in which the fine shall be paid, in case of shortfall in the required borrowing under the framework	BSE Limited ("BSE")

We confirm that the Mindspace Business Parks REIT is a "Large Corporate" as per the applicability criteria given under the SEBI circular SEBI/HO/DDHS/CIR/P/2021/613 dated August 10, 2021.

Annual Disclosure to be made by an entity identified as a Large Corporate (Annexure B2)

1	Name of the Entity	Mindspace Business Parks REIT (acting through its Manager, K Raheja
		(Corp Investment Managers LLP)
2	CIN / SEBI Registration No.	CIN • Not applicable
		SEBI Registration No IN/REIT/19-20/0003
m	Report filed for FY:	2023-24





RN:IN/REIT/19-20/003

Notes to the Condensed Standalone Financial Statements (all amounts are in Rs. millions unless otherwise stated)

Details of the borrowings

Sr. No.	Particulars	As at 31 March 2024
res)	3-year block period (specify financial years)	FY 2023-24 FY 2024-25 FY 2025-26
=	Incremental borrowing done in FY (T). (a)	14,846
≣	Mandatory borrowing to be done through issuance of debt securities in FY (T) (b) = (25% of a)	3,712
Ĭv	Actual borrowings done through debt securities in FV (T) (c)	14,846
>	Shortfall in the borrowing through debt securities, if any, for FY (T-1) carried forward to FY (T). (d)	Nii
, iA	Quantum of (d), which has been met from (c)	Nii
NIV.	Shortfall, if any, in the mandatory borrowing through debt securities for FY (T) (after adjusting for any shortfall in borrowing for FY (T-1) which was carried forward to FY (T) (f)= (b)-[(c)-(e)] (if the calculated value is zero or negative, write "nil")	Ē

Details of perialty to be paid, if any, iii respect to previous proces		
Sr. No.	Particulars	As at 31 March 2024
TT.	3-year block period (specify financial years)	FY 2022-23 FY 2023-24 FY 2024-25
=	Amount of fine to be paid for the block, if applicable Fine = 0.2% of {(d)-(e)}#	Z

34 a) The figures for the quarter and half year ended 31 March 2024 are the derived figures between the audited figures in respect of the year ended 31 March 2024 and the published year-to-date figures upto period ended 31 December 2023 and 30 September 2023, which are subjected to limited review. b) The figures for the quarter and half year ended 31 March 2023 are the derived figures between the audited figures in respect of the year ended 31 March 2023 and the published year-to-date figures upto period ended 31 December 2022 and 30 September 2022, which are subjected to limited review.

c) The figures for the quarter ended 31 December 2023 are the derived figures between the figures in respect of the nine months ended 31 December 2023 and the figures for the half year ended 30 September 2023, which are subjected to limited review.







RN:IN/REIT/19-20/003

Notes to the Condensed Standalone Financial Statements (all amounts are in Rs. million unless otherwise stated)

37 In accordance with SEBI (LISTING OBLIGATIONS AND DISCLOSURE REQUIREMENTS) REGULATIONS, 2021 and Other requirements as per SEBI circular (No. SEBI/HO/DDHS/CIR/P/2018/71 dated 13 April

2018) for issuance of debt securities by Real Estate Investment Trusts (REITs) and Infrastructure Investment Trusts (InvIts)., Mindspace REIT has disclosed the following ratios:

stifes 31 March 2024 31 December 2023 31 March 2024 31 March 2023 31 March 2024 32.7 32.7 32.7 32.7 32.7 32.7 32.7 32.7 32.7 32.7 32.2 32.7 32.2				Quarter ended			For the half year ended		Year	Year ended
Security / Asset cover (NLO Series 1) [refer note alit) 2.56 2.88 2.27 2.28 2.27 2.28 2.27 2.28 2.27 2.28 2.27 2.28 2.27 2.28 2.41 2 2.50 2.27 2.28 2.41 2.50		Ratios	31 March 2024	31 December 2023	31 March 2023	31 March 2024	30 September 2023	31 March 2023	31 March 2024	31 March 2023
Security / Asset cover (NLO) Series 2) (refer note a (iii)) 2.27 2.27 2.41 2.41 2.41 2.42 2.44 2.44 2.44 2.45 2.44 2.44 2.44 2.44 2.44 2.44 2.44 2.44 2.45 2	в	Security / Asset cover (NCD Series 1) (refer note a(i))			2.56		2.57	2,56		2,56
Security / Asset cover (NCO Series 2) (refer note a(iii)) 2.57 2.17 2.16 2.2	Д	Security / Asset cover (MLD Series 2) (refer note a(ii))	2,27	72.27	2.28	2.27	2.27	2.28	2,27	2.28
Security / Asset cover (NCD Series 3) (refer note a (iv)) 2.22 2.17 2.16 2 Security / Asset cover (NCD Series 4) (refer note a (iv)) 2.57 2.57 2.50 2 Security / Asset cover (NCD Series 6) (refer note a (ivi)) 2.19 2.15 2.15 2 Security / Asset cover (NCD Series 6) (refer note a (ivi)) 2.28 2.16 2 2 Security / Asset cover (NCD Series 6) (refer note a (ivi)) 1.83 2.15 2.17 2 Security / Asset cover (NCD Series 8) (refer note a (ivi)) 1.83 2.16 2.13 0 Debt- equity -ratio (in times) (refer note b) 0.22 0.19 0.13 0 Debt- equity -ratio (in times) (refer note d) 5.68 5.74 9.80 5.60 Interest service coverage ratio (in times) (refer note d) 5.68 5.74 9.80 5.60 Outstanding redeemable preference shares (quantity and value) 5.68 5.74 9.80 5.47 Outstanding redeemable preference shares (quantity and value) 1.66,288 1.66,204 5.43 1.66,041 1.66,041 1.66,041 1.66,041 <td>ں</td> <td> Security / Asset cover (NCD Series 2) (refer note a(iii))</td> <td>2,55</td> <td>2,34</td> <td>2.41</td> <td>2.55</td> <td>2.42</td> <td>2.41</td> <td>2.55</td> <td>2.41</td>	ں	Security / Asset cover (NCD Series 2) (refer note a(iii))	2,55	2,34	2.41	2.55	2.42	2.41	2.55	2.41
Security / Asset cover (MICD Series 4) (refer note a(v)) 2.57 2.52 2.50 2.50 Security / Asset cover (MICD Series 6) (refer note a(vii)) 2.19 2.17 2.15 2.15 Security / Asset cover (MCD Series 6) (refer note a(vii)) 2.28 2.16 2.1 2.28 Security / Asset cover (NCD Series 8) (refer note a(vii)) 2.28 2.16 2.1 2.1 Security / Asset cover (NCD Series 8) (refer note a(vii)) 0.22 0.13 0.14 0.13 0.14 0.13	В	Security / Asset cover (NCD Series 3) (refer note a(iv))	2.22	2.17	2.16	2,22	2,16	2.16	22.2	2.16
Security / Asset cover (Mindspace REIT Green Bond 1) (refer note a) (will) 2.19 2.17 2.19	o	Security / Asset cover (NCD Series 4)(refer note a(v))	2.57	2.52	2.50	2,57	2.52	2,50	2.57	2.50
Security / Asset cover (NCD Series 6) (refer note a(vii)) 2.19 2.17 2 Security / Asset cover (NCD Series 7) (refer note a(vii)) 2.28 2.16 2 Security / Asset cover (NCD Series 8) (refer note a(vi)) 0.22 0.13 0.13 Debt-acquity ratio (in times) (refer note b) 5.68 5.74 9.80 5.80 Debt-acquity ratio (in times) (refer note b) 5.68 5.74 9.80 5.80 Interest service coverage ratio (in times) (refer note d) 5.68 5.74 9.80 5.80 Outstanding redeemable preference shares (quantity and value) 5.68 5.74 9.80 5.74 9.80 Outstanding redeemable preference shares (quantity and value) 5.68 5.74 9.80 5.74 9.80 5.74 9.80 5.74 9.80 5.74 9.80 5.74 9.80 5.74 9.80 5.74 9.80 5.74 9.80 5.74 9.80 5.74 9.80 5.74 9.80 5.74 9.80 5.74 9.80 5.74 9.80 5.74 9.80 5.74	-	rity / Asset cover (Mindspace REIT Green Bond 1) (refer not	2.19	2.15	2.15	2.19	2.15	2,15	2.19	2.15
Security / Asset cover (NCD Series 3) (refer note a(wii)) 2.28 2.16 2 Security / Asset cover (NCD Series 8) (refer note a(w)) 1.83 - 1.3 0 Debt-equity ratio (in times) (refer note c) 5.68 5.74 9.80 5 Debt service coverage ratio (in times) (refer note c) 5.68 5.74 9.80 5 Interest service coverage ratio (in times) (refer note c) 5.68 5.74 9.80 5 Outstanding redeemable preference shares (quantity and value) 5.68 5.74 9.80 5 Capital redemption reserve Capital redemption reserve (Amount in Rs. millions) 166.268 166.223 166.041 166.04 Net worth (Amount in Rs. millions) Net worth (Amount in Rs. millions) 1.28 2.924 2.947 5, Earnings per unit - Basic Earnings per unit - Basic Earnings per unit - Basic 1.26 2.93 4.97 6.66 6.98 7.93 1.05 1.26 2.94 2.94 1.05 1.05 1.05 1.05 1.05 1.05 1.05 1.05 1.05 1.05 <	040	Security / Asset cover (NCD Series 6) (refer note a(vii))	2.19	2.17		2.19	2.17		2.19	*
Security / Asset cover (NCD Series 8) (refer note alix) 1.83	ح	Security / Asset cover (NCD Series 7) (refer note a(viii))	2.28	2.16	*	2.28	2,16	1	2.28	14
Oebt-equity ratio (in times) (refer note b) 0.22 0.19 0.13 0 Debt service coverage ratio (in times) (refer note c) 5.68 5.74 9.80 5 Interest service coverage ratio (in times) (refer note d) 5.68 5.74 9.80 5 Outstanding redeemable preference shares (quantity and value) 5.68 5.74 9.80 5 Capital redemption reserve (Amount in Rs. millions) 166,288 166,223 166,041 166,041 Net worth (Amount in Rs. millions) 1,887 4,97 5 Net profit after tax (Amount in Rs. millions) 1,268 1,97 5 Learnings per unit - Basic 2,889 2,924 2,947 5 Earnings per unit - Basic 2,87 4,97 5 Current Ratio (in times) (refer note f) 1,26 2,43 1,27 Long term debt (non current) to working capital (in times) (refer note l) 0,18 0,18 0,19 Bad debts to account receivable ratio (in times) (refer note l) 0,18 0,16 0,10 Current liability ratio (in times) (refer note m)* 1,27 0,		Security / Asset cover (NCD Series 8) (refer note a(ix))	1.83	3.	3	1.83	K*)		1.83	
Debt service coverage ratio (in times) (refer note c) 5.68 5.74 9.80 5.50	,-	Debt-equity ratio (in times) (refer note b)	0.22	0.19		0.22	0.20	0,13	0.22	0.13
Interest service coverage ratio (in times) (refer note d)		Debt service coverage ratio (in times) (refer note c)	5.68	5.74	08.6	5.71	6.83	10.15	6.23	11.10
Outstanding redeemable preference shares (quantity and value) 6 Capital redemption reserve Capital redemption reserve Capital redemption reserve (Amount in Rs. millions) 166,268 Net workfulk Amount in Rs. millions) 166,041 Net profit after tax (Amount in Rs. millions) 2,889 Net profit after tax (Amount in Rs. millions) 4,87 Net profit after tax (Amount in Rs. millions) 4,87 Net profit after tax (Amount in Rs. millions) 4,87 Earnings per unit - Diluted 4,87 Current Ratio (in times) (refer note f) 1,26 Long term debt (non current) to working capital (in times) (refer note I) 0,38 Rad debts to account receivable ratio (in times) (refer note I) 0,38 Current liability ratio (in times) (refer note I) 0,18 Current liability ratio (in times) (refer note I) 0,18 Debtors Turnover (in times) (refer note I) 0,18 Inventory Turnover (in times) (refer note II) 0,18 Operating Margin (in Rs) (refer note II) 0,12 Operating Margin (in Rs) (refer note II) 0,18 Sector Specific equivalent ratio* 0,18	ᅩ	Interest service coverage ratio (in times) (refer note d)	2.68	5,74	08'6	5.71	6.83	10,15	6.23	11.10
Capital redemption reserve Capital redemption reserve Debenture redemption reserve (Amount in Rs. millions) 166,268 166,223 166,041	(()	Outstanding redeemable preference shares (quantity and value)	225	925	6	300	1 77	*T	*I	169
Debenture redemption reserve (Amount in Rs. millions) 166,268 166,223 166,041 166,041 Net worth (Amount in Rs. millions) 2,889 2,924 2,947 5,947 Ramings per unit - Basic 4,87 4,93 4,97 9 Earnings per unit - Basic 4,87 4,93 4,97 9 Current Ratio (in times) (refer note f) 1,26 1,26 2,43 1 Current Ratio (in times) (refer note f) 7,83 6,66 6,98 7 Bad debts to account receivable ratio (in times) (refer note f) 0,33 0,36 0,09 0 Current liability ratio (in times) (refer note k) 0,18 0,16 0,12 0 Debtors Turnover (in times) (refer note m)* 81% 84% 89% Net Profit Margin (in %) (refer note m)* 81% 84% 89% Sector Specific equivalent ratio* 81% 89% 889%	≘	Capital redemption reserve	9	9			শ্ৰ		1/0	394
Net worth (Amount in Rs. millions) 166,268 166,223 166,041 166, Net profit after tax (Amount in Rs. millions) 2,889 2,924 2,947 5, Earnings per unit - Basic 4,87 4,93 4,97 5 Earnings per unit - Diluted 1,26 1,26 1,26 2,43 1,00 Current Ratio (in times) (refer note f) 1,26 1,26 6,98 7 Long term debt (non current) to working capital (in times) (refer note l) 6,38 6,66 6,98 7 Current liability ratio (in times) (refer note l) 0,33 0,36 0,09 0 Current liability ratio (in times) (refer note l) 0,18 0,16 0,12 0 Debtors Turnover (in times) (refer note m)* 81,% 84,% 89,% Net Profit Margin (in %) (refer note m)* 81,% 84,% 89,% Sector Specific equivalent ratio* 1,00 1,00 1,00 1,00 1,00 Sector Specific equivalent ratio* 1,00 1,0	٤	Debenture redemption reserve (Amount in Rs. millions)		•		*				
Net profit after tax (Amount in Rs. millions) 2,947 5,5 Earnings per unit - Basic 4,97 4,93 4,97 5,5 Earnings per unit - Basic 4,87 4,93 4,97 5,5 Earnings per unit - Diluted 4,87 4,93 4,97 5,5 Current Ratio (in times) (refer note f) 1,26 1,26 2,43 1,5 Long term debt (non current) to working capital (in times) (refer note l) 5,8 6,66 6,98 7 Bad debts to account receivable ratio (in times) (refer note l) 5,8 6,97 7,83 6,66 6,98 7 Current liability ratio (in times) (refer note l) 0,33 0,36 0,09 0,00 Current liability ratio (in times) (refer note l) 0,18 0,16 0,12 0,00 Inventory Turnover (in times) (refer note m)* 81,98 89,98 Sector Specific equivalent ratio* 8,947 89,97 Sector Specific equivalent ratio* 1,93 1,94 1,97	c	Net worth (Amount in Rs. millions)	166,268	166,223	166,041	166,268	166,135	166,041	166,268	166,041
Earnings per unit - Basic 4.87 4.93 4.97 9 Earnings per unit - Diluted 4.87 4.93 4.97 9 Current Ratio (in times) (refer note f) 1.26 1.26 2.43 1 Long term debt (non current) to working capital (in times) (refer note l) 7.83 6.66 6.98 7 Bad debts to account receivable ratio (in times) (refer note l) 0.33 0.36 0.09 0 Current liability ratio (in times) (refer note l) 0.18 0.16 0.12 0 Debtors Turnover (in times) (refer note k) 1 0.12 0 Inventory Turnover (in times) (refer note m)* 81% 84% 89% Sector Specific equivalent ratio* 1 81% 89% 89%	o(i)	Net profit after tax (Amount in Rs. millions)	2,889	2,924		5,813	5,799	5,860	11,612	11,491
Earnings per unit - Diluted	o(ii)	Earnings per unit - Basic	4.87	4.93	4.97	08.6	72.6	9.88	19,58	19.38
Current Ratio (in times) (refer note f)	Ω,	Earnings per unit - Diluted	4.87	4,93	4.97	9.80	77.6	98.88	19.58	19.38
Long term debt (non current) to working capital (in times) (refer note h) Bad debts to account receivable ratio (in times) (refer note l) Current liability ratio (in times) (refer note l) Total debt to total assets (in times) (refer note l) Debtors Turnover (in times) (refer note k) Inventory Turnover (in times) (refer note m)* Operating Margin (in %) (refer note m)* Net Profit Margin (in %) (refer note n) * Sector Specific equivalent ratio* Sector Specific equivalent ratio*	ь	Current Ratio (in times) (refer note f)	1.26	1.26			1,42	2.43	1.26	2.43
Bad debts to account receivable ratio (in times) (refer note I) Current liability ratio (in times) (refer note I) 0.33 0.36 0.09 C Total debt to total assets (in times) (refer note I) Debtors Turnover (in times) (refer note Ik) Inventory Turnover* Operating Margin (in %) (refer note Im) * 81% 84% 89% Sector Specific equivalent ratio * Sector Spe	L	Long term debt (non current) to working capital (in times) (refernote h)	7.83	99'9			8.46	86'9	7.83	96.9
Current liability ratio (in times) (refer note i) 0.33 0.36 0.09 C Total debt to total assets (in times) (refer note k) 0.18 0.16 0.12 C Debtors Turnover (in times) (refer note k) 1 6 </td <td>v</td> <td>Bad debts to account receivable ratio (in times) (refer note I)</td> <td>*</td> <td>*</td> <td></td> <td>*</td> <td></td> <td>î</td> <td>Ē</td> <td>х</td>	v	Bad debts to account receivable ratio (in times) (refer note I)	*	*		*		î	Ē	х
Total debt to total assets (in times) (refer note j) 0.18 0.16 0.12 0.12	-	Current liability ratio (in times) (refer note i)	0.33	0.36			0.22	0.09	0.33	0.09
Debtors Turnover (in times) (refer note k) Inventory Turnover* Operating Margin (in %) (refer note m)* Net Profit Margin (in %) (refer note n) Sector Specific equivalent ratio*	5	Total debt to total assets (in times) (refer note j)	0.18	0.16		0.18	0.16	0.12	0.18	0.12
Inventory Turnover* Operating Margin (in %) (refer note m)* Net Profit Margin (in %) (refer note n)	>	Debtors Turnover (in times) (refer note k)	**	W.	W.	18	- 1	38	·	OΧ
Operating Margin (in %) (refer note m)* 81% 84% 89% Sector Specific equivalent ratio* . . .	W	Inventory Turnover*				43				(**)
oten) 81% 84% 89%	×	Operating Margin (in %) (refer note m)*	47	**		41	*	*	300	0
z Sector Specific equivalent ratio*	>	Net Profit Margin (in %) (refer note n)	81%				84%	%68	83%	%06
	Z	Sector Specific equivalent ratio*	16	4	14	141		(*)	(*)	(4)









RN:IN/REIT/19-20/003

Notes to the Condensed Standalone Financial Statements (all amounts are in Rs. million unless otherwise stated)

37 In accordance with SEBI (LISTING OBLIGATIONS AND DISCLOSURE REQUIREMENTS) REGULATIONS, 2021 and Other requirements as per SEBI circular (No. SEBI/HO/DDHS/DDHS/CIR/P/2018/71 dated 13 April

2018) for issuance of debt securities by Real Estate Investment Trusts (REITs) and Infrastructure Investment Trusts (InvITs)., Mindspace REIT has disclosed the following ratios:

Formulae for computation of ratios are as follows basis condensed standalone financial statements:

- a(i) Security / Asset cover ratio (NCD Series 1) = Lower of Fair value of the secured assets as computed by two independent valuers / (Outstanding principal amount of NCD Series 1 + Interest accrued thereon)
- a(ii) Security / Asset cover ratio (MLD Series 2) = Fair value of the secured assets as computed by independent valuer / (Outstanding principal amount of MLD Series 2 + Interest accrued thereon)
- a(iii) Security / Asset cover ratio (NCD Series 2) = Fair value of the secured assets as computed by independent valuers / (Outstanding principal amount of NCD Series 2 + Interest accrued thereon)
- a(iv) Security / Asset cover ratio (NCD Series 3) = Fair value of the secured assets as computed by independent valuers / (Outstanding principal amount of NCD Series 3 + Interest accrued thereon)
- a(v) Security / Asset cover ratio (NCD Series 4) = Fair value of the secured assets as computed by independent valuers / (Outstanding principal amount of NCD Series 4 + Interest accrued thereon)
- a(vi) Security / Asset cover ratio (Green Bond 1) = Fair value of the secured assets as computed by independent valuers / (Outstanding principal amount of Mindspace REIT Green Bond 1 + Interest accrued thereon)
- a(vi.) Security / Asset cover ratio (NCD Series 6) = Fair value of the secured assets as computed by independent valuers / (Outstanding principal amount of NCD Series 6 + Interest accrued thereon)
- a(viii) Security / Asset cover ratio (NCD Series 7) = Fair value of the secured assets as computed by independent valuers / (Outstanding principal amount of NCD Series 7 + Interest accrued thereon)
- a(ix) Security / Asset cover ratio (NCD Series 8) = Fair value of the secured assets as computed by independent valuers / (Outstanding principal amount of NCD Series 8 + Interest accrued thereon)
- b(i) Total Debt = Long term borrowings + Short term borrowings + Interest accrued on debts (current and non-current)
- b(ii) Debt Equity Ratio = Total Debt/Total Equity
- c) Debt Service Coverage Ratio = Earnings before interest {net of capitalization}, depreciation, exceptional items and tax / (Interest expenses {net of capitalization} + Principal repayments made during the period which excludes bullet and full repayment of external borrowings)
- d) Interest Service Coverage Ratio = Earnings before interest (net of capitalization), depreciation, exceptional items and tax / (Interest expense (net of capitalisation))
- e) Net worth = Corpus + Unit capital + Other equity
- f) Current ratio = Current assets/ Current liabilities
- g) Long term Debt = Long term borrowings (excluding current maturities of long term debt) + Interest accrued on debts (Non-current)
- h) Long term debt to working capital ratio = Long term debt/ working capital (i.e. Current assets less current liabilities)
- i) Current liability ratio = Current liabilities/ Total liabilities
- j) Total debt to total assets = Total debt/ Total assets
- k) Debtors Turnover = Revenue from operations (Annualised) / Average trade receivable
- Bad debts to account receivable ratio = Bad debts (including provision for doubtful debts) / Average trade receivable
- m) Mindspace REIT's income is earned from its investment in asset SPVs and classified as income from investment activity and therefore, operating margin ratio is not applicable and not disclosed
- n) Net profit margin = Profit after exceptional items and tax/ Total Income







Chartered Accountants
Lotus Corporate Park
1st Floor, Wing A-G
CTS No. 185/A, Jay Coach
Off Western Express Highway

Goregaon (East) Mumbai-400 063 Maharashtra, India

Tel: +91 22 6245 1000 Fax: +91 22 6245 1001

INDEPENDENT AUDITOR'S REPORT ON AUDIT OF ANNUAL CONDENSED CONSOLIDATED FINANCIAL STATEMENTS AND REVIEW OF QUARTERLY AND HALF YEARLY CONDENSED CONSOLIDATED FINANCIAL STATEMENTS

TO

THE BOARD OF DIRECTORS,

K. RAHEJA CORP INVESTMENT MANAGERS PRIVATE LIMITED (FORMERLY KNOWN AS K. RAHEJA CORP INVESTMENT MANAGERS LLP (THE "INVESTMENT MANAGER") (ACTING IN CAPACITY AS THE INVESTMENT MANAGER OF MINDSPACE BUSINESS PARKS REIT)

Opinion and Conclusion

We have:

- (a) audited the Condensed Consolidated Financial statements for the year ended March 31, 2024 which comprises of the following:
 - the Condensed Consolidated Balance Sheet as at 31 March 2024;
 - the Condensed Consolidated Statement of Profit and Loss (including Other Comprehensive Income) for the year ended 31 March 2024;
 - the Condensed Consolidated Statement of Cash Flows for the year ended 31 March 2024;
 - the Condensed Consolidated Statement of Changes in Unitholders' Equity for the year ended 31 March 2024;
 - the Consolidated Statement of Net Assets at fair value as at 31 March 2024;
 - the Consolidated Statement of Total Return at fair value for the year ended 31 March 2024;
 - the Statement of Net Distributable Cash Flow of the Mindspace Business Parks Real Estate Trust and each of the subsidiaries for the year ended 31 March 2024; and
 - summary of the material accounting policies and select explanatory notes
- (b) reviewed the Condensed Consolidated Financial Statements, which were subject to limited review by us, which comprise of the following for the quarter and half year ended 31 March 2024 (refer 'Other Matters' section below):
 - the Condensed Consolidated Statement of Profit and Loss (including Other Comprehensive Income) for the quarter and half year ended 31 March 2024;
 - the Condensed Consolidated Statement of Cash Flows for the quarter and half year ended 31 March 2024;
 - the Consolidated Statement of Total Return at fair value for the half year ended 31 March 2024;
 - the Statement of Net Distributable Cash Flow of the Mindspace Business Parks Real Estate Trust and each of the subsidiaries for the quarter and half year ended 31 March 2024; and
 - summary of the material accounting policies and select explanatory notes.

both included in the accompanying "Condensed Consolidated Financial Statements for the Quarter and Year Ended March 31, 2024" of **Mindspace Business Parks REIT** ("the REIT") and its Special Purpose Vehicles ("the SPVs") (the REIT and its SPVs together referred to as "the Mindspace Group"), ("the Condensed Consolidated Financial Statements") being submitted by the REIT pursuant to the requirements of Securities and Exchange Board of India (Real Estate Investment Trusts) Regulations, 2014 as amended from time to time including any guidelines and circulars issued thereunder read with SEBI Circular No. SEBI/HO/DDHS-PoD-2/P/CIR/2023/116 dated July 6, 2023 (the "REIT regulations") and Regulation 52 of the SEBI (Listing Obligations and Disclosure Requirements) Regulations, 2015, as amended ("the Listing Regulations").

negd, Office: One International Center, Tower 3, 32nd floor, Senapati Bapat Marg, Elphinstone Road (West), Mumbai-400 013, Maharashtra, India.
Deloute Haskins & Sells LLP is registered with Limited Liability having LLP identification No: AAB-8737



(a) Opinion on Annual Condensed Consolidated Financial Statements

In our opinion and to the best of our information and according to the explanations given to us, the Condensed Consolidated Financial Statements for the year ended March 31, 2024:

i. includes the financial information of the following entities:

S No.	Name of the entities
Α	Parent Entity
1	Mindspace Business Parks REIT
В	Subsidiaries/ Special purpose vehicles
1	Avacado Properties and Trading (India) Private Limited
2	Horizonview Properties Private Limited
3	KRC Infrastructure and Projects Private Limited
4	Gigaplex Estate Private Limited
5	Sundew Properties Limited
6	Intime Properties Limited
7	K. Raheja IT Park (Hyderabad) Limited
8	Mindspace Business Parks Private Limited

- ii. is presented in accordance with the requirements the REIT regulations and the Listing Regulations; and
- iii. gives a true and fair view in conformity with the Indian Accounting Standard 34 "Interim Financial Reporting" ("Ind AS 34") and other accounting principles generally accepted in India to the extent not inconsistent with the REIT Regulations of the state of affairs of the REIT as at 31 March 2024, its profit including other comprehensive income, its cash flows, net assets at fair value, total returns at fair value and net distributable cash flows and other financial information of the Group for the year then ended.

(b) Conclusion on Unaudited Condensed Consolidated Financial Statements for the quarter and half year ended March 31, 2024

With respect to the Condensed Consolidated Financial Statements for the quarter ended March 31, 2024, based on our review conducted and procedures performed as stated in paragraph (b) of Auditor's Responsibilities section below, nothing has come to our attention that causes us to believe that the Condensed Consolidated Financial Statements for the quarter and half year ended March 31, 2024, prepared in accordance with the REIT Regulations, the Indian Accounting Standard 34 and other accounting principles generally accepted in India, to the extent not inconsistent with the REIT Regulations, and has not disclosed the information required to be disclosed in terms of the REIT and Listing Regulations, including the manner in which it is to be disclosed, or that it contains any material misstatement.

Basis for Opinion on the Audited Condensed Consolidated Financial Statements for the year ended March 31, 2024

We conducted our audit in accordance with the Standards on Auditing ("SAs") issued by Institute of Chartered Accountants of India (the "ICAI"). Our responsibilities under those Standards are further described in paragraph (a) of Auditor's Responsibilities section below. We are independent of the Mindspace Group in accordance with the Code of Ethics issued by the ICAI together with the ethical requirements that are relevant to our audit of the Condensed Consolidated Financial Statements for the year ended March 31, 2024 and we have fulfilled our other ethical responsibilities in accordance with





these requirements and the ICAI's Code of Ethics. We believe that the audit evidence obtained by us is sufficient and appropriate to provide a basis for our audit opinion.

Emphasis of Matters

We draw attention to Note 40(5)(a) to the condensed Consolidated Financial Statements regarding freehold land and building thereon (Paradigm, Malad) held by special purpose vehicle, Avacado Properties and Trading (India) Private Limited which is presently under litigation. Pending the outcome of the proceedings and a final closure of the matter, no adjustments have been made in the Condensed Consolidated Financial Statements for the quarter and year ended March 31, 2024. Our opinion is not modified in respect of this matter.

We draw attention to Note 2 which describes the Basis of presentation of Condensed Consolidated Financial Statements and Note 19(a) which describes the presentation of "Unit Capital" as "Equity" instead of compound financial instrument to comply with the REIT Regulations. Our opinion is not modified in respect of this matter.

Management's Responsibilities for the Condensed Consolidated Financial Statements

The Condensed Consolidated Financial Statements is the responsibility of the Investment Manager and has been approved by them for the issuance. This responsibility includes the preparation and presentation of the Condensed Consolidated Financial Statements for the quarter and year ended March 31, 2024 that give a true and fair view of the state of affairs as at 31 March 2024, its consolidated net profit and consolidated other comprehensive income and consolidated cash flows for the quarter, half year and year ended 31 March 2024, its Consolidated Statement of changes in Unitholder's Equity for the year ended 31 March 2024, its net assets at fair value as at 31 March 2024, its total return at fair value for the half year and year ended 31 March 2024, its net distributable cash flows for the quarter, half year and year ended 31 March 2024 and other financial information of the Mindspace Group in accordance with the Indian Accounting Standards and other accounting principles generally accepted in India to the extent not inconsistent with REIT Regulations and in compliance with the REIT and Listing maintenance of adequate accounting records for Regulations. This responsibility also includes safeguarding the assets of the REIT and for preventing and detecting frauds and other irregularities; selection and application of appropriate accounting policies; making judgments and estimates that are reasonable and prudent; and the design, implementation and maintenance of adequate internal financial controls that were operating effectively for ensuring the accuracy and completeness of the accounting records, relevant to the preparation and presentation of the Condensed Consolidated Financial Statements that give a true and fair view and is free from material misstatement, whether due to fraud or error.

The Investment Manager of the REIT and respective Board of Directors of the companies included in the Mindspace Group are responsible for maintenance of adequate accounting records for safeguarding the assets of the Mindspace Group and for preventing and detecting frauds and other irregularities; selection and application of appropriate accounting policies; making judgments and estimates that are reasonable and prudent; and the design, implementation and maintenance of adequate internal financial controls, that were operating effectively for ensuring the accuracy and completeness of the accounting records, relevant to the preparation and presentation of the respective financial statements that give a true and fair view and are free from material misstatement, whether due to fraud or error, which have been used for the purpose of preparation of this Condensed Consolidated Financial Statements by the of the Investment Manager, as aforesaid.

In preparing the Condensed Consolidated Financial Statements, the Investment Manager and respective Board of Directors of the companies included in the Mindspace Group are responsible for assessing the ability of the respective entities to continue as a going concern, disclosing, as applicable, matters related to going concern and using the going concern basis of accounting unless the Investment Manager and respective Board of Directors either intends to liquidate their respective entities or to cease operations, or has no realistic alternative but to do so.



The Investment Manager and respective Board of Directors of the companies included in the Mindspace Group are responsible for overseeing the financial reporting process of the Mindspace Group.

Auditor's Responsibilities

(a) Audit of the Condensed Consolidated Financial Statements for the year ended March 31, 2024

Our objectives are to obtain reasonable assurance about whether the Condensed Consolidated Financial Statements for the year ended March 31, 2024 as a whole are free from material misstatement, whether due to fraud or error, and to issue an auditor's report that includes our opinion. Reasonable assurance is a high level of assurance, but is not a guarantee that an audit conducted in accordance with SAs will always detect a material misstatement when it exists. Misstatements can arise from fraud or error and are considered material if, individually or in the aggregate, they could reasonably be expected to influence the economic decisions of users taken on the basis of this Condensed Consolidated Financial Statements.

As part of an audit in accordance with SAs, we exercise professional judgment and maintain professional skepticism throughout the audit. We also:

- Identify and assess the risks of material misstatement of the Annual Condensed Consolidated Financial Statements, whether due to fraud or error, design and perform audit procedures responsive to those risks, and obtain audit evidence that is sufficient and appropriate to provide a basis for our opinion. The risk of not detecting a material misstatement resulting from fraud is higher than for one resulting from error, as fraud may involve collusion, forgery, intentional omissions, misrepresentations, or the override of internal control.
- Obtain an understanding of internal control relevant to the audit in order to design audit procedures that are appropriate in the circumstances, but not for the purpose of expressing an opinion on the effectiveness of such internal controls.
- Evaluate the appropriateness of accounting policies used and the reasonableness of accounting estimates made by the Investment Manager.
- Evaluate the appropriateness and reasonableness of disclosures made by the Investment Manager in terms of the requirements specified under the REIT and Listing Regulations.
- Conclude on the appropriateness of the Investment Manager use of the going concern basis of accounting and, based on the audit evidence obtained, whether a material uncertainty exists related to events or conditions that may cast significant doubt on the ability of the Mindspace Group to continue as a going concern. If we conclude that a material uncertainty exists, we are required to draw attention in our auditor's report to the related disclosures in the Condensed Consolidated Financial Statements or, if such disclosures are inadequate, to modify our opinion. Our conclusions are based on the audit evidence obtained up to the date of our auditor's report. However, future events or conditions may cause the Mindspace Group to cease to continue as a going concern.
- Evaluate the overall presentation, structure and content of the Annual Condensed Consolidated Financial Statements, including the disclosures, and whether the Annual Condensed Consolidated Financial Statements represent the underlying transactions and events in a manner that achieves fair presentation.
- Obtain sufficient appropriate audit evidence regarding the financial information to express an
 opinion on the Annual Condensed Consolidated Financial Statements. We are responsible for
 the direction, supervision and performance of the audit of financial information of such entities
 included in the Annual Condensed Consolidated Financial Statements of which we are the
 independent auditors.

Statements that, individually or in aggregate, makes it probable that the economic decisions of a reasonably knowledgeable user of the Annual Condensed Consolidated Financial Statements may be influenced. We consider quantitative materiality and qualitative factors in (i) planning the scope

D

of our audit work and in evaluating the results of our work; and (ii) to evaluate the effect of any identified misstatements in the Annual Condensed Consolidated Financial Statements.

We communicate with those charged with governance of the REIT and such other entities included in the Condensed Consolidated Financial Statements of which we are the independent auditors regarding, among other matters, the planned scope and timing of the audit and significant audit findings including any significant deficiencies in internal control that we identify during our audit.

We also provide those charged with governance with a statement that we have complied with relevant ethical requirements regarding independence, and to communicate with them all relationships and other matters that may reasonably be thought to bear on our independence, and where applicable, related safeguards.

(b) Review of the Condensed Consolidated Financial Statements for the quarter and half year ended March 31, 2024

We conducted our review of the Condensed Consolidated Financial Statements for the quarter and half year ended March 31, 2024 in accordance with the Standard on Review Engagements (SRE) 2410 'Review of Interim Financial Information Performed by the Independent Auditor of the Entity', issued by the ICAI. A review of interim financial information consists of making inquiries, primarily of the REIT's personnel responsible for financial and accounting matters, and applying analytical and other review procedures. A review is substantially less in scope than an audit conducted in accordance with SAs and consequently does not enable us to obtain assurance that we would become aware of all significant matters that might be identified in an audit. Accordingly, we do not express an audit opinion.

The Condensed Consolidated Financial Statements includes the financial information of the entities as listed under paragraph (a)(i) of Opinion and Conclusion section above.

Other Matters

- As stated in Note 48(a) of the Condensed Consolidated Financial Statements, the financial information
 for the quarter and half year ended March 31, 2024 are the balancing figures between the audited
 figures in respect of the full financial year and the published year to date figures up to the third
 quarter and second quarter of the current financial year which were subject to limited review by us.
 Our report on the Condensed Consolidated Financial Statements is not modified in respect of this
 matter.
- As stated in Note 48(b) of the Condensed Consolidated Financial Statements, the financial information
 for the Quarter and Half Year ended March 31, 2023 are the balancing figures between the audited
 figures in respect of the full financial year and the published year to date figures up to the third
 quarter and first half of the previous financial year which were subject to limited review by us. Our
 report on the Statement is not modified in respect of this matter.

For DELOITTE HASKINS & SELLS LLP Chartered Accountants (Firm's Registration No. 117366W/W-100018)

Place: Mumbai

Date: April 30, 2024



Nilesh Shah Partner (Membership No. 49660) UDIN:24049660BKFRQX5870

MINDSPACE BUSINESS PARKS REIT RN:IN/REIT/19-20/003 Condensed Consolidated Financial Statements Consolidated Balance Sheet (All amounts in Rs. million unless otherwise stated)

Non-current assets Property, plant and equipment 4 1,129 1,296 Investment property 5 204,037 205,144 Investment property under construction 6 14,567 7,867 Other Intangible assets 7 1 1 Financial assets 8 33 29 - Other financial assets 9 3,160 2,526 Deferred tax assets (net) 10 301 473 Non-current Tax assets (net) 11 778 928 Other non-current assets 12 1,175 580 Total non-current assets 12 1,175 580 Total non-current assets 1 44 72 Even tassets 1 1 1,175 580 Total non-current assets 1 1 1,175 580 Total non-current assets 1 1 1,175 580 Total non-current assets 1 1 1,195 2,18,24 1,1,25 2,18,24		Note	As at 31 March 2024 (Audited)	As at 31 March 2023 (Audited)
Property, plant and equipment Investment property 4 1,129 1,296 Investment property under construction 5 204,037 205,144 Investment property under construction 6 14,567 7,867 Other Intangible assets 7 1 1 Financial assets 8 33 29 - Investments 8 3,160 2,526 Deferred tax assets (net) 10 301 473 Non-current Tax assets (net) 11 778 928 Other non-current assets 12 1,175 580 Total non-current assets 12 1,175 580 Total non-current assets 13 44 72 Financial assets 13 44 72 Financial assets 15A 3,250 4,062 - Cash and cash equivalents 15A 3,250 4,062 - Other bank balances 15B 2,850 206 - Other current assets 16 3,747 2,735 Other cur	ASSETS		XXC	
Investment property 5 204,037 205,144 Investment property under construction 6 14,567 7,867	Non-current assets			*
Investment property under construction	Property, plant and equipment			
Other Intangible assets 7 1 1 Financial assets 33 29 - Investments 8 33 29 - Other financial assets 9 3,160 2,526 Deferred tax assets (net) 10 301 473 Non-current Tax assets (net) 11 778 928 Other non-current assets 12 1,175 580 Total non-current assets 225,181 218,844 Current assets 13 44 72 Financial assets 3 44 72 Financial assets 1 1,092 57° - Cash and cash equivalents 15A 3,250 4,062 - Other bank balances 15B 2,850 206 - Other financial assets 16 3,747 2,752 Other current assets 17 589 5.6 Total current assets 11,572 8,933 Asset Held for Sale 51 1,465 Total assets before regulatory deferral account </td <td>Investment property</td> <td>5</td> <td>,</td> <td>-</td>	Investment property	5	,	-
Financial assets - Investments - Other financial assets - Investments - Other financial assets - Other financial assets - Other financial assets - Other financial assets - Other bank balances - Other bank balances - Other financial assets - Other current assets - Other current assets - Other current assets - Other financial assets - Other financial assets - Other financial assets - Other financial assets - Other bank balances - Other bank balances - Other financial assets - Other current assets - Oth	Investment property under construction		14,567	7,867
- Investments	Other Intangible assets	7	1	1
- Other financial assets 9 3,160 2,526 Deferred tax assets (net) 10 301 473 Non-current Tax assets (net) 11 778 928 Other non-current assets 12 1,175 580 Total non-current assets 225,181 218,844 Current assets 1 44 72 Financial assets 14 1,092 57° - Cash and cash equivalents 15A 3,250 4,062 - Other bank balances 15B 2,850 206 - Other financial assets 16 3,747 2,535 Other current assets 17 589 5∞ Total current assets 11,572 8/33 Asset Held for Sale 51 1,465 - Total assets before regulatory deferral account 238,218 226,877 Regulatory deferral account - assets 354 354	Financial assets			
Deferred tax assets (net) 10 301 473 Non-current Tax assets (net) 11 778 928 Other non-current assets 12 1,175 580 Total non-current assets 225,181 218,844 Current assets 13 44 72 Financial assets 1 1,092 57° - Cash and cash equivalents 15A 3,250 4,062 - Other bank balances 15B 2,850 206 - Other financial assets 16 3,747 2,575 Other current assets 17 589 5.6 Total current assets 11,572 8,933 Asset Held for Sale 51 1,465 Total assets before regulatory deferral account 238,218 226,877 Regulatory deferral account - assets 228 354	- Investments			
Non-current Tax assets (net) 11 778 928 Other non-current assets 12 1,175 580 Total non-current assets 225,181 218,844 Current assets 3 44 72 Inventories 13 44 72 Financial assets 3 44 72 - Trade receivables 14 1,092 57° - Cash and cash equivalents 15A 3,250 4,062 - Other bank balances 15B 2,850 206 - Other financial assets 16 3,747 2,755 Other current assets 17 589 5.6 Total current assets 11,572 8,933 Asset Held for Sale 51 1,465 - Total assets before regulatory deferral account 238,218 226,877 Regulatory deferral account - assets 228 354	- Other financial assets			
Other non-current assets 12 1,175 580 Total non-current assets 225,181 218,844 Current assets 3 44 72 Inventories 13 44 72 Financial assets 3 44 72 - Trade receivables 14 1,092 57° - Cash and cash equivalents 15A 3,250 4,062 - Other bank balances 15B 2,850 206 - Other financial assets 16 3,747 2,575 Other current assets 17 589 5.6 Total current assets 11,572 8,933 Asset Held for Sale 51 1,465 - Total assets before regulatory deferral account 238,218 226,877 Regulatory deferral account - assets 228 354	Deferred tax assets (net)	10		
Total non-current assets 225,181 218,844 Current assets 13 44 72 Financial assets 72 73 74 74 74 75	Non-current Tax assets (net)			
Current assets 13 44 72 Financial assets 72 - Trade receivables 14 1,092 57° - Cash and cash equivalents 15A 3,250 4,062 - Other bank balances 15B 2,850 206 - Other financial assets 16 3,747 2,535 Other current assets 17 589 5.6 Total current assets 11,572 8,933 Asset Held for Sale 51 1,465 - Total assets before regulatory deferral account 238,218 226,877 Regulatory deferral account - assets 354	Other non-current assets	12		
Inventories 13 44 72 Financial assets 72 - Trade receivables 14 1,092 57° - Cash and cash equivalents 15A 3,250 4,062 - Other bank balances 15B 2,850 206 - Other financial assets 16 3,747 2,535 Other current assets 17 589 5.6 Total current assets 11,572 8,933 Asset Held for Sale 51 1,465 - Total assets before regulatory deferral account 238,218 226,877 Regulatory deferral account - assets 354	Total non-current assets		225,181	218,844
Financial assets - Trade receivables - Trade receivables - Cash and cash equivalents - Other bank balances - Other financial assets 15B 2,850 206 - Other financial assets 16 3,747 2,535 Other current assets 17 589 506 Total current assets Asset Held for Sale Total assets before regulatory deferral account Regulatory deferral account - assets 228 354	Current assets			
- Trade receivables 14 1,092 57° - Cash and cash equivalents 15A 3,250 4,062 - Other bank balances 15B 2,850 206 - Other financial assets 16 3,747 2,535 Other current assets 17 589 5.6 Total current assets 11,572 8,933 Asset Held for Sale 51 1,465 - Total assets before regulatory deferral account 238,218 226,877 Regulatory deferral account - assets 354	Inventories	13	44	72
Cash and cash equivalents	Financial assets			.2
- Other bank balances 15B 2,850 206 - Other financial assets 16 3,747 2,525 Other current assets 17 589 5.6 Total current assets 11,572 8,933 Asset Held for Sale 51 1,465 - Total assets before regulatory deferral account 238,218 226,877 Regulatory deferral account - assets 228 354	- Trade receivables			a contract of
- Other financial assets 16 3,747 2,525 Other current assets 17 589 5.66 Total current assets 11,572 8,733 Asset Held for Sale 51 1,465 - Total assets before regulatory deferral account 238,218 226,877 Regulatory deferral account - assets 228 354	- Cash and cash equivalents			
Other current assets 17 589 56 Total current assets 11,572 8,733 Asset Held for Sale 51 1,465 - Total assets before regulatory deferral account 238,218 226,877 Regulatory deferral account - assets 228 354	- Other bank balances			
Total current assets 11,572 8,933 Asset Held for Sale 51 1,465 - Total assets before regulatory deferral account 238,218 226,877 Regulatory deferral account - assets 228 354	- Other financial assets			
Asset Held for Sale 51 1,465 - Total assets before regulatory deferral account 238,218 226,877 Regulatory deferral account - assets 228 354	Other current assets	17		5.6
Total assets before regulatory deferral account238,218226,877Regulatory deferral account - assets228354	Total current assets			8,033
Regulatory deferral account - assets 228 354		51		
regulatory detected accounts account accounts account account accounts account	Total assets before regulatory deferral account		238,218	226,877
Total assets 238,446 227,231	Regulatory deferral account - assets		228	354
	Total assets		238,446	227,231





RN:IN/REIT/19-20/003

Condensed Consolidated Financial Statements

Consolidated Balance Sheet

(All amounts in Rs. million unless otherwise stated)

	Note	As at 31 March 2024	As at 31 March 2023
EQUITY AND LIABILITIES		(Audited)	(Audited)
EQUITY Corpus Unit Capital Other equity Equity attributable to unit holders of the Mindspace REIT	18 19 20	0 162,839 (21,150) 141,689	0 162,839 (15,012) 147,827
Non-controlling interest	45	7,596	7,955
Total equity		149,285	155,782
LIABILITIES			
Non-current liabilities Financial liabilities		2	
- Borrowings	21	48,836	45,842
- Lease liabilities		115	114
- Other financial liabilities	22	3,355	4,153
Provisions	23	61	67
Deferred tax liabilities (net)	24	3,732	2,494
Other non-current liabilities Total non-current liabilities	25	431 56,530	482 53,152
Frrent liabilities Financial liabilities - Borrowings - Lease liabilities - Trade payables	26 27	20,892 13	8,693 13
 total outstanding dues of micro enterprises and small enterprises total outstanding dues of creditors other than 		224	133
micro enterprises and small enterprises		864	576
- Other financial liabilities	28	9,411	7,696
Provisions	29	7	34
Other current liabilities	30	1,185	1,127
Current Tax liabilities (net)	31	35	25
Total current liabilities		32,631	18,297
Total liabilities before regulatory deferral account		89,161	71,449
Total equity and liabilities before regulatory deferral account		238,446	227,231
Regulatory deferral account - liabilities		₹:	9
Total Equity and Liabilities		238,446	227,231
Material accounting policies	3		

Material accounting policies

See the accompanying notes to the Condensed Consolidated

Financial Statements

As per our report of even date attached:

for Deloitte Haskins & Sells LLP

Chartered Accountants

Firm's registration number: 117366W/W-100018

Nilesh Shah

Partner

Membership number: 49660

Place: Mumbai Date: 30 April 2024 for and on behalf of the Board of Directors of

4-52

K Raheja Corp Investment Managers Private Limited (Formerly known as

K Raheja Corp Investment Managers LLP)

(acting as the Manager to Mindspace Business Parks REIT)

Neel C. Raheja

Director Chief

Chief Executive Officer

Preeti N. Chheda
Chief Financial Officer

pulis ches

DIN: 00029010

Place: Mumbai Place: Mumbai
Date: 30 April 2024 Date: 30 April 2024

Place: Mumbai Place: M

Place: Mumbai Date: 30 April 2024

MINDSPACE BUSINESS PARKS REIT REININREITIPS-20003 Condensed Consolidate Financial Statements Consolidated Sustement of Profit and Loss (All amounts in Re, million unless otherwise stated)

(All amounts in Rs. million unless otherwise stated)			CONTRACTOR OF THE PARTY OF THE	ACTION AND PROPERTY OF THE PERSON NAMED IN		CHARLES THE PARTY OF THE PARTY	Charles and the Contract		Control of the contro
	Note	For the quarter ended 31 March 2024 (Unaudited)*	For the quarter ended 31 December 2023 (Unaudited)*	For the quarter ended 31 March 2023 (Unaudited)*	For the half year ended 31 Merch 2024 (Unaudited)*	For the halt year ended 30 September 2023 (Unaudited)	For the halfyear ended -31 March 2023 . (Unaudited)*	For the year cuded - 31 March 2024 (Audited)	For the year ended 31 March 2023 (Audited)
Income and gains									
Revenue from Operations	32	6,100	6,001	2,667	12,101	12,191	11,225	24,292	22,821
Interest Income	33	94	79	30	173	124	61	297	157
Other Income	34	47	28	26	75	105	41	180	63
Total income and gains		6,241	6,108	5,723	12,349	12,420	11,327	24,769	23,041
Expenses									
Cost of work contract services		119	87	267	206	504	422	710	2,181
Cost of materials sold		1	0	2	0		5	1	15
Cost of power purchased		190	200	179	390	403	370	793	817
Employee benefits expense	35	89	75	99	143	155	(46	298	287
Trustee fees		0	1	1	1	avi	(/4)	2	2
Valuation fees		3	0	1	3	200	-	9	7
Insurance expense		25	31	24	56	50	46	106	87
Audit fees		6	9	11	15	11	14	26	2.5
Management fees		162	130	145	292	307	294	665	565
Legal & professional fees		63	31	49	94	19	93	161	180
Other expenses	36	1,124	1,017	875	2,143	1,936	1.754	4,079	3,279
nses		1,763	1,578	1,620	3,343	3,438	3,145	6,781	7,445
Earnings before finance costs, depreciation and amortisation, regulatory income / expense, exceptional items and tax		4,478	4,530	4,103	900,6	8,982	8,182	17,988	15,596
Finance cost	37	1,191	1,161	116	2,352	2,214	1,882	4.566	3.431
Depreciation and amorticaion expense	38	940	616	920	1,919	1,908	1,845	3,827	3,554
Profit before rate regulated activities, exceptional items and tax		2,347	2,390	2,206	4,735	4,860	4,455	9,595	8,611
Add : Regulatory income/ (expense) (net) Add : Regulatory income/(expense) (net) in respect of earlier		∞	(6)	36	(1)	(7)	18	(8)	205
portions. Profit before exceptional items and tax		(29)	(29)	(64) 2,178	(58)	(59)	(64) 4.472	(117) 9,470	(64) 8,752
Exceptional Items (refer note 49A, 49B and 51)		(364)	000	(1,368)	(364)		(1,368)	(364)	(1,368)





MINDSPACE BUSINESS PARKS REIT RN:IMREIT/19-240003 Conderesed Custodidated Fluancial Statements Consolidated Statement of Profit and Loss (All amounts in Rs. million unless otherwise stated)

(All amounts in Rs. million unless otherwise stated)								
Note	For the quarter ended 31 March 2024 (Unaudited)*	For the quarter ended 31 December 2023 (Unaudited)**	For the quarter ended 31 March 2023 (Unaudited)*	For the nalf year ended 31 March 2024 (Unaudited)*	For the half year ended 30 September 2023 (Unaudiled)	For the half year ended 31 Niarch 2023 (Unaudited)*	For the year ended 31 March 2024 (Audited)	For the year ended 31 March 2023 (Audited)
Profit before tax	1,962	2 2,352	810	4,312	4,794	3,104	9,106	7,384
Current tax 39	577	7 492	481	1,069	1,015	616	2,084	
Deferred tax charge 39	114	4 391	899	502	905	1,197	1,410	2,404
Tax expense	691	1 883	1,149	1,574	1,920	2,176	3,494	4,299
Profit/(Loss) for the period/year	172.1	1,469	(339)	2,738	2,874	928	5.612	3,085
Profiv(Loss) for the period/year attributable to unit holders of Mindspace REIT	1,186	1,379	(292)	2,563	2,687	698	5,250	2,836
Profit/(Loss) for the period/year attributable to non-controlling interests	85	90	(47)	175	187	59	362	249
Other comprehensive income								
A. (i) Items that will not be reclassified to profit or loss - Gain/(Loss) on remeasurements of defined benefit liability/ (asset)))	(0)	(9)	(0)	80 9 8 Y	(9)	(0)	(9)
(ii) Income tax relating to above		Ŷ		•0	K	ii E		×
B. (i) Items that will be reclassified to profit or loss		9	9.		391	(4)	i	
(ii) Income tax relating to above	ŭ,	9.	195	æ	•	2 € 0		×
Other comprehensive income attributable to unit holders of Mindspace REIT	100	#I	(9)	*	•	(9)	(0)	(9)
Other comprehensive income attributable to non controlling interests	9	Ñ	6		*	¥	9	×
Total comprehensive income/(loss) for the period/ year	1,271	1,469	(345)	2,738	2,874	922	5,612	3,079
Total comprehensive income/(loss) for the period / year attributable to unit holders of Mindspace REIT	1,186	675,1	(298)	2,563	2,687	863	5,250	2,830
rotal comprenensive income/(toss) for the period/year attributable to non controlling interests	85	2 30	(47)	571 2 2 175	187	65 - 28	362	249
	n n 12	594			:: :e:		-	5





MINDSPACE BUSINESS PARKS REIT RN:1N/REIT/19-20/10/3 Condensed Consolidated Financial Statements Consolidated Statement of Profit and Loss

(All amounts in Rs. million unless otherwise stated)									
	Note	For the quarter ended 31 March 2024 (Unaudited)*	For the quarter ended 31 December 2023 (Unaudited)*	For the quarter ended 31 March 2023 (Unaudiled)**	For the half year ended 31 March 2024 (Unaudited)*	For the half year ended For the half year ended 30 For the half year ended 31 March 2023 31 March 2023 (Unaudited)* (Unaudited)*	For the half year ended 31 March 2023 (Unaudited)*	For the year caded 31 March 2024 (Audited)	For the year ended 31 March 2023 (Audited)
Earning per unit	42								
Before net movement in Regulatory Deferral Balances:									
-Basic -Diluted		2.04	2.39 2.39	(0.45)	4.42	4.64 4.64	1.44	9.06	4.54 4.54
After net movement in Regulatory Deferral Balances:		2.00	2.33	(0.49)	4.32	4.53	1.47	80 80 80	4.78
-Diluted		2.00	2.33	(0.49)	4.32	4,53	1.47	8.85	4.78
Material accounting policies	3								
See the accompanying notes to the Condensed Consolidated Financial Statements	4-52								

** True up adjustment for the quarter and year ended March 2023 based on MERC order dated March 31, 2023

for and on behalf of the Board of Directors of

As per our report of even date attached:

*Refer Note 48

for Deloitte Haskins & Sells LLP

Chartered Accountants

Firm's registration number: 117366W/W-100018

Nilesh Shah

N. Shal

Membership number: 49660 Place: Mumbai

Date: 30 April 2024

K Raheja Corp Investment Managers Private Limited (Formerly known as K Raheja Corp Investment Managers LLP) ing as the Manager to Mindspace Business Parks REIT)

Chief Executive Officer

Place: Mumbai Date: 30 April 2024

Director
DIN: 00029010
Place: Mumbai
Date: 30 April 2024

Place: Mumbai Date: 30 April 2024

Preeti N. Chheda

Chief Financial



Condensed Consolidated Financial Statements Consolidated Statement of Cash Flow (All amounts in Rs. million unless otherwise stated)

eferral acco	(Decrease) / increase in regulatory deferral account (assets / iabilities) (Decrease) / increase in trade payables
liabilities	(Decrease) / increase in trade payables

(Unaudited)*	31 December 2023 (Unaudited)*	31 March 2023 (Unaudited)*	31 March 2024 (Unaudited)*	30 September 2023 (Unaudited)	31 March 2023 (Unaudited)*	31 March 2024 (Audited)	31 March 2023 (Audited)
1,962	2,352	812	4,312	4,794	3,104	9,106	7,384
940	676	920	1,919	1.908	1.845	3.827	3.554
1,191	1,161	716	2,352	2,214		4,566	3,431
(6L)	(92)	(14)	(155)	(66)		(250)	(47)
ı	116			57	29	57	()
9	(2)	15	5	5	20	10	20
25	174	8	25	11	77	36	187
(8)	(6)	(13)	(17)	(18)	(21)	(35)	(38)
0	0	1	1	0		1	-
(30)	(10)	(13)	(40)	(84)	(16)	(124)	(11)
364	*	1,368	364		1,368	364	1,368
4,372	4,395	4,060	8,764	8,793	8,231	17,558	15,873
90	(10)	(14)	(2)	30	(16)	28	(46)
(464)	409	271	•	(475)	-	(530)	708
. 64	(243)	(324))	(167)		(341)	(1,093)
(09)	32	(135)	(33)	2	(88)	(31)	361
21	39	28	09	99	(19)	126	(141)
203	49	16	252	127	(213)	379	4
4,144	4,671	3,902	8,812	8,376	8,892	17,189	15,666
(425)	(999)	(409)	(1,090)	(834)	(885)	(1,924)	(1,736)
3,719	4,006	3,493	7,722	7,542	8,007	15,265	13,930







Net cash generated/(used in) from operating activities (A)

MINDSPACE BUSINESS PARKS REIT RN:IN/REIT/19-20/003

Condensed Consolidated Financial Statements Consolidated Statement of Cash Flow (All amounts in Rs. million unless otherwise stated)

В

	For the quarter ended 31 March 2024 (Unaudited)*	For the quarter ended 31 December 2023 (Unaudited)*	For the quarter ended 31 March 2023 (Unaudited)*	For the half year ended 31 March 2024 (Unaudited)*	For the half year ended 30 September 2023 (Unaudited)	For the half year ended 31 March 2023 (Unaudited)*	For the year ended 31 March 2024 (Audited)	For the year ended 31 March 2023 (Audited)
Cash flows from investing activities								#1i
Expenditure incurred on investment property and investment property under construction including capital advances, net of capital creditors and asset acquisition (Note 5b).	(2,252)	(2,911)	(1,883)	(5,163)	(5,642)	(4,711)	(10,805)	(7,634)
Expenditure incurred on Property, Plants and Equipment and Capital work-in progress	(4)	(8)	(3)	(12)	(15)	(14)	(27)	(26)
Proceeds from sale of investment property & property plant and equipments	6	τ.		6	3	,	12	28
Investment in Government Bond	•	1		1	(5)		(4)	(9)
Investment in mutual fund	(2,713)	(2,565)	(7,129)	(5,278)	(6/1,7)	(12,536)	(13,057)	(22,501)
Proceeds from redemption of mutual fund	2,722		7,141	5,295	7,797	12,570		22,537
Movement in fixed deposits/other bank balances	(45)	81	173	36	(3,909)	173	(3,873)	50
Interest received	10	12	12	22	53	21	75	46
Net cash (used in) / generated from investing activities (B)	(2,273)	(2,817)	(1,689)	(5,090)	(9,497)	(4,498)	(14,587)	(2,506)
Cash flows from financing activities				0,				
Proceeds from external borrowings	2,245	4,939	4,356	7.184	8,792	6.502	15,975	9,391
Repayment of external borrowings including non-convertible dehentities and honds	(1,514)	(3,361)	(4,153)	(4,875)	(10,839)	(5,140)	(15,714)	(13,379)
Proceeds from issue of non-convertible debentures and bonds	3,400	•	5,500	3,400	10,000	5,500	13,400	15,400
Proceeds from issue of Commercial Paper	- 17	1,446		1,446		983		
Non-convertible debentures issue expenses	(9)		(30)	(14)	(48)	(30)	(61)	(81)
Redemption of Commercial Paper	9	•	(983)		2.4	(683)	•	(683)
Payment towards lease liabilities	(13)	_	(13)	(12)	K	(13)	(12)	(13)
Distribution to unitholders and dividend to Non-Controlling Interest holder (including tax)	(3,001)	(3,011)	(3,093)	(6,012)	(6,095)	(6,108)	(12,107)	(12,009)
Recovery Expense Fund Deposits		(*)	(1)		(1)	(1)	(1)	(1)
Finance costs paid	(1,265)	(1,181)	(951)	(2,446)	(2,115)	(1,8	(4,5)	(3,871)
Net cash generated /(used in) financing activities ($\mathbb C$)	(154)	(1,175)	632	(1,329)	(306)	(1,118)	(1,635)	(4,563)
Net increase/(decrease) in cash and cash equivalents (A+B+C)	1,292	13	2,436	1,303	(2,261)	2,391	(957)	1,861

Ç





MINDSPACE BUSINESS PARKS REIT RN:IN/REIT/19-20/003

Condensed Consolidated Financial Statements Consolidated Statement of Cash Flow (All amounts in Rs. million unless otherwise stated)

	For the quarter ended 31 March 2024 (Unaudited)*	For the quarter ended 31 December 2023 (Unaudited)*	For the quarter ended 31 March 2023 (Unaudited)*	For the quarter ended For the half year ended 31 March 2023 31 March 2024 (Unaudited)*	For the half year ended 30 September 2023 (Unaudited)	For the half year ended For the half year ended For the year ended 30 September 2023 31 March 2023 31 March 2024 31 March 2023 (Unaudited) (Unaudited) (Unaudited) (Audited)	For the year ended 31 March 2024 (Audited)	For the year ended 31 March 2023 (Audited)
Cash and cash equivalents at the beginning of the period/year Cash and cash equivalents at the end of the period / year	594	583	407	583	2,843	451	2,843	982
Cash and cash equivalents comprises (refer note no. 15A & 26)								
Cash on hand Balance with banks	33	33	3	3	***	.	3	33
- in current accounts	3,195	3,178	3,176	3,195	3,171	3,176	3,195	3,176
- in escrow accounts	52	09	3	52	55	. 3	52	3
-in deposit accounts with original maturity of less than three months	*	115	880		80	088	i#	880
Less: Bank overdraft	(1,364)	(2,762)	(1,219)	(1,364)	(2,726)	(1,219)	(1,364)	(1,219)
Cash and cash equivalents at the end of the period / year	1,886	594	2,843	1,886	583	2,843	1,886	2,843

Material accounting policies - refer note 3

Note: 1. The above Cash Flow Statement has been prepared under the Indirect Method' as set out in the Accounting Standard (IND AS) 7 - "Statement of Cash Flows".

4-52

Note: 2. Refer note 6(a) for non cash transactions.

See the accompanying notes to the Condensed Consolidated Financial

*Refer Note 48

Statements

As per our report of even date attached:

for **Deloitte Haskins & Sells LLP** Chartered Accountants

Firm's registration number: 117366W/W-100018

Nilesh Shah

Membership number: 49660

Date: 30 April 2024

Place: Mumbai

for and on behalf of the Board of Directors of

K Raheja Corp Investment Managers Private Limited (Formerly known as K Raheja Corp Investment Managers LLP) (acting as the Manager to Mindspace Business Parks REIT)

Chief Executive Officer

Chief Financial Officer Preeti N. Chheda

presti wchun

Date: 30 April 2024 Place: Mumbai

> Date: 30 April 2024 Place: Mumbai

> > Date: 30 April 2024

DIN: 00029010 Place: Mumbai

Neel C. Rankja Director

RN:IN/REIT/19-20/003

Condensed Consolidated Financial Statements Consolidated Statement of changes in Unit holder's Equity

(All amounts in Rs. million unless otherwise stated)

Amount
0
¥
0
0
0

B. Unit Capital	Amount
Balance as at 1 April 2022	162,839
Changes during the year	- Fig.
Balance as at 31 March 2023	162,839
Balance as at 1 April 2023	162,839
Changes during the year	(-
Balance as at 31 March 2024	162,839

C. Other equity

Retained Earnings	Amount
Balance as at 1 April 2022	(6,743)
Add: Profit for the year attributable to the unitholders of Mindspace REIT	2,836
Add: Other comprehensive income/(expense) attributable to the unitholders of Mindspace REIT	(6)
Less: Distribution to Unitholders for the quarter ended 31 March 2022*	(2,734)
Less: Distribution to Unitholders for the quarter ended 30 June 2022*	(2,811)
Less: Distribution to Unitholders for the quarter ended 30 September 2022*	(2,817)
Less: Distribution to Unitholders for the quarter ended 31 December 2022*	(2,846)
Less: Transfer to/from Debenture Redemption Reserve**	(425)
Balance as at 31 March 2023	(15,546)
Balance as at 1 April 2023	(15,546)
Add: Profit for the year attributable to the unitholders of Mindspace REIT	5,250
Add: Other comprehensive income/(expense) attributable to the unitholders of Mindspace REIT	(0)
Less: Distribution to Unitholders for the quarter ended 31 March 2023*	(2,852)
Less: Distribution to Unitholders for the quarter ended 30 June 2023*	(2,846)
Less: Distribution to Unitholders for the quarter ended 30 September 2023*	(2,841)
Less: Distribution to Unitholders for the quarter ended 31 December 2023*	(2,846)
Less: Transfer to/from Debenture Redemption Reserve**	134
Balance as at 31 March 2024	(21,550)





RN:IN/REIT/19-20/003

Condensed Consolidated Financial Statements

Consolidated Statement of changes in Unit holder's Equity

(All amounts in Rs. million unless otherwise stated)

Debenture Redemption Reserve**	Amount
Balance as at 1 April 2022	109
Transfer to retained earnings	(5)
Transfer from retained earnings	430
Balance as at 31 March 2023	534
Balance as at 1 April 2023	534
Transfer to retained earnings	(299)
Transfer from retained earnings	165
Balance as at 31 March 2024	400

^{*} The distributions made by Trust to its Unitholders are based on the Net Distributable Cash flows (NDCF) of Mindspace REIT under the REIT Regulations.

Material accounting policies - refer note 3

See the accompanying notes to the Condensed Consolidated Financial Statements

4-52

As per our report of even date attached:

for Deloitte Haskins & Sells LLP

Chartered Accountants

Firm's registration number: 117366W/W-100018

for and on behalf of the Board of Directors of

K Raheja Corp Investment Managers Private Limited (Formerly known as K Raheja Corp Investment Managers LLP)

(acting as the Manager to Mindspace Business Parks REIT)

Nilesh Shah

Partner

Membership number: 49660

Place: Mumbai Date: 30 April 2024 veel C. Raheja

N: 00029010

Place: Mumbai

Date: 30 April 2024

Chief Executive Officer

Place: Mumbai

Date: 30 April 2024

Preeti N. Chheda

Chief Financial Officer

Puntin Chua

Place: Mumbai

Date: 30 April 2024

^{**} Refer Note 20

RN:IN/REIT/19-20/003

Condensed Consolidated Financial Statements

(All amounts are in Rs. million unless otherwise stated)

Disclosure pursuant to SEBI circular No. CIR/IMD/DF/146/2016

Statement of Net Assets At Fair Value

		As at 31 March 2024	(Audited)	As at 31 March	1 2023 (Audited)
S.No	Particulars	Book Value*	Fair value	Book Value*	Fair value
A	Assets	238,446	323,575	227,231	301,174
В	Liabilities**	89,161	86,158	71,449	68,962
С	Net Assets (A-B)	149,285 237,417		155,782	232,212
D	Less: Non controlling interests	7,596	11,746	7,955	11,649
E	Net Assets attributable to unit holders of Mindspace REIT (C-D)	141,689	225,671	147,827	220,563
F	No. of units	593,018,182	593,018,182	593,018,182	593,018,182
G	Net Assets Value per unit (E/F)	239	381	249	372

^{*} as reflected in the Balance Sheet

Measurement of fair values:

The fair values of Investment property, Property, plant and equipment, Investment property under construction and Capital work-in-progress are solely based on an independent valuation performed by an external property valuer ("independent valuer"), having appropriately recognised professional qualification and recent experience in the location and category of the properties being valued.

Other assets include cash and cash equivalents, other bank balances and other working capital balances which are not factored in the discounted cashflow method used in determining the fair value of investment property, investment property under development, property, plant and equipment, capital work-in-progress and intangibles.

Valuation technique

The fair value measurement for all of the Investment property, Property, plant and equipment, Investment property under construction and Capital work-in-progress (excluding Pocharam) has been categorized as a Level 3 fair value based on the inputs to the valuation technique used. The valuer has followed a Discounted Cash Flow method, except for valuation of land for future development where the valuer has adopted Market Approach or Government Benchmark Price / Guideline Value as may be applicable. The Discounted Cash Flow valuation model considers the present value of net cash flows to be generated from the respective properties, taking into account the expected rental growth rate, vacancy period, occupancy rate, and lease incentive costs. The expected net cash flows are discounted using the risk adjusted discount rates. Among other factors, the discount rate estimation considers the quality of a building and its location (prime vs secondary), tenant credit quality, lease terms and investor return expectations from such properties.

The existing buildings in Pocharam are unoccupied. Considering the absence of leasing demand in the near term, and therefore no expected income stream and also since the asset is held for sale, the Valuer has opted for the Cost Approach. Under this method, the land component is assessed using the Comparable Sales/Quoted Instances Method under the Market Approach while building and plant & machinery components have been valued using the Depreciated Replacement Cost Method.

Notes

1 Project wise break up of fair value of assets as at 31 March 2024 is as follows

Particulars	Fair value of Investment property, Property, plant and equipment and Investment property under construction	Other assets at book value	Total assets						
Intime	19,559	1,601	21,160						
KRIT	37,865	818	38,683						
Sundew	63,634	517	64,151						
MBPPL									
MBPPL - Mindspace Airoli East	47,524								
MBPPL - Mindspace Pocharam**	1,488	3,317	79,818						
MBPPL - Commerzone Yerwada	18,259	3,317	75,616						
MBPPL - The Square, Nagar Road	9,230								
Gigaplex	48,021	1,064	49,085						
Avacado									
Avacado - Mindspace Malad	11,329	124	16,371						
Avacado - The Square, BKC	4,917		10,012						
KRC Infra									
KRC Infra - Gera Commerzone Kharadi	31,315	882	39,742						
KRC Infra - Camplus	7,545								
Horizonview	11,363	115	11,478						
Mindspace REIT		47,808	47,808						
Less: Eliminations and Other Adjustments*	ess: Eliminations and Other Adjustments*	ess: Eliminations and Other Adjustments*	ions and Other Adjustments*					- (44,721)	(44,721)
Total	312,048	11,525	323,575						
Less: Non-controlling interest	(13,316)	(350)	(13,666)						
Total attributable to unitholders	298,732	11,175	309,909						

^{*} It includes eliminations primarily pertaining to lending to SPVs by Mindspace REIT and consolidation adjustments

** Classified as "Asset Held for Sale"





^{**}Refer Note-5 below

2 Project wise break up of fair value of assets as at 31 March 2023 is as follows

Particulars	Fair value of Investment property, Property, plant and equipment, Investment property under construction and Capital work-in-progress	Other assets at book value	Total assets*
Intime	18,911	1,898	20,809
KRIT	34,243	625	34,868
Sundew	62,189	398	62,587
MBPPL			
MBPPL - Mindspace Airoli East	45,213		
MBPPL - Mindspace Pocharam	2,327	6,272	82,424
MBPPL - Commerzone Yerwada	19,389	0,272	02,424
MBPPL - The Square, Nagar Road	9,223		
Gigaplex	44,865	741	45,606
Avacado			
Avacado - Mindspace Malad	10,582	1,292	16,527
Avacado - The Square, BKC	4,653	1,292	10,327
KRC Infra			
KRC Infra - Gera Commerzone Kharadi	26,162	1,524	34,677
KRC Infra - Camplus	6,991		
Horizonview	8,205	301	8,506
Mindspace REIT		35,421	35,421
Less: Eliminations and Other Adjustments*	S4	(40,251)	(40,251)
Total	292,953	8,221	301,174
Less: Non-controlling interest	(12,688)	(321)	(13,009)
Total attributable to unitholders	280,265	7,900	288,165

- * It includes eliminations primarily pertaining to lending to SPVs by Mindspace REIT and consolidation adjustments
- 3 Other assets at book value excludes capital advances, unbilled revenue, finance lease receivable and regulatory assets (which form part of fair valuation of the Investment property, Property, plant and equipment and Investment property under construction).
- 4 Power Deemed Distribution License operations in Gigaplex, MBPPL and KRC Infra have been valued by the valuer separately using Discounted Cash Flow method,
- 5 Liabilities at book value for calculation of fair value of NAV excludes lease liability, provision for revenue share, capital creditors (other than related to initial direct cost) and retention payables (which form part of fair valuation of the Investment property, Property, plant and equipment and Investment property under construction).

4-52

Significant accounting policies - refer note 3

See the accompanying notes to the Condensed Consolidated Financial Statements As per our report of even date attached:

for Deloitte Haskins & Sells LLP

Chartered Accountants

Firm's registration number: 117366W/W-100018

Nilesh Shah

Partner

Membership number: 49660

Place: Mumbai Date : 30 April 2024 for and on behalf of the Board of Directors of

K Raheja Corp Investment Managers Private Limited (Formerly known as K Raheja Corp Investment Managers LLP)

(acting as the Manager to Mindspace Business Parks REIT)

00029010

Place: Mumbai

Date: 30 April 2024

Chief Executive Officer

Place: Mumbai

Date: 30 April 2024

Preeti N. Chheda Chief Financial Officer

feetin chlus

Place: Mumbai Date : 30 April 2024

MINDSPACE BUSINESS PARKS REIT RN:IN/REIT/19-20/003

Condensed Consolidated Financial Statements

(All amounts are in Rs. millions unless otherwise stated)

B) Statement of Total Return at Fair Value (Attributable to unit holders of Mindspace REIT)

S.No	Particulars	For the half year ended 31 March 2024 (unaudited)*	For the half year ended 30 September 2023 (unaudited)	For the half year ended 31 March 2023 (unaudited)*	For the year ended 31 March 2024 (audited)	For the year ended 31 March 2023 (audited)
A	Total comprehensive Income	2,563	2,687	863	5,250	2,830
В	Add: Changes in fair value not recognised in total comprehensive income (refer Note below)	9,595	1,653	8,083	11,249	14,847
C (A+B)	Total Return	12,158	4,340	8,946	16,499	17,677

1 Measurement of fair values:

The fair values of Investment property, Property, plant and equipment, Investment property under construction and Capital work-in-progress are solely based on an independent valuation performed by an external property valuer ("independent valuer"), having appropriately recognised professional qualification and recent experience in the location and category of the properties being valued.

2 In the above statement, changes in fair value not recognised for the year ended 31 March 2024, year ended 31 March 2023, half year ended 31 March 2024, half year ended 30 September, 2023 and half year ended 31 March 2024, half year ended 31 March 2024, half year ended 30 September, 2023 and half year ended 31 March 2024, half year ended 31 March 2024, half year ended 30 September, 2023 and half year ended 31 March 2024, half year ended 31 March 2024, half year ended 30 September, 2023 and half year ended 31 March 2024, half year ended 31 March 2024, half year ended 30 September, 2023 and half year ended 31 March 2024, half year ended 30 September, 2023 and half year ended 31 March 2024, half year ended 30 September, 2023 and half year ended 31 March 2024, half year ended 30 September, 2023 and half year ended 31 March 2024, half year ended 30 September, 2023 and half year ended 31 March 2024, half year ended 31 March 2024, half year ended 30 September, 2023 and half year ended 31 March 2024, half year ende

*Refer Note 50

Significant accounting policies - refer note 3

4-52

Sc the accompanying notes to the Condensed Consolidated Financial Statements As a pricur report of even date attached:

For Deloitte Haskins & Sells LLP

Chartered Accountants

Firm's registration number: 117366W/W-100018

Nilesh Shah

Partner

Membership number: 49660

Place: Mumbai Date: 30 April 2024 for and on behalf of the Board of Directors of

K Raheja Corp Investment Managers Private Limited (Formerly known as K Raheja Corp Investment Managers LLP)

as the Manager to Mindspace Business Parks REIT)

Director

Chief Executive Officer

Preeti N. Chheda Chief Financial Officer

fuerti vcheva

DIN: 00029010

Place: Mumbai

Date: 30 April 2024

Place: Mumbai

Date: 30 April 2024

Place: Mumbai

Date: 30 April 2024

MINDSPACE BUSINESS PARKS REIT
RN:INREIT/19-20/003
Condensed Consolidated Financial Statements
Disclosure pursuant to SEBI master circular no. SEBI/HO/IDDHS-PoD-ZIP/CIR/2023/116
(All amounts in Rs. million unless otherwise stated)

Net Distributable Cash Flows (NDCF) pursuant to guidance under Chapter 3, Paragraph 3.20 to SEBI master circular no. SEBUHO/IDDHS-PoD-2/P/C.IR/2023/116 (i) Mindspace REIT Standa ... e

Sr. no.	Description	For the quarter ended 31 March 2024 (Unaudited)	For the quarter ended 31 December 2023 (Unaudited)	For the quarter ended 31 March 2023 (Unaudited)	For the half year ended 31 March 2024 (Unaudited)	For the half year ended 30 September 2023 (Unaudited)	For the half year ended 31 March 2023 (Unaudited)	For the year ended 31 March 2024 (Audited)	For the year ended 31 March 2023 (Audited)
2	Cash flows received from Asset SPVs including but not limited to:								
٠	interest	794	840	532	1,634	1,414	1,036	3,048	2,388
,	dividends (net of applicable taxes)	2,646	2,640	2,709	5,286	5,266	5,380	10,552	10,662
:00	repayment of REIT Funding		(40)	(6)	me	5565	1	16	991
٠	proceeds from buy-backs/ capital reduction (net of applicable taxes)	Jun	3(4)	3	311	901	ā	•	,•
,	redemption proceeds from preference shares or any other similar instrument	Ķ	10	93	şe.	•6	¥0	¥)	Ŕ
SI SI ec	Add: Proceeds from sale of investments, assets, sale of shares of Asset SPVs, liquidation of any other asset or investment (incl. cash equivalents) or any form of fund raise at Mindspace REIT level adjusted for the following: (2)	6,564	5,906	15,610	12,470	18,809	19,354	31,279	43,449
54	applicable capital gains and other taxes, if any	10.	•17	*))	W.	40	Ţij.	¥0.5	Ď
•	debts settled or due to be settled from sale proceeds	8	17.	()	(%	0	8.0	Sit.	8
•	transaction costs	E	T E	9	100	(0)	36	100	(26)
55	proceeds re-invested or planned to be reinvested in accordance with the REIT regulations	ĸ	*:	80	*I	×	×	к	£
٠	any acquisition	94	2	9	,	Ð	9	114	9
٠	investments as permitted under the REIT regulations	(1,000)		£000	(1,000)		6	(1,000)	
	lending tosset SPVs	(5,564)	(3,926)	(14,627)	(6,490)	(18,809)	(18,370)	(28,299)	(37,440)
ĕ	as maybe deemed necessary by the Manager	ė	6.	T Q	:10	(40)		(4))	
3. A A s. ii	Add: Proceeds fro: sale of investments, assets or sale of shares of Asset SPVs not distributed pursuant to an earlier plan to re-invest in accordance with the REIT Regulations, if such proceeds are not intended to be invested subsequently	907	ř	ė.	*	K	Ē	į.	E





Add: Any other income received by Mindspace REIT not captured herein	ıtıred	ř	4	2	ø	9	10	12	16	31
5. Less: Any other expenses paid by Mindspace REIT noi captured herein.	red herein		(9)	(12)	(12)	(18)	(25)	(30)	(43)	(34)
Less: Any expense in the nature of capital expenditure at Mindspace 6_{i} REIT level	dspace	5		A)	×	® (wj	ì	×	¥
Less: Net debt repayment / (drawdown), redemption of preference shares / debentures / any other such instrument / premiums / any other obligations / liabilities, etc., as maybe decined necessary by the Manager	preference any other ry by the	5	⊊ ×	(2,000)	(186)	(2,000)	2	(983)	(2,000)	(5,983)
Add/Less: Other adjustments, including but not limited to net changes 8; in security deposits, working capital, etc., as may be deemed necessary by the Manager ⁽³⁾	et changes necessary		(94)	(45)	(111)	(139)	(123)	(200)	(262)	(324)
Less: Interest paid on external debt borrowing at Mindspace REIT $_{\rm 9}$. level	REIT	45	(503)	(530)	(257)	(1,033)	(818)	(482)	(1,851)	(1,351)
10. Less: Income tax and other taxes (if applicable) at the standalone Mindspace REIT level	lone		(2)	(3)	ω	(5)	(5)	(12)	(10)	(11)
Net Distributable Cash Flows (NDCF)		2,8	2,839	2,872	2.860	5,711	5,718	5,715	11,430	11,355

A STATE OF THE STA

1. The Board of Directors of the Manager to the Trust, in their meeting held on 30 April 2024, has acclared distribution to unitholders of Rs 4,77 pcr unit which aggregates to Rs 5,72 pcr unit in the quarter ended 31 March 2024, The distributions of Rs 4,77 pcr unit comprises Rs, 4,31 pcr unit in the form of interest payment, 4long with the distribution of Rs 14,39 pcr unit for the nine months ended 2: December 2023, the cumulative distribution for the year ended 31 March 2024 aggregates to Rs 19,36 pcr unit

2. Repayment of REIT funding which is further lent to SPVs has been captured unde: "Liquidation of assets"

3, Lending to and repayment from SPVs within the same period has been adjusted under "Other Adjustments" and includes iona given by REFT to SPV out of surplus funds or repayment af such loan,

for and on behalf of the Board of Directors of K Raheja Corp Investment Managers Private Limited (Formerly known as K Raheja Corp Investment Managers LLP)

es the Macager to Mindspace Business Parks REIT)

4. NDCF is calculated on quarterly basis and amount presented for the half year and year end is mathematical summation of quarterly numbers.

As per our report of even date attached.

for Deloitte Haskins & Sells LLP

Chartered Accountants

Firm's registration number: 117366W/W-100018

Nilesh Shah

Membership number: 49660

Place: Mumbai Date: 30 April 2024

Chief Executive Officer Ramesh Nair

Place Mumbai Date: 30 April 2024

Place, Mumbai Date: 30 April 2024

Neel C. Rail DIN: 00025010 Director

pute wellow

Preeti N. Chheda Chief Financial Officer

Place: Mumbai Date: 30 April 2024

RN:IN/REIT/19-20/003

Condensed Consolidated Financial Statements

Disclosure pursuant to SEBI master circular no. SEBI/HO/DDHS-PoD-2/P/CIR/2023/116

(All amounts are in Rs. million unless otherwise stated)

Additional disclosures as required by Chapter 3, Paragraph 3.20 to SEBI master circular no. SEBI/HO/DDHS-PoD-2/P/CIR/2323/116

Net Distributable Cash Flows (NDCF) pursuant to guidance under Chapter 3, Paragraph 3.20 to SEBI master circular no. SEBI/3O/DDHS-PoD-2/P/CIR/2023/116

(ii) Calculation of net distributable cash flows at each Asset SPV

For the quarter ended 31 March 2024 pursuant to guidance under Chapter 3, Paragraph 3.20 to SEBI master circular no. SEBI/HO/DDHS-PoD-2/P/CIR/2023/116⁽³⁾

				1						-
r. no. Description	Avacado	MBPPL	Horizonview	Gigaplex	KRC Infra Intime	Intime	KRIT	Sundew	Sundew Elimination	Total
l. Profit after tax as per Statement of profit and loss/income and expenditure (standalone) (A)	130	574	(129)	(33)	103	239	141	515	ŧ	1,540
2. Add: Depreciation and amortisation as per Statement of profit and loss/income and expenditure	29	150	44	159	81	19	38	121		641
 Add/less: Loss/gain on sale of real estate assets Add: Proceeds from sale of real estate assets, liquidation of any other asset or investment (incl. cash equivalents) or any form of fund raise at the Asset SPV level adjusted for the following: 	230	1,400	1,000	224	410	e à	870	370	(1,020)	3,484
debts settled or due to be settled from sale proceeds	£1	9	£6.	×	4)	10	*	8	1/2	¥6
· transaction costs	se	() E	90	(30)	31	ī	9	(3)	Ţ	-1
 proceeds re-invested or planned to be reinvested in accordance with the REIT Regulations. 	· (P		9	. 10	3	ř	ř	8	*	16
· any acquisition	ĸ	V.	¥		3	9	ž		160	100
investment in any form as permitted under the REIT Regulations	*0	X.	K	6	E	*/:	Ė	*	r	0
as may be deemed necessary by the Manager	20.	Ť	794	ğ	ě	ď	16	14	14,	B
Add: Proceeds from sale of real estate assets not distributed pursuant to an earlier plan to re-invest, if such proceeds are not intended to be invested subsequently	*		٠	•	×	ř	¥ G	*	. *	*
Add/less: Any other item of non-cash expense / non cash income (net of actual cash flows for these items), as may be deemed necessary by the Manager.	61	(2)	20	81	121	28	31	185	.¥	483
For example, any decrease/increase in carrying amount of an asset or of a liability recognised in statement of profit and loss/income and expenditure on measurement of the asset or the liability at fair value, interest cost as per effective interest rate method, deferred tax, lease rents recognised on a straight line havis ere.	r.	ŝ	Ε,	Ď.	Ē	•	Tass	uĝi	Cart	(4 .)
7. Add: Cash flow received from Asset SPV and investment entity, if any including (applicable for Holdco only, to the extent not covered above):	Ĭ	*	ж	¥	š	×	x	¥	*	
repayment of the debt in case of investments by way of debt	Ü		ж	9	9	3	3		24	
proceeds from buy-backs/ capital reduction	*	*	*:	(i)	Š	*	×	¥S	,	Ŀ
8. Add; Interest on borrowings from Mindspace REIT (5)	16	77	150	306	214	6	20	11	(1)	794
9. Add/Less: Other adjustments, including but not limited to net changes in security deposits, working	(11)	(211)	(21)) (125)	132	26	(15)	6	(4)	(146)
capital, etc., as may be deemed necessary by the Manager $^{(2)}$ $^{\alpha}$ $^{(4)}$										







10. Less: Any expense in the nature of capital expenditure including capitalized interest thereon (to the	(20)	(42)	(9)	(6) (428)	(862)	(138)	(862) (138) (703) (148)	(148)	Ü	(2,347)
parties other than Mindspace REIT), overheads, etc. (4)										
11. Less: Net debt repayment / (drawdown) / redemption of preference shares / debentures / any other	(127)	(774)	108	114	127	41	41 (107) (213)	(213)	ë	(831)
such instrument / premiums / accrued interest / any other obligations / liabilities etc., to parties other										
than Mindspace REIT, as may be deemed necessary by the Manager										
12. Less: Proceeds to shareholders other than Mindspace REIT through buyback of shares/ capital	¥	×	ž	ĸ		(33)	(33) (28)	(94)	Ü	(155)
reduction/ dividend paid on preference or equity capital, buyback distribution tax if any paid on the										
same, and further including buyback distribution tax, if applicable on distribution to Mindspace										
REIT										
Total Adjustments (B)	136	865	1,295	331	223	14	901	223 14 106 241 (1,020) 1,923	(1,020)	1,923
Net Distributable Cash Flows (C)=(A+B)	266	1,171	1,166	298	326	253	247	756	(1,020)	3,463

Note 1: For the purpose of eliminations, repayment of Inter SPV loans and repayment of loans to REIT (further lent to Asset SPVs) is considered.

Note 2: Borrowing from and repayment to REIT, if any within the same quarter has been adjusted under "Other Adjustments".

Note 3: As per Chapter V, clause 16(a) of Securities and Exchange Board of India (Real Estate Investment Trusts) Regulations, 2014 as amended from time to time, the entity is required to distribute not less than 90% of net distributable cash flows of the entity to Mindspace REIT in proportion of its holding in the SPV subject to applicable provisions in the Companies Act, 2013. As per distribution policy adopted by the board of directors of The above note has been prepared as per the distribution policy adopted by the board of directors of Mindspace REIT's Manager, which is forming part of the Final offer document of Mindspace REIT and does not represent Mindspace REIT's Manager (K Raheja Corp Investment Managers Private Limited), any proceeds to shareholders other than Mindspace REIT is reduced to arrive at net distributable cash flows (NDCF). amount available for declaring dividend as per section 123 of the Companies Act, 2013 read with Declaration and Payment of Dividend Rules 2014.

Note 4: During the quarter ended March 31, 2024, in case of Horizonview, MBPPL and Sundew a total amount of Rs 194 million, 178 million and 46 million respectively have been transferred from capital expenditure to other adjustments pursuant to lease commencement of fit-outs

Note 5: Interest on borrowings from Mindspace REIT includes the interest paid to Mindspace REIT and the interest accrued but not paid is considered in the item no.9 (Add/Less: Other adjustments, including but not limited to net changes in security deposits, working capital, etc., as may be deemed necessary by the Manager).

Note 6: In case of Horizonview, the balance in book overdraft for previous quarter disclosed under Other Current Financial liabilities are considered to determine net distributable cash flow for the current quarter.

As per our report of even date attached:

for Deloitte Haskins & Sells LLP

Chartered Accountants

Firm's registration number: 117366W/W-100018

Nilesh Shah

Partner

Membership number: 49660

Place: Mumbai Date : 30 April 2024

Ramesh Nair Chief Executive Officer

K Raheja Corp Investment Managers Private Limited (Formerly known as K Raheja Corp Investment

for and on behalf of the Board of Directors of

fanager to the Mindspace Business Parks REIT)

(anagers LLP)

;

Place: Mumbai Date : 30 April 2024

Date: 30 April 2024

DIN: 00029010 Place: Mumbai

Preeti N. Chheda Chief Financial Officer

Chief i manciai Office

Place: Mumbai Date: 30 April 2024

RN:IN/REIT/19-20/003

Condensed Consolidated Financial Statements

Disclosure pursuant to SEBI master circular no. SEBI/HO/DDHS-PoD-2/P/CIR/2023/116

(All amounts are in Rs. million unless otherwise stated)

Net Distributable Cash Flows (NDCF) pursuant to guidance under Chapter 3, Paragraph 3.20 to SEBI master circular no. SEBI/HO/DDHS-PoD-2/P/CIR/2023/116 Additional disclosures as required by Chapter 3, Paragraph 3.20 to SEBI master circular no. SEBI/HO/DDHS-PoD-2/P/CIR/2023/116 (ii) Calculation of net distributable cash flows at each Asset SPV

For the quarter ended 31 December 2023 pursuant to guidance under Chapter 3, Paragraph 3.20 to SEBI master circular no. SEBI/HO/DDHS-PoD-2/P/CIR/2023/116(3)

Sr. no. Description	Avacado	MBPPL	Horizonview	Gigaplex	Gigaplex KRC Infra Intime	Intime	KRIT	Sundew	Sundew Elimination	Total
1. Profit after tax as per Statement of profit and loss/income and expenditure (standalone) (A)	138	602	(151)	(9)	27	223	165	530		1,528
2. Add: Depreciation and amortisation as per Statement of profit and loss/income and expenditure	28	147	44	158	98	18	38	121	E	640
3. Add/less: Loss/gain on sale of real estate assets	Ž	*	10	E	Ř	30	Y.	E	10	×
4. Add: Proceeds from sale of real estate assets, liquidation of any other asset or investment (incl. cash equivalents) or any form of fund raise at the Asset SPV level adjusted for the following:	120	246	420	380	ā	à	э	9	(1,166)	19
· debts settled or due to be settled from sale proceeds	ŧ	,	*	٠	ē	٠	*	g:	×	×
ransaction costs	÷	9	: 00	i	į.	9	'n	r	: 0	10
 proceeds re-invested or planned to be reinvested in accordance with the REIT Regulations. 		9		9	Я	16	. 74	ä	68	ж
· any acquisition	ğ	ě	g	30%	Ø	į	9	79	a	31
investment in any form as permitted under the REIT Regulations	•		*	*	ŧ	ě	2	86	×	
as may be deemed necessary by the Manager	(2)	6	K	ĕ	ÿ	5	ĸ	r	1	E
Add: Proceeds from sale of real estate assets not distributed pursuant to an earlier plan to re-invest, if such proceeds are not intended to be invested subsequently	9	98	×	3	*	3	×	36	х	S#.
6, Add/less. Any other item of non-cash expense / non cash income (net of actual cash flows for these items), as may be deemed necessary by the Manager.	14	09	17	76	7.1	35	23	164	to .	460
For example, any decrease/increase in carrying amount of an asset or of a liability recognised in statement of profit and loss/income and expenditure on measurement of the asset or the liability at fair value, interest cost as per effective interest rate method, deferred tax, lease rents recognised on	₩:	<u>R</u>	•	š	8.	$U_{\widehat{\mathcal{A}}}$	6.	e:	F2	e.
a straight line basis, etc.			c		5	2				
7. Add: Cash flow received from Asset SPV and investment entity, if any including (applicable for Holdco only, to the extent not covered above):	8	<u> </u>	•	*	*	8	196	*	U.	ě
repayment of the debt in case of investments by way of debt	10	57.0	9.	10	100		() (()•	39	ÿ
proceeds from buy-backs/ capital reduction	*	•	×	9		ř	+(*)	*	٠	ě
8. Add: Interest on borrowings from Mindspace REIT (5)	13	75	162	317	224	Ü	38	12	£i	841
9. Add/Less: Other adjustments, including but not limited to net changes in security deposits, working	(37)	(22)	(14)	(46)	325	34	(116)	71	*/	196
capital, etc., as may be deemed necessary by the Manager $^{(J)}$ $^{\alpha}$ $^{(4)}$										





10. Less: Any expense in the nature of capital expenditure including capitalized interest thereon (to the	(16)	(286)	(98)	(395)	(1,236)	(39)	(786)	(153)	•	(2,997)
parties other than Mindspace REIT), overheads, etc. (4)										
11. Less: Net debt repayment / (drawdown) / redemption of preference shares / debentures / any other	_	126	(224)	(180)	1,164	40	2,368	174	ĵį.	3,469
such instrument / premiums / accrued interest / any other obligations / liabilities etc., to parties other										
than Mindspace I:EII, as may be deemed necessary by the Manager										
12. Less: Proceeds to shareholders other than Mindspace REIT through buyback of shares/ capital	(*)		*	ж	ж	(33)	(33)	(66)	ě	(171)
reduction/ dividend paid on preference or equity capital, buyback distribution tax ir any paid on the										
same, and further including buyback distribution tax, if applicable on distribution to Mindspace										
REIT										
Total Adjustments (B)	123	347	319	310	634	55	55 1,526	290	(1,166)	2,438
Net Distributable Cash Flows (C)= $(A+B)$	261	949	168	304	199	278 1,691	1,691	820	(1,166)	3,966

Note 1: For the purpose of eliminations, repayment of Inter SPV loans and repayment of loans to REIT (further lent to Asset SPVs) is considered.

Note 2: Borrowing from and repayment to REIT, if any within the same quarter has been adjusted under "Other Adjustments"

Note 3: As per Chapter V, clause 16(a) of Securities and Exchange Board of India (Real Estate Investment Trusts) Regulations, 2014 as amended from time to time, the entity is required to distribute not less than 90% of net distributable cash flows of the entity to Mindspace REIT in proportion of its holding in the SPV subject to applicable provisions in the Companies Act, 2013. As per distribution policy adopted by the board of directors of The above note has been prepared as per the distribution policy adopted by the board of directors of Mindspace REIT's Manager, which is forming part of the Final offer document of Mindspace REIT and does not represent Mindspace REIT's Manager (K. Raheja Corp Investment Managers Private Limited), any proceeds to shareholders other than Mindspace REIT is reduced to arrive at net distributable cash flows (NDCF). amount available for declaring dividend as per section 123 of the Companies Act, 2013 read with Declaration and Payment of Dividend Rules 2014.

Note 4: During the quarter ended December 31, 2023, in case of Horizonview and MBPPL a total amount of Rs 85 million and 22 million respectively have been transferred from capital expenditure to other adjustments pursuant to lease commencement of fit-outs

Note 5: Interest on borrowings from Mindspace REIT includes the interest paid to Mindspace REIT and the interest accrued but not paid is considered in the item no.9 (Add/Less: Other adjustments, including but not limited to net changes in security deposits, working capital, etc., as may be deemed necessary by the Manager).

Note 6: In case of Horizonview, the balance in book overdraft disclosed under Other Current Financial liabilities are added to determine net distributable cash flow for the current quarter.

As per our report of even date attached:

for Deloitte Haskins & Sells LLP

Chartered Accountants

Firm's registration number: 117366W/W-100018

Nilesh Shah

Membership number: 49660

Place: Mumbai

Date: 30 April 2024

K Raheja Corp Investment Managers Private Limited (Formerly known as K.Raheja Corp Investment

for and on behalf of the Board of Directors of

Manager to the Mindspace Business Parks REIT)

(anagers LLP)

Chief Executive Officer

Date: 30 April 2024 Place: Mumbai

Date: 30 April 2024

DIN: 00029010 Place: Mumbai

Preeti N. Chheda

Place: Mumbai

Chief Financial Officer

Date: 30 April 2024

RN:IN/REIT/19-20/003

Condensed Consolidated Financial Statements

Disclosure pursuant to SEBI master circular no. SEBI/HO/DDHS-PoD-2/P/CIR/2023/116

(All amounts are in Rs. million unless otherwise stated)

Net Distributable Cash Flows (NDCF) pursuant to guidance under Chapter 3, Paragraph 3.20 to SEBI master circular no. SEBI/HO/DDHS-PoD-2/P/CIR/2023/116 Additional disclosures as required by Chapter 3, Paragraph 3.20 to SEBI master circular no. SEBI/HO/DDHS-PoD-2/P/CIR/2023/116

For the quarter ended 31 March 2023 pursuant to guidance under Chapter 3, Paragraph 3.20 to SEBI master circular no. SEBI/HO/DDHS-PoD-2/P/CIR/2023/116

(ii) Calculation of net distributable cash flows at each Asset SPV

								- 1		ľ
Sr. no. Description	Avacado	MBPPL	Horizonview	Gigaplex	KRC Infra	Intime	KRIT	Sundew	Elimination (1)	l otal
1. Profit after tax as per Statement of profit and loss/income and expenditure (standalone) (A)	135	338	(188)	(312)	35	285	33	236	0	562
2. Add: Depreciation and amortisation as per Statement of profit and loss/income and expenditure	28	156	34	149	69	91	32	104	¥.	588
3. Add/less: Loss/gain on sale of real estate assets	i e	0	78	()	ē	•	38	0	1 m	,
4. Add: Proceeds from sale of real estate assets, liquidation of any other asset or investment (incl. cash	25	845	388	2,608	1,747	20	2,155	635	(3,831)	4,567
equivalents) or any form of fund raise at the Asset SPV level adjusted for the following:										
· debts settled or due to be settled from sale proceeds	it.	ж	<u>a</u>	*))	٠	(0)			(1)
transaction costs	52	e :	T.	ě.	1	ŧ	C	Ü	Ę	16.
 proceeds re-invested or planned to be reinvested in accordance with the REIT 	ä	×	ű.	Ü	3	()	×	i.	iii	ж
Regulation					j					
· any acquisition	ē	((4	Ni.	\ <u>(</u>	(()		9	٠	S¥	9
investment in any form as permitted under the REIT Regulations	ř	w	Ÿ	*	è	£	*	¥.	v	×
as may be deemed necessary by the Manager	3	(0.)	a a	9	9	9	э	'n	q	II)
5. Add: Proceeds from sale of real estate assets not distributed pursuant to an earlier plan to re-invest,	×	×	×	*	Ŷ	×	×	×	*	*/
if such proceeds are not intended to be invested subsequently										
6. Add/less: Any other item of non-cash expense / non cash income (net of actual cash flows for these	36	269	23	306	31	(29)	199	450	36	1,285
items), as may be deemed necessary by the Manager. (4)										
For example, any decrease/increase in carrying amount of an asset or of a liability recognised in		9 00	*1	£	Ğ	93	e.	ĸ	ĸ	E
statement of profit and loss/income and expenditure on measurement of the asset or the liability at										
fair value, interest cost as per effective interest rate method, deferred tax, lease rents recognised on										
a straight line basis, etc.										
7. Add: Cash flow received from Asset SPV and investment entity, if any including (applicable for	¥	*	W	30	i	ě	87	*	×	Ē
Holdco only, to the extent not covered above):										
repayment of the debt in case of investments by way of debt	•	×	(8)	٠	*	*		*.	х	ê
proceeds from buy-backs/ capital reduction	142	ŧ	É	Ē	ij	9	(d)	(A	(0)	į
8. Add: Interest on borrowings from Mindspace REIT	76	47	76	195	130	9	19	39	D	532
9. Add/Less: Other adjustments, including but not limited to net changes in security deposits, working	(4)	55	42	(345)	(009)	41	(25)	227	K	(609)
capital, etc., as may be deemed necessary by the Manager (2)							7			
10. Less: Any expense in the nature of capital expenditure including capitalized interest thereon (to the	(62)	(195)	(106)	41	(1,242)	(25)	(163)	(169)	59	(1,921)
parties other than Mindspace REIT), overheads, etc. (5)										
of preference shares / debentures /	123	(932)	(192)	(2,428)	(35)	ě	63	(736)	2,711	(1,426)
such instrument / premiums / accrued interest / any other obligations / liabilities etc., to parties										
other than Mindspace REIT, as may be deemed necessary by the Manager				1	louin.					





12. Less: Proceeds to shareholders other than Mindspace REIT through buyback of shares/ capital reduction/ dividend paid on preference or equity capital, buyback distribution tax if x y paid on the same, and further including buyback distribution tax, if applicable on distribution to Mindspace REIT	*	*	É	* .1	*	
("Otal Adjustments (B)	147	245	265	526	100	
Net Distributable Cash Flows (C)=(A+B)	282	583	77	214	135	` `

(246)

(81)

(132)

(33)

3,332

(1,120)(1,120)

705

2,148 2,181

(10)

Note 1: For the purpose of eliminations, repayment of Inter SPV loans and repayment of loans to REIT (further lent to Asset SPVs) is considered.

Note 2: Borrowing from and repayment to REIT, if any within the same quarter has been adjusted under "Other Adjustments".

Note 3: As per Chapter V, clause 16(a) of Securities and Exchange Board of India (Real Estate Investment Trusts) Regulations, 2014 as amended from time to time, the entity is required to distribute not less than 90% of net distributable cash flows of the entity to Mindspace REIT in proportion of its holding in the SPV subject to applicable provisions in the Companies Act, 2013. As per distribution policy adopted by the board of directors of Mindspace REIT's Manager (K Raheja Corp Investment Managers Private Limited), any proceeds to shareholders other than Mindspace REIT is reduced to arrive at net distributable cash flows (NDCF),

The above note has been prepared as per the distribution policy adopted by the board of directors of Mindspace REIT's Manager, which is forming part of the Final offer document of Mindspace REIT and does not represent amount available for declaring dividend as per section 123 of the Companies Act, 2013 read with Declaration and Payment of Dividend Rules 2014.

buildings. It has received concurrence from TSIIC on 13 March 2023 for redevelopment

Note 5: In case of Gigaplex, adjusted for reimbursement for power infrastructure and any other modification to investment property as required and reimbursed by tenant

Note 4: In case of KRIT, amount includes written down value (in SPV) of the buildings bearing nos. 7 & 8 and plant and machinery and other items attached to the buildings amounting Rs 282 million on account of demolition of the said

As per our report of even date attached:

for Deloitte Haskins & Sells LLP

Chartered Accountants

Firm's registration number: 117366W/W-100018

Nilesh Shah

Membership number: 49660

Date: 30 April 2024 Place: Mumbai

Chief Executive Officer Ramesh Nai

K Raheja Gorp Investment Managers Private Limited (Formerly known as K Raheja Corp Investment

nager to the Mindspace Business Parks REIT)

ing as N

for and on behalf of the Board of Directors of

purity welless

Preeti N. Chheda Chief Financial Officer

Place: Mumbai

Date: 30 April 2024

Date: 30 April 2024

DIN: 00029010 Place: Mumbai

Place: Mumbai

Date: 30 April 2024

RN:1N/REIT/19-20/003

Condensed Consolidated Financial Statements

Disclosure pursuant to SEBI master circular no. SEBI/HO/DDHS-PoD-2/P/CIR/2023/116

(All amounts are in Rs. million unless otherwise stated)

(ii) Calculation of net distributable cash flows at each Asset SPV

Net Distributable Cash Flows (NDCF) pursuant to guidance under Chapter 3, Paragraph 3.20 to SEBI master circular no. SEBI/HO/DDHS-PoD-2/P/CIR/2023/116 Additional disclosures as required by Chapter 3, Paragraph 3.20 to SEBI master circular no. SEBI/HO/DDHS-PoD-2/P/CIR/2023/116

For the half year ended 31 March 2024 pursuant to guidance under Chapter 3, Paragraph 3.20 to SEBI master circular no. SEBI/HO/DDHS-PoD-2/P/CIR/2023/116

Sr. no. Description	Avacado	MBPPL	Horizonview	Gigaplex	KRC Infra	Intime	KRIT	Sundew	Sundew Elimination	Total
1. Profit after tax as per Statement of profit and loss/income and expenditure (standalone) (A)	268	1,176	(280)	(39)	130	462	306	1,045		3,068
2. Add: Depreciation and amortisation as per Statement of profit and loss/income and expenditure	57	297	88	317	191	36	16	241	ä	1,279
3 Add/less: Loss/gain on sale of real estate assets	×	•	Ĭ.	3674	£:	•	ř	•	•	e
4. Add: Proceeds from sale of real estate assets, liquidation of any other asset or investment (incl. cash equivalents) or any form of fund raise at the Asset SPV level adjusted for the following:	350	1,646	1,420	604	410	•	870	370	(2,186)	3,484
* debts settled or due to be settled from sale proceeds	¥.	9	9)	•10	II)	ı G	÷	×		((*)
· Iransaction costs	9)	£	100	((0))	183		٠	٠	9	()
 proceeds re-invested or planned to be reinvested in accordance with the REIT Regulations. 	•	0.10 0.10	(1)	21	19	ii.	()	Ä	3	a.
· any acquisition	7	3	*	*	Ē	Ė	Œ	<u> </u>	***************************************	•
investment in any form as permitted under the REIT Regulations	ě	*	8	•	9	è	ě	•	•)	1 0
as may be deemed necessary by the Manager	*	*		10	Ŷ	ij.	ĝ(•	ij.	, to
5. Add: Proceeds from sale of real estate assets not distributed pursuant to an earlier plan to re-invest,	£	i)		•11	è			•		S * R
if such proceeds are not intended to be invested subsequently	7.0	20	36	157	101	79	7.5	340	9	945
 Add/less: Any other item of non-cash expense / non cash income (net of actual cash flows for ulese items), as may be deemed necessary by the Manager. (4) 	9 4	00	90	()		5	1	Ì		7
For example, any decrease/increase in carrying amount of an asset or of a liability recognised in	È	45	r	Ē	•	•	•	•	040	700
statement of profit and loss/income and expenditure on measurement of the asset of the fiability at fair value, interest cost as per effective interest rate method, deferred tax, lease rents recognised on a straight line basis, etc.										
7. Add: Cash flow received from Asset SPV and investment entity, if any including (applicable for	<u>.</u>	•	Si .	9		•	ï	9)	×	ř
Holdco only, to the extent not covered above):										
 repayment of the debt in case of investments by way of debt 	×	×	î	*	•)	E	90	e	Ñ
proceeds from buy-backs/ capital reduction	٠	30	£	•	Ě	Û	¥6	•	i)	•
8. Add: Interest on horrowings from Mindspace REIT (6)	29	152	312	622	438	•	58	23	E	1,634
9. Add/Less: Other adjustments, including but not limited to net changes in security deposits, working	(47)	(233)	(35)	(171)	457	131	(131)	08		51
capital, etc., as may be deemed necessary by the Manager (2), (4)			Skins							15





(10)	(370)	(76)	(\$79)	(2,098)	(1/0)	(7,098) (1/0) (1,489)	(200)	į	(3,244)
(126)	(647)	(116)	(65)	1,290	81	2,261	(39)	9	2,638
×		(i)		00	(99)	(99)	(193)		(326)
				ō.					
259	945	1,614	641	857	69	1,632	531	(2,186)	4,361
527	2,121	1,334	602	286	531	1,938	1,576	(2,186)	7,430
., .,	126)		(647) - 945 2,121	(647) (116) (65)	(647) (116) (65)	(647) (116) (65)	(647) (116) (65)	(647) (116) (65)	(647) (116) (65) 1,290 81 2,261 (66) (66) 945 1,614 641 857 69 1,632 2,121 1,334 602 987 531 1,938 1

Note 1: For the purpose of eliminations, repayment of Inter SPV loans and repayment of loans to REIT (further lent to Asset SPVs) is considered.

Note 2: Borrowing from and repayment to REIT, if any within the same half year has been adjusted under "Other Adjustments".

Note 3: As per Chapter V, clause 16(a) of Securities and Exchange Board of India (Real Estate Investment Trusts) Regulations, 2014 as amended from time to time, the entity is required to distribute not less than 90% of net distributable cash flows of the entity to Mindspace REIT in proportion of its holding in the SPV subject to applicable provisions in the Companies Act, 2013. As per distribution policy adopted by the board of directors of Mindspace REIT's Manager (K Raheja Corp Investment Managers Private Limited), any proceeds to shareholders other than Mindspace REIT is reduced to arrive at net distributable cash flows (NDCF).

The above note has been prepared as per the distribution policy adopted by the board of directors of Mindspace REIT's Manager, which is forming part of the Final offer document of Mindspace REIT and does not represent amount available for declaring dividend as per section 123 of the Companies Act, 2013 read with Declaration and Payment of Dividend Rules 2014.

Note 4: During the half year ended March 31, 2024, in case of Horizonview, MBPPL and Sundew a total amount of Rs 279 million, 200 million and 46 million respectively have been transferred from capital expenditure to other

Note 5: NDCF is calculated on quarterly basis and amount presented for the half year end is mathematical summation of quarterly numbers.

adjustments pursuant to lease commencement of fit-outs.

Note 6: Interest on borrowings from Mindspace REIT includes the interest paid to Mindspace REIT and the interest accrued but not paid is considered in the item no.9 (Add/Less: Other adjustments, including but not limited to net changes in security deposits, working capital, etc., as may be deemed necessary by the Manager).

As per our report of even date attached:

for Deloitte Haskins & Sells LLP

Chartered Accountants

Firm's registration number: 117366W/W-100018

Membership number: 49660

Nilesh Shah

Date: 30 April 2024 Place: Mumbai

Chief Executive Officer

K Raheja Corp Investment Managers Private Limited (Formerly known as K Raheja Corp Investment

for and on behalf of the Board of Directors of

acting as Manager to the Mindspace Business Parks REIT

Managers LLP

Place: Mumbai

Date: 30 April 2024

Date: 30 April 2024

DIN: 00029010 Place: Mumbai

Chief Financial Officer Preeti N. Chheda

Date: 30 April 2024 Place: Mumbai

RN:IN/REIT/19-20/003

Condensed Consolidated Financial Statements

Disclosure pursuant to SEBI master circular no. SEBI/HO/DDHS-PoD-2/P/CIR/2023/116

(All amounts are in Rs. million unless otherwise stated)

Net Distributable Cash Flows (NDCF) pursuant to guidance under Chapter 3, Paragraph 3.20 to SEBI master circular no. SEBI/HO/DDHS-PoD-2/P/CIR/2023/116 Additional disclosures as required by Chapter 3, Paragraph 3.20 to SEBI master circular no. SEBI/HO/DDHS-PoD-2/P/CIR/2023/116 (ii) Calculation of net distributable cash flows at each Asset SPV

For the half year ended 30 September 2023 pursuant to guidance under Chapter 3, Paragraph 3.20 to SEBI master circular no. SEBI/HO/DDHS-PoD-2/P/CIR/2023/116

c										1
Sr. no. Description	Avacado	MBPPL	Horizonview	Gigaplex	KRC Infra Intime	Intime	KRIT	Sundew	Sundew Elimination	Total
1. Profit after tax as per Statement of profit and loss/income and expenditure (standalone) (A)	255	1,158	(322)	(09)	107	466	375	1,091		3,070
2. Add: Depreciation and amortisation as per Statement of profit and loss/income and expenditure	56	292	73	315	162	35	72	241	,	1,246
3. Add/less: Loss/gain on sale of real estate assets	Ē	*		ě	*	*	X	¥	æ	×
4. Add: Proceeds from sale of real estate assets, liquidation of any other asset or investment (incl. cash equivalents) or any form of fund raise at the Asset SPV level adjusted for the following:	1,216	980'9	3,200	4,280	2,475	1,476	2,025	170	(10,928)	10,000
debts settled or due to be settled from sale proceeds		į.		3	G	ä	t	×	х	
· transaction costs	i	٠	٠		ě	ŧ	ж	*	*	*
 proceeds re-invested or planned to be reinvested in accordance with the REIT Regulations. 	Ñ	ŧ!	4 11.	ij	8	EV.	C	ε	Tel	ğ
· any acquisition	£	8	ŧ	ij.	P	Ļ	100	100	c (C)	(6)
investment in any form as permitted under the REIT Regulations	9	i i	*	ě	1	į	æ		se	
as may be deemed necessary by the Manager	8	ij	*	8	8	•	X:	K	*	ì
5. Add: Proceeds from sale of real estate assets not distributed pursuant to an earlier plan to re-invest, if such proceeds are not intended to be invested subsequently	9	ğ		<u>(6</u>	ä	ji.	э	9 4	39	ā
6. Add/less: Any other item of non-cash expense / non cash income (net of actual cash flows for these items) as may be deemed necessary by the Manager (4)	37	241	(16)	79	57	26	110	245	: 100	850
For example, any decrease/increase in carrying amount of an asset or of a liability recognised in	₩)4	12	è	(8	39	α	7	39	ä
statement of profit and loss/income and expenditure on measurement of the asset or the liability at fair value, interest cost as per effective interest rate method, deferred tax, lease rents recognised on										
a straight line basis, etc.										
7. Add: Cash flow received from Asset SPV and investment entity, if any including (applicable for Holdoo only, to the extent not covered above):	•	ř	ř	ř.	ě	¥0	5 7	•()	41	67
repayment of the debt in case of investments by way of debt	*	Ÿ	*	*	*	¥	2.			v
proceeds from buy-backs/ capital reduction		ř	Ě	ic.	ť	К	187	(0)	7.67	J:#10
8. Add: Interest on borrowings from Mindspace REIT $^{(7)}$	32	66	232	555	403	٠	42	46	(a	1,414
9. Add/Less: Other adjustments, including but not limited to net changes in security deposits, working	58	(2,188)	(436)	190	1,110	(1,535)	(210)	8	ē	(3,003)
capital, etc., as may be deemed necessary by the Manager $^{(2)}$ 6, & $^{(8)}$										





10. Less: Any expense in the nature of capital expenditure including capitalized interest thereon (to the	(62)	(602)	(1,749)	(544)	(2,002)	(44)	(487)	(223)		(5,746)
parties other than Mindspace REIT), overheads, etc. $^{(5)}$ & $^{(9)}$										
11. Less: Net debt repayment / (drawdown) / redemption of preference shares / debentures / any other	(62)	(3,758)	(747)	(4,021)	(1,763)	1	116	1,612	7,922	(734)
such instrument / premiums / accrued interest / any other obligations / liabilities etc., to parties other										
than Mindspace REIT, as may be deemed necessary by the Manager					A					
12. Less: Proceeds to shareholders other than Mindspace REIT through buyback of shares/ capital		1	ı	1		(55)	(220)	(121)		(386)
reduction/ dividend paid on preference or equity capital, buyback distribution tax if any paid on the										
same, and further including buyback distribution tax, if applicable on distribution to Mindspace										
REIT										
Total Adjustments (B)	1,209	171	557	854	442	(26)	442 (26) 1,448	1,981	(3,006) 3,630	3,630
Net Distributable Cash Flows (C)=(A+B)	1,464	1,329	235	794	549	440	1,823	3,072	(3,006)	6,700

Note 1: For the purpose of eliminations, repayment of Inter SPV loans and repayment of loans to REIT (further lent to Asset SPVs) is considered.

Note 2: Borrowing from and repayment to REIT, if any within the same half year has been adjusted under "Other Adjustments".

Note 3: As per Chapter V, clause 16(a) of Securities and Exchange Board of India (Real Estate Investment Trusts) Regulations, 2014 as amended from time to time, the entity is required to distribute not less than 90% of net distributable cash flows of the entity to Mindspace REIT in proportion of its holding in the SPV subject to applicable provisions in the Companies Act, 2013. As per distribution policy adopted by the board of directors of Mindspace REIT's Manager (K Raheja Corp Investment Managers Private Limited), any proceeds to shareholders other than Mindspace REIT is reduced to arrive at net distributable cash flows (NDCF).

The above note has been prepared as per the distribution policy adopted by the board of directors of Mindspace REIT's Manager, which is forming part of the Final offer document of Mindspace REIT and does not represent amount available for declaring dividend as per section 123 of the Companies Act, 2013 read with Declaration and Payment of Dividend Rules 2014.

Note 4: In case of Gigaplex, adjusted for reimbursement for power infrastructure and any other modification to investment property as required and reimbursed by tenant

Note 5: NDCF is calculated on quarterly basis and amount presented for the half year end is mathematical summation of quarterly numbers

Note 6: In case of MBPPL and Intime, Quarter ended June 30, 2023 includes Investment in fixed deposits amounting Rs 2,600 and Rs 1,300 million respectively on account of repayment of inter SPV loans.

Note 7: Interest on borrowings from Mindspace REIT includes the interest paid to Mindspace REIT and the interest accrued but not paid is considered in the item no.9 (Add/Less: Other adjustments, including but not limited to net changes in security deposits, working capital, etc., as may be deemed necessary by the Manager). Note 8: During the period ended September 30, 2023, in case of Horizonview, Intime, Sundew and Gigaplex a total amount of Rs 671 million, 60 million, 70 million, and 70 million respectively have been transferred from capital expenditure to other adjustments pursuant to lease commencement of fit-outs

Note 9: In case of Horizonview, Refer Note 5(b) for asset acquisition

As per our report of even date attached:

for Deloitte Haskins & Sells LLP

Chartered Accountants

Firm's registration number: 117366W/W-100018

Nilesh Shah

Partner

Membership number: 49660

Place: Mumbai

Date: 29 January 2024

The Mindspace Business Parks REIT)

K Raheja Corp Investment Managers Private Limited (Formerly known as K Raheja Corp Investment

for and on behalf of the Board of Directors of

anagers as Chief Executive Officer

Place: Mumbai

Date: 29 January 2024

Date: 29 January 2024

DIN: 00029010 Place: Mumbai

Director

Chief Financial Officer Preeti N. Chheda

Place: Mumbai

Date : 29 January 2024

RN:IN/REIT/19-20/003

Condensed Consolidated Financial Statements

Disclosure pursuant to SEBI master circular no. SEBI/RO/DDHS-PoD-2/P/CIR/2023/116

(All amounts are in Rs. million unless otherwise stated)

Additional disclosures as required by Chapter 3, Paragraph 3.20 to SEBI master circular no. SEBI/HO/DDHS-PoD-2/P/CIR/2023/116

Net Distributable Cash Flows (NDCF) pursuant to guidance under Chapter 3, Paragraph 3.20 to SEBI master circular no. SEBI/HO/DDHS-PoD-2/P/CIR/2023/116 (iv) Calculation of net distributable cash flows at each Asset SPV For the half year ended 31 March 2023 pursuant to guidance under Chapter 3, Paragraph 3.20 to SEBI master circular no. SEBI/HO/DDHS-PoD-2/P/CIR/2023/116

Sr. no. Description	Avacado	MBPPL	Horizonview	Gigaplex	KRC Infra Intime	Intime	KRIT	Sundew	Elimination	Total
1. Profit after tax as per Statement of profit and loss/income and expenditure (standalone) (A)	393	804	(383)	(521)	74	556	310	782		2,015
2. Add: Depreciation and amortisation as per Statement of profit and loss/income and expenditure	53	298	69	296	134	32	71	211	×	1,164
3. Add/less: Loss/gain on sale of real estate assets	61	(0)	1	,	0.20	25	0	of.	6#0	187
4. Add: Proceeds from sale of real estate assets, liquidation of any other asset or investment (incl. cash equivalents) or any form of fund raise at the Asset SPV level adjusted for the following:	300	345	388	3,861	2,717	70	2,886	835	(6,291)	5,611
debts settled or due to be settled from sale proceeds	. 1	v	(i)	·	ř	8	ř		*	*
· transaction costs	₹	¥	•)	8)		6	ij	8	e	w
 proceeds re-invested or planned to be reinvested in accordance with the REIT 										
Regulations (4)	ŝ	¥	<u> </u>	Đ.	900	*;		ŝ	*17	ij.
· any acquisition	ð.	[4]	ğ	1	100)	9	ίĕ		,
investment in any form as permitted under the REIT Regulations	,	ū	3	×	×	8	×.	×	×	9
as may be deemed necessary by the Manager										
5. Add: Proceeds from sale of real estate assets not distributed pursuant to an earlier plan to re-invest, if such proceeds are not										
intended to be invested subsequently	*	(e	°¥	*	7		52	ķ	38	Ĩ
6. Add/less: Any other item of non-cash expense / non cash income (net of actual cash flows for these items), as may be										
deemed necessary by the Manager.(3)	117	434	42	468	36	(45)	201	536	ê	1,788
For example, any decrease/increase in carrying amount of an asset or of a liability recognised in statement of profit and loss/income and expenditure on measurement of the asset or the liability at fair value, interest cost as per effective interest rate method deferred tax, lease rents recognised on a straight line basis, etc.		ĸ		ř	٠	Ē	10	9)	Ñ	#8
7. Add: Cash flow received from Asset SPV and investment entity, if any including (applicable for Holdco only, to the extent										
not covered above):	*	×	×	ě	¥Ē	•	E	9)	%	•))
· repayment of the debt in case of investments by way of debt		10,000	(40)	(4)	((4))	•	(0):	9	9	9
proceeds from buy-backs/ capital reduction	9		æ	ж	200	*	ar T	•) X	ě
8. Add: Interest on borrowings from Mindspace REIT (8) 0. Addf are Other adjustments including but not limited to not changes in country denocite working conital atc. as may be	55	82	175	361	233	X	41	87	ž	1,037
9. AMOLESS. Other adjustments, including our not minical to not changes in security deposite, working capital, etc., as may be deemed necessary by the Manager $^{(2)}$ & $^{(3)}$	(64)	6	33	(306)	371	55	(43)	356	Ü	411





10. Less: Any expense in the nature of capital expenditure including capitalized interest thereon (to the parties other than Mindspace REIT), overheads, etc. ⁽⁷⁾	(81)	(370)	(122)	(644)	(3,038)	(48)	(267)	(283)	1	(4,853)
11. Less: Net debt repayment / (drawdown) / redemption of preference shares / debentures / any other such instrument / premiums / accrued interest / any other obligations / liabilities etc., to parties other than Mindspace REIT, as may be				567						
deemed necessary by the Manager ⁽⁹⁾	(12)	(958)	1,023	(3,134)	(262)	,	23	(923)	3,911	(260)
12. Less: Proceeds to shareholders other than Mindspace REIT through buyback of shares/ capital reduction/ dividend paid on preference or equity capital, buyback distribution tax if any paid on the same, and further including buyback distribution										
tax, if applicable on distribution to Mindspace REIT	P#	÷	•	,	•	(89)	(231)	(145)	1	(444)
Total Adjustments (B)	368	445	1,608	902	161		2,681	674	(2,380)	4,454
Net Distributable Cash Flows (C)=(A+B)	761	1,249	1,225	381	235	552	2,991	1,456	(2,380)	6,469

Note 1: For the purpose of eliminations, repayment of Inter SPV loans and repayment of loans to REIT (further lent to Asset SPVs) is considered.

Note 2: Borrowing from and repayment to REIT, if any within the same half year has been adjusted under "Other Adjustments

Note 3: As per Chapter V, clause 16(a) of Securities and Exchange Board of India (Real Estate Investment Trusts) Regulations, 2014 as amended from time to time, the entity is required to distribute not less than 90% of net distributable cash flows of the entity to Mindspace REIT in proportion of its holding in the SPV subject to applicable provisions in the Companies Act, 2013. As per distribution policy adopted by the governing board of Mindspace REIT's Manager (K Raheja Corp Investment Managers LLP), any proceeds to shareholders other than Mindspace REIT is reduced to arrive at net distributable cash flows (NDCF)

The above note has been prepared as per the distribution policy adopted by the governing board of Mindspace REIT's Manager, which is forming part of the Final offer document of Mindspace REIT and does not represent amount available for declaring dividend as per section 123 of the Companies Act, 2013 read with Declaration and Payment of Dividend Rules 2014. Note 4: In March 2022, Mindspace Business Parks Private Limited ("MBPPL"), one of the Asset SPVs of Mindspace Business Parks REIT concluded the sale of land admeasuring approximately 39.996 acres located at Pocharam, Hyderabad, to K. Raheja Corp Private Limited ("KRCPL") for a consideration of Rs. 1,200 Million as per the approval of the Board of Directors of MBPPL and the Governing Board of the Manager and other terms and conditions as set out in the Memorandum of Understanding dated December 16, 2019 read with the extension letter dated September 1, 2021 ("MoU") and sale deed dated 30th March 2022.

The above consideration is not envisaged for an immediate re-investment opportunity. In view of the same, it is proposed to pay out the sale consideration as per the terms of the REIT Regulations. Accordingly, NDCF for the half year ended March 31, 2023. includes Rs. 450 millions on account of distribution of part of such sale proceeds by way of dividend to unitholders. Note 5: In case of KRIT, amount includes written down value (in SPV) of the buildings bearing nos. 7 & 8 and plant and machinery and other items attached to the buildings amounting Rs 282 million on account of demolition of the said buildings. It has received concurrence from TSIIC on 13 March 2023 for redevelopment.

Note 6. NDCF is calculated on quarterly basis and amount presented for the half year end is mathematical summation of quarterly numbers

Note 7: In case of Gigaplex, adjusted for reimbursement for power infrastructure and any other modification to investment property as required and reimbursed by tenant.

Note 8: Interest on borrowings from Mindspace REIT includes the interest paid to Mindspace REIT and the interest accrued but not paid is considered in the item no.9 (Add/Less: Other adjustments, including but not limited to net changes in security deposits, working capital, etc., as may be deemed necessary by the Manager)

Note 9: In KRC Infra, regrouped Rs.31 million pertaining to accrued interest from Point No.9 (Add/Less: Other adjustments, including but not limited to net changes in security deposits, working capital, etc., as may be deemed necessary by the Manager 1 to Less: Net debt repayment / (drawdown) / redemption of preference shares / debentures / any other such instrument / premiums / accrued interest / any other obligations / liabilities etc., to parties other than Mindspace REIT, as may be deemed necessary by the Manager) for the half year ended 31 March 2023

As per our report of even date attached:

for Deloitte Haskins & Sells LLP

Chartered Accountants

Firm's registration number: 117366W/W-100018

Nilesh Shah

Membership number: 49660

Place: Mumba

Date: 30 April 2024

Chief Executive Officer

C/Rahei

anager to the Mindspace Basiness Parks REIT)

acting as Me

Raheja Corp Investment Managers Private Limited (Formerly known as K Raheja

for and on behalf of the Board of Directors of

investment Managers LLP)

Preeti N. Chheda

Chief Financial Officer

Date: 30 April 2024 Place: Mumbai

Date: 30 April 2024

Date: 30 April 2024

Place: Mumbai

DIN: 09029010

Place: Mumbai

RN:IN/REIT/19-20/003

Condensed Consolidated Financial Statements

Disclosure pursuant to SEBI master circular no. SEBI/HO/DDHS-PoD-2/P/CIR/2023/116

(All amounts are in Rs. million unless otherwise stated)

Net Distributable Cash Flows (NDCF) pursuant to guidance under Chapter 3, Paragraph 3.20 to SEBI master circular no. SEBI/HO/DDHS-PoD-2/P/CIR/2023/116 (ii) Calculation of net distributable cash flows at each Asset SPV Additional disclosures as required by Chapter 3, Paragraph 3.20 to SEBI master circular no. SEBI/HO/DDHS-PoD-2/P/CIR/2023/116

For the year ended 31 March 2024 pursuant to guidance under Chapter 3, Paragraph 3.20 to SEBI master circular no. SEBI/HO/DDHS-PoD-2/P/CIR/2023/116

				- 1	9 . 0 . 0	,			;	
Sr. no. Description	Avacado	MBPPL	Horizonview	Gigapiex	KKC Intra Intime	Intime	NKII NKII	Sundew Elimination (1)	mination (1)	1 0tal
1. Profit after tax as per Statement of profit and loss/income and expenditure (standalone) (A)	523	2,333	(602)	(66)	238	928	681	2,136	o t 21	6,138
2. Add: Depreciation and amortisation as per Statement of profit and loss/income and expenditure	114	589	191	633	329	72	148	483	Ä	2,525
3. Add/less: Loss/gain on sale of real estate assets 4. Add: Proceeds from sale of real estate assets, liquidation of any other asset or investment (incl. cash equivalents) or any form of fund raise at the Asset SPV level adjusted for the following:	1,566	7,732	4,620	4,884	2,885	1,476	2,895	540	(13,114)	13,484
debts settled or due to be settled from sale proceeds	•	•	ű	٧	٠			ī	Ŷ	
· transaction costs	ž	ř	*	*	×	×	ř	£	Ĩ	×
proceeds re-invested or planned to be reinvested in accordance with the REIT Regulations.	ì	•	M.	*	E	E	Ñ.	Æ	Ű	•8
· any acquisition	Ď	ė		(16)	((0.0)	((€))	10	10.00	•	(10)
investment in any form as permitted under the REIT Regulations	٠		(1)	((4))	::•::		·	⊘• 7	•	20
as may be deemed necessary by the Manager	•	ã		ā	e.	a.	3	9.1	()	×
5. Add: Proceeds from sale of real estate assets not distributed pursuant to an earlier plan to re-invest, if such proceeds are not intended to be invested subsequently	ï	ě	×	ж	*	2	ï			
6. Add/less: Any other item of non-cash expense / non cash income (net of actual cash flows for these	71	299	22	236	248	160	164	595	Ĭ.	1,795
items), as may be deemed necessary by the Manager. (*)										
For example, any decrease/increase in carrying amount of an asset or of a liability recognised in statement of profit and loss/income and expenditure on measurement of the asset or the liability at fair value, interest cost as per effective interest rate method, deferred tax, lease rents recognised on a creatist line basis, etc.	i	*	*	,	•	Ŧ	Ĭ.	i	Ĭ.	
Students of the construction of the control of the		,	,	,	1		9	ò	9	
/. Add: Cash flow received from Asset of v and investment entity, it any including (applicable for Holdco only, to the extent not covered above):	i)	Ú.	ij	K:	ŝ	Ĉ	ij.	Ř	i.	të.
repayment of the debt in case of investments by way of debt	•			91	•	(·	()	Ĭ.	(9	5 3
proceeds from buy-backs/ capital reduction	je i	•	ū	en e).	ij	(0	%	<u>;</u>	S.
8. Add: Interest on borrowings from Mindspace REIT (7)	09	251	543	1,177	842		100	72	8	3,049
9. Add/Less: Other adjustments, including but not limited to net changes in security deposits, working	Ξ	(2,421)	Joseph Joseph	19	1,567	(1,404)	(341)	88		(2,953)
capital, etc., as may be deemed necessary by the Manager (2, 9) at (9)			D					000	Busine	

10. Less: Any expense in the nature of capital expenditure including capitalized interest thereon (to the	(131)	(630)	(1,840)	(1,840) (1,367)	(4,099)	(220)	(220) (1,976)	(524)	•	(11,090)
parties other than Mindspace REIT), overheads, etc. (5) (8) & (9)										
11. Less: Net debt repayment / (drawdown) / redemption of preference shares / debentures / any other	(221)	(4,405)	(862)	(4,087)	(472)	81	2,377	1,572	7,922	1,905
such instrument / premiums / accrued interest / any other obligations / liabilities etc., to parties other										
than Mindspace REIT, as may be deemed necessary by the Manager										
12. Less: Proceeds to shareholders other than Mindspace REIT through buyback of shares/ capital	*	**	9	×	c	(121)	(286)	(314)	,	(722)
reduction/ dividend paid on preference or equity capital, buyback distribution tax if any paid on the										
same, and further including buyback distribution tax, if applicable on distribution to Mindspace				į						
REIT										
Total Adjustments (B)	1,468	1,114	2,171	2,171 1,495 1,299 44 3,081 2,513 (5,192) 7,991	1,299	44	3,081	2,513	(5,192)	7,991
Net Distributable Cash Flows (C)=(A+B)	1,991	3,447	1,569	1,396	1,537	116	3,762	4,649	(5,192)	14,130

Note 1: For the purpose of eliminations, repayment of Inter SPV loans and repayment of loans to REIT (further lent to Asset SPVs) is considered.

Note 2: Borrowing from and repayment to REIT, if any within the same year has been adjusted under "Other Adjustments".

Note 3: As per Chapter V, clause 16(a) of Securities and Exchange Board of India (Real Estate Investment Trusts) Regulations, 2014 as amended from time to time, the entity is required to distribute not less than 90% of net distributable cash flows of the entity to Mindspace REIT in proportion of its holding in the SPV subject to applicable provisions in the Companies Act, 2013. As per distribution policy adopted by the board of directors of Mindspace REIT's Manager (K Raheja Corp Investment Managers Private Limited), any proceeds to shareholders other than Mindspace REIT is reduced to arrive at net distributable cash flows (NDCF).

The above note has been prepared as per the distribution policy adopted by the board of directors of Mindspace REIT's Manager, which is forming part of the Final offer document of Mindspace REIT and does not represent amount available for declaring dividend as per section 123 of the Companies Act, 2013 read with Declaration and Payment of Dividend Rules 2014.

Note 4: In case of Gigaplex, adjusted for reimbursement for power infrastructure and any other modification to investment property as required and reimbursed by tenant.

Note 5: NDCF is calculated on quarterly basis and amount presented for the year end is mathematical summation of quarterly numbers

Note 6: In case of MBPPL and Intime, Quarter ended June 30, 2023 includes Investment in fixed deposits amounting Rs 2,600 and Rs 1,3:10 million respectively on account of repayment of inter SPV loans.

Note 7: Interest on borrowings from Mindspace REIT includes the interest paid to Mindspace REIT and the interest accrued but not paid is considered in the item no.9 (Add/Less: Other adjustments, including but not limited to net changes in security deposits, working capital, etc., as may be deemed necessary by the Manager).

Note 8: During the year ended March 31, 2024, in case of Horizonview, Intime, Sundew, Gigaplex and MBPPL a total amount of Rs 950 million, 60 million, 116 million, 70 million and 200 million respectively have been transferred from capital expenditure to other adjustments pursuant to lease commencement of fit-outs

Note 9: In case of Horizonview, Refer Note 5(b) for asset acquisition.

As per our report of even date attached

for Deloitte Haskins & Sells LLP

Chartered Accountants

Firm's registration number: 117366W/W-100018

Nilesh Shah

Partner

Membership number: 49660

Date: 30 April 2024 Place: Mumbai

Raheja Corp Investment Managers Private Limited (Formerly known as K Raheja Corp Investment

or and on behalf of the Board of Directors of

nager to the Mindspace Business Parks REIT)

anngers

Chief Executive Officer

Date: 30 April 2024 Place: Mumbai

Date: 30 April 2024

Place: Mumbai

DIN: 00029010 Neel C. Raheja

Director

Preeti N. Chheda

usi nebetur

Chief Financial Officer

Date: 30 April 2024 Place: Mumbai

RN:IN/REIT/19-20/003

Condensed Consolidated Financial Statements

Disclosure pursuant to SEBI master circular no. SEBI/HO/DDHS-PoD-2/P/CIR/2023/116

(All amounts are in Rs. million unless otherwise stated)

Net Distributable Cash Flows (NDCF) pursuant to guidance under Chapter 3, Paragraph 3.20 to SEBI master circular no. SEBI/HO/DDHS-PoD-2/P/CIR/2023/116 Additional disclosures as required by Chapter 3, Paragraph 3.20 to SEBI master circular no. SEBI/HO/DDHS-PoD-2/P/CIR/2023/116 (ii) Calculation of net distributable cash flows at each Asset SPV

For the year ended 31 March 2023 pursuant to guidance under Chapter 3, Paragraph 3.20 to SEBI master circular no. SEBI/HO/DDHS-PoD-2/P/CIR/2023/116 (4)

Sr. Description	Avacado	MBPPL	Horizonview	Gigaplex	KRC Infra	Intime	KRIT	Sundew	Elimination (1)	Total
no,										
1. Profit after tax as per Statement of profit and loss/income and expenditure (standalone) (A)	699	1,768	(724)	(703)	224	1,082	822	1,837	*6	4,967
2. Add: Depreciation and amortisation as per Statement of profit and loss/income and expenditure	103	572	138	539	248	63	109	422	*	2,194
 Add/less: Loss/gain on sale of real estate assets Add: Proceeds from sale of real estate assets, liquidation of any other asset or investment (incl. cash equivalents) or any form of fund raise at the Asset SPV level adjusted for the following: 	0.29	(0)	869	6,506	4,997	380	4,119	2,870	(10,790)	(0)
debts settled or due to be settled from sale proceeds	8 9	0.9	к о	e): 50	¥8 ®	,				6.0
transaction costs proceeds re-invested or planned to be reinvested in accordance with the REIT Regulations (a)	• *		i; i		· *	. %			. 3	
* any acquisition	*	•	ĸ	£	()	Ü	9	K	00	E
investment in any form as permitted under the REIT Regulations	Ü		1000	{(€ ()		•		3300	(0)	1961
as may be deemed necessary by the Manager	₩.	(i	(.)♥	OF	<u>(8</u>	() <u>*</u>	<u>(*</u>	3 4	()	í i
Add: Proceeds from sale of real estate assets not distributed pursuant to an earlier plan to re-invest, if such proceeds are not intended to be invested subsequently		*	*	,	Ĭ.	ť		×	Ĭ.	ř
6. Add/less: Any other item of non-cash expense / non cash income (net of actual cash flows for these items), as may be deemed necessary by the Manager. $^{(2)}$ & $^{(12)}$	181	744	63	618	87	(70)	162	704	•	2,488
For example, any decrease/increase in carrying amount of an asset or of a liability recognised in statement of profit and loss/income and expenditure on measurement of the asset or the liability at fair value, interest cost as per effective interest rate method, deferred tax, lease rents recognised on a straight line basis, etc.	9	10 .	,	9	0.	•		a	2	ä
 Add: Cash flow received from Asset SPV and investment entity, if any including (applicable for Holdco only, to the extent not covered above): 		*	ī	x	ì	*	*	**	£	**
repayment of the debt in case of investments by way of debt	3	jų.	,		ů.	()	1	ж	ä	Ok.
proceeds from buy-backs/ capital reduction	*	ě		8	*	£	ě	×	•	ĸ





8. Add: Interest on horrowings from Mindspace REIT (9)	368	227	359	884	364	ж	63	124	S.	2,389
9. Add/Less: Other adjustments, including but not limited to net changes in security deposits, working social etc. as may be deemed necessary by the Manager (3), (1), (12), & (13)	(95)	(35)	45	(786)	257	45	(65)	419	1.0	(171)
Working Capitals, 2025, as first 50 control recessor, 50 control to the 10. Less: Any expense in the nature of capital expenditure including capitalized interest thereon (to the narries other than Mindsnace REIT), overtheads, etc. (5), (8) & (11)	(137)	(800)	(162)	(1,226)	(4,348)	(102)	(712)	(441)	Î.	(7,928)
11, Less: Net debt repayment / (drawdown) / redemption of preference shares / debentures / any other such instrument / premiums / accured interest / any other obligations / liabilities etc., to parties other than Mindenace RFIT as may be deemed necessary by the Manager (4), (11) & (13)	2,905	4,542	686	(4,916)	(1,468)		241	(2,994)	4,975	4,274
12. Less: Proceeds to shareholders other than Mindspace REIT through buyback of shares/ capital reduction/ dividend paid on preference or equity capital, buyback distribution tax if any paid on the same, and further including buyback distribution tax, if applicable on distribution to Mindspace REIT.	Ĭ	,	a	i.	ĵ	(151)	(396)	(253)	ì	(800)
Total Adjustments (B)	4,034	6,385	2,130	1,619	137	165	3,527	851	(5,815)	13,033
Net Distributable Cash Flows (C)=(A+B)	4,696	8,153	1,406	915	361	1,247	4,349	2,688	(5,815)	18,000

Note 1: For the purpose of eliminations, repayment of Inter SPV loans and repayment of loans to REIT (further lent to Asset SPVs) is considered,

Note 2: In case of KRIT, amount includes written down value (in SPV) of the buildings bearing nos. 7 & 8 and plant and machinery and other items attached to the buildings amounting Rs 282 million on account of demolition of the said buildings.It has received concurrence from TSIIC on 13 March 2023 for redevelopment

Note 3: Borrowing from and repayment to REIT, if any within the same year has been adjusted under "Other Adjustments".

Note 4: As per Chapter V, clause 16(a) of Securities and Exchange Board of India (Real Estate Investment Trusts) Regulations, 2014 as amended from time to time, the entity is required to distribute not less than 90% of net distributable cash flows of the entity to Mindspace REIT in proportion of its holding in the SPV subject to applicable provisions in the Companies Act, 2013. As per distribution policy adopted by the board of directors of Mindspace REIT's Manager (K Raheja Corp nvestment Managers Private Limited), any proceeds to shareholders other than Mindspace REIT is reduced to arrive at net distributable cash flows (NDCF),

The above note has been prepared as per the distribution policy adopted by the board of directors of Mindspace REIT's Manager, which is forming part of the Final offer document of Mindspace REIT and does not represent amount available for declaring dividend as per section 123 of the Companies Act, 2013 read with Declaration and Payment of Dividend Rules 2014.

Note 5: In case of Gigaplex, during the year ended 31 March 2023, a total amount of Rs 298 million has been transferred from capital expenditure to other adjustments pursuant to lease commencement of fit outs.

Raheja Corp Private Limited ("KRCPL") for a consideration of Rs. 1,200 Million as per the approval of the Board of Directors of MBPPL and the board of directors of the Manager and other terms and conditions as set out in the Memorandum of Note 6: In March 2022, Mindspace Business Parks Private Limited ("MBPPL"), one of the Asset SPVs of Mindspace Business Parks REIT concluded the sale of land admeasuring approximately 39.996 acres located at Pocharam, Hyderabad, to K. Understanding dated December 16, 2019 read with the extension letter dated September 1, 2021 ("MoU") and sale deed dated 30th March 2022.

The above consideration is not envisaged for an immediate re-investment opportunity. In view of the same, it is proposed to pay out the sale consideration as per the terms of the REIT Regulations. Accordingly, NDCF for the year ended March 31, 2023, includes Rs. 1,200 millions on account of distribution of such sale proceeds by way of dividend to unitholders.

Note 7, NDCF is calculated on quarterly basis and amount presented for the year ended is mathematical summation of quarterly numbers.

Note 8: In case of Gigaplex, adjusted for reimbursement for power infrastructure and any other modification to investment property as required and reimbursed by tenant.

Note 9: Interest on borrowings from Mindspace REIT includes the interest paid to Mindspace REIT and the interest accrued but not paid is considered in the item no.9 (Add/Less: Other adjustments, including but not limited to net changes in security deposits, working capital, etc., as may be deemed necessary by the Manager). Note 10: Interest on borrowings from Mindspace REIT includes the interest paid to Mindspace REIT and the interest accrued but not paid is considered in the item no.9 (Add/Less: Other adjustments, including but not limited to net changes in security deposits, working capital, etc., as may be deemed necessary by the Manager).





Note 11: In KRC Infra, regrouped Rs. 73 million pertaining to accrued interest and working capital movement from Point No.9 (Add/Less: Other adjustments, including but not limited to net changes in security deposits, working capital, etc., as may be deemed necessary by the Manager) to Point No. 11 amounting to 55 million (Less: Net debt repayment / (drawdown) / redemption of preference shares / debentures / any other such instrument / premiums / accrued interest / any other obligations / liabilities etc., to parties other than Mindspace REIT, as may be deemed necessary by the Manager) and Point No. 10 amounting to 18 million (Less: Any expense in the nature of capital expenditure including capitalized interest hereon (to the parties other than Mindspace REIT), overheads, etc.) for the year ended 31 March 2023. Note 12: In Intime, regrouped Rs. 32 million pertaining to income tax from Point No.6 (Add/less: Any other item of non-cash expense / non cash income (net of actual cash flows for these items), as may be deemed necessary by the Manager.) to Point No. 9 (Add/Less: Other adjustments, including but not limited to net changes in security deposits, working capital, etc., as may be deemed necessary by the Manager) for the year ended 31 March 2023. Note 13: In Horizonview, regrouped Rs. 16 million pertaining to accrued interest from Point No. 11 (Less: Net debt repayment / (drawdown) / redemption of preference shares / debentures / any other such instrument / premiums / accrued interest / any other obligations / liabilities etc., to parties other than Mindspace REIT, as may be deemed necessary by the Manager) to Point No.9 (Add/Less: Other adjustments, including but not limited to net changes in security deposits, working capital, etc., as may be deemed necessary by the Manager) for the year ended 31 March 2023.

As per our report of even date attached:

for Deloitte Haskins & Sells LLP

Chartered Accountants

Firm's registration number: 117366W/W-100018

Vifesh Shah

Membership number: 49660 Partner

Place: Mumbai

Chief Executive Officer

K Raheja Corp Investment Managers Private Limited (Formerly known as K Raheja Corp Investment

for and on behalf of the Board of Directors of

(acting as Manager to the Mindspace Business Parks REIT

Managers LLP)

Place: Mumbai

Date: 30 April 2024

Chief Financial Officer Preeti N. Chheda

Place: Mumbai

Date: 30 April 2024

Date: 30 April 2024

JIN : 00029010

lace: Mumbai

Date: 30 April 2024

MINDSPACE BUSINESS PARKS REIT RN:IN/REIT/19-20/003 Condensed Consolidated Financial Statements Notes to Accounts (All amounts in Rs. million unless otherwise stated)

1 Organisation Structure

The condensed consolidated financial statements ('Condensed Consolidated Financial Statements') comprise financial statements of Mindspace Business Parks Real Estate Investment Trust ('Mindspace Business Parks REIT/ Mindspace REIT/Trust), its SPVs Mindspace Business Parks Private Limited ('MBPPL'), Gigaplex Estate Private Limited ('Gigaplex'), Sundew Properties Limited ('Sundew') Intime Properties Limited ('Intime'), K. Raheja IT Park (Hyderabad) Limited ('KRIT'), KRC Infrastructure and Projects Private Limited ('KRC Infra'), Horizonview Properties Private Limited ('Horizonview'), Avacado Properties and Trading (India) Private Limited ('Avacado') (individually referred to as 'Special Purpose Vehicle' or 'SPV' or "Asset SPV" and together referred to as 'Mindspace Business Parks Group'/Mindspace Group'). The SPVs are companies domiciled in India.

Anbee Constructions LLP ('ACL') and Cape Trading LLP ('CTL') collectively known as (the 'Sponsors' or the 'Co-Sponsors') have set up the 'Mindspace Business Parks REIT' as an irrevocable trust, pursuant to the Trust Deed, under the provisions of the Indian Trusts Act, 1882 and the Trust has been registered with Securities and Exchange Board of India ('SEBI') as a Real Estate Investment Trust on 18th November 2019 under Regulation 6 of the Securities and Exchange Board of India (Real Estate Investment Trusts) Regulations, 2014 having registration number RN:IN/REIT/19-20/003. The Trustee to Mindspace REIT is Axis Trustee Services Limited (the 'Trustee') and the Manager for Mindspace REIT is K Raheja Corp Investment Managers Private Limited (Formerly known as K Raheja Corp Investment Managers LLP) (the 'Investment Manager').

The objectives and principal activity of Mindspace REIT is to carry on the activity of a real estate investment trust, as permissible under the REIT Regulations, to raise funds through the REIT, to make Investments in accordance with the REIT Regulations and the Investment Strategy and to carry on the activities as may be required for operating the REIT, including incidental and ancillary matters thereto.

The units of the trust were listed on the Bombay Stock Exchange (BSE Limited) and National Stock Exchange (NSE) on 7 August 2020.

The brief activities and shareholding pattern of the SPVs are provided below:

Name of the SPV	Activities	Shareholding (in percentage) as at 31 March 24	Shareholding (in percentage) as at 31 March 20
MBPPL	The SPV is engaged in real estate development projects such as Special Economic Zone (SEZ), Information Technology Parks and other commercial assets. The SPV has its projects in Airoli (Navi Mumbai), Pune and Pocharam (Hyderabad). The SPV is a deemed distribution licensee pursuant to which it can distribute power to the SEZ tenants within the Park. It commenced distribution of electricity in its project at Airoli, Navi Mumbai from 9 April 2015.	REIT: 100%	Mindspace Business Parks REIT: 100%
Gigaplex	The SPV is engaged in real estate development projects such as Special Economic Zone (SEZ), Information Technology Parks and other commercial assets. The SPV has its projects in Airoli (Navi Mumbai). The SPV is a deemed distribution licensee pursuant to which it can distribute power to the SEZ tenants within the Park. It commenced distribution of electricity in its project at Airoli, Navi Mumbai from 19 April 2016.	REIT:100%	Mindspace Business Parks REIT : 100%
Sundew	The SPV is engaged in development and leasing/licensing of Information Technology (IT) park, SEZ to different customers in Hyderabad.	-	Mindspace REIT : 89% Telangana State Industrial Infrastru Corporation Limited (11%)
Intime	The SPV is engaged in development and leasing/licensing of IT park to different customers in Hyderabad.	I -	Mindspace REIT : 89% Telangana State Industrial Infrastructure Corporation Limited (11%)
KRIT	The SPV is engaged in development and leasing/licensing of IT park to different customers in Hyderabad	Mindspace REIT : 89% Telangana State Industrial Infrastructure Corporation Limited (11%)	Mindspace REIT : 89% Telangana State Industrial infrastru Corporation Limited (1867)

KRC Infra	The SPV is engaged in real estate development projects such as Special Economic Zone (SEZ) and Information Technology Parks. The SPV has its project in Kharadi Pune. The SPV is a deemed distribution licensee pursuant to which it can distribute power to the SEZ tenants within the Park. It commenced distribution of electricity in its project at Kharadi, Pune from 1 June 2019. The SPV is also engaged in Facility Management services.	REIT: 100%	Mindspace Business Parks REIT: 100%
Horizonview	The SPV is engaged in development and leasing/licensing of IT park to different customers in Chennai.		Mindspace Business Parks REIT : 100%
Avacado	The SPV has developed an Industrial park for the purpose of letting out to different customers in Paradigm building at Malad-Mumbai and is being maintained and operated by the SPV The SPV also has a commercial project in Bandra Kurla Complex, Mumbai.	REIT: 100%	Mindspace Business Parks REIT: 100%

Basis of preparation

The Condensed Consolidated Financial Statements of Mindspace Business Parks REIT comprise the Condensed Consolidated Balance Sheet as at March 31, 2024, the Condensed Consolidated Statement of Profit and Loss, including other comprehensive income, the Condensed Consolidated Statement of Cash Flow for the quarter, half year and year ended March 31, 2024, the Condensed Consolidated Statement of Changes in Unitholders Equity for the year ended March 31, 2024, the Statement of Net Assets at Fair Value as at March 31, 2024, the Statement of Total Returns at Fair Value for the half year and year ended March 31, 2024, the Statement of Net Distributable Cash flows of Mindspace Business Parks REIT and each of the SPVs for the quarter, half year and year ended March 31, 2024, and a summary of the significant accounting policies and select explanatory information and other additional financial disclosures.

The Condensed Consolidated Financial Statements have been prepared in accordance with the requirements of Securities and Exchange Board of India (Real Estate Investment Trusts) Regulations, 2014 as amended from time to time including any guidelines and circulars issued thereunder read with SEBI Circular No. SEBI/HO/DDHS-PoD-2/P/CIR/2023/116 dated 6 July 2023 ("the REIT regulations"); Regulation 52 and Regulation 54 of the SEBI (Listing Obligations and Disclosure Requirements) Regulations 2015 ("Listing Regulations"); Indian Accounting Standard (Ind AS) 34 "Interim Financial Reporting", as prescribed in Rule 2(1)(a) of the Companies (Indian Accounting Standards) Rules, 2015 (as amended) and other accounting principles generally accepted in India, to the extent not inconsistent with REIT regulations (refer note 19 on presentation of "Unit Capital" as "Equity" instead of compound instruments under Ind AS 32 – Financial Instruments: Presentation).

The Condensed Consolidated Financial Statements were authorised for issue in accordance with the resolution passed by the Board of Directors of the Manager on April 30, 2024.

Statement of compliance to Ind AS:

These Condensed Consolidated financial statements for the quarter, half year and year ended March 31, 2023 have been prepared in accordance with Indian Accounting Standard (Ind AS) 34 "Interim Financial Reporting", as prescribed in Rule 2(1)(a) of the Companies (Indian Accounting Standards) Rules, 2015 (as amended) to the extent not inconsistent with the REIT regulations as more fully described above and Note 19 to the condensed consolidated financial statements.

The accounting policies adopted and methods of computation followed are consistent with those of the previous financial year.

The financial statements of all the SPVs and the Trust used for the purpose of consolidation are drawn up to the same reporting date.

Basis of Consolidation

Mindspace Business Parks Group consolidates entities which it owns or controls. The Condensed Consolidated Financial Statements comprise the financial statements of Mindspace Business parks REIT and its subsidiary SPVs as disclosed in note 1. Control exists when the parent has power over the entity, is exposed, or has rights, to variable returns from its involvement with the entity and has the ability to affect those returns by using its power over the entity. Power is demonstrated through existing rights that give the ability to direct relevant activities, those which significantly affect the entity's returns. Subsidiaries are consolidated from the date control commences until the date control ceases.

The procedure for preparing Condensed Consolidated Financial Statements of Mindspace Business Parks Group are stated below:

- a) The financial statements of Mindspace Business Parks Group are consolidated for like items and intragroup balances and transactions for assets and liabilities, equity, income, expenses and cash flows between entities of Mindspace Business Parks Group are eliminated in full upon consolidation.
- b) Telangana State Industrial Infrastructure Corporation Limited, which is a shareholder in Intime, KRIT and Sundew has not agreed to exchange their equity interest in the SPVs (Intime, KRIT and Sundew), thus, Mindspace Business Parks REIT has recorded a non-controlling interests for these SPVs. The interest of non-controlling shareholders may be initially measured either at fair value or at the non-controlling interest proportionate share of the fair value of the acquiree's identifiable net assets. The choice of measurement basis is made on an acquisition-by-acquisition basis. Subsequent to acquisition, the carrying amount of non-controlling interests is the amount of those interests at initial recognition plus the non-controlling interests' share of subsequent changes in equity.
- c) The figures in the notes to accounts and disclosures have been Consolidated line by line and Inter-company transactions and balances including unrealised profits are eliminated in full on consolidation.

d) Mindspace Business Parks Group holds 4% of the equity share capital of Stargaze Properties Private Limited, a company involved in the seal estate development. Mindspace Business Parks Group is of the view that it is not able to exercise significant influence over Stargaze Properties Private Limited and hence it has not been accounted using equity method.

3 Material accounting policies

(a) Functional and presentation currency

The Condensed Consolidated Financial Statements are presented in Indian rupees, which is Mindspace Business Parks Group's functional currency and the currency of the primary economic environment in which Mindspace Business Parks Group operates. All financial information presented in Indian rupees has been rounded off to nearest million except otherwise stated.

(b) Basis of measurement

The Condensed Consolidated Financial Statements are on the historical cost basis, except for the following:

- Certain financial assets and liabilities (refer accounting policy regarding financial instrument): measured at fair values;
- Net defined benefit (asset)/ liability less present value of defined obligations: Fair value of plan assets less present value of defined benefit plan.
- (c) Use of judgements and estimates

The preparation of the Condensed Consolidated Financial Statements in conformity with generally accepted accounting principles in India (Ind AS) requires management to make estimates and assumptions that affect the reported amounts of assets, liabilities, income and expenses. Actual results could differ from those estimates

Estimates and underlying assumptions are reviewed on a periodic basis. Revisions to accounting estimates are recognised in the period in which the estimates are revised and in any future periods affected.

Information about critical judgements in applying accounting policies that have the most material effect on the amounts recognised in the Condensed Consolidated Financial Statements is included in the following notes:

- * Presentation of "Unit Capital" as "Equity" in accordance with the REIT Regulations instead of compound instrument (Note 19)
- * Estimation of lease term for revenue recognition
- * Estimation of useful life of property, plant and equipment and investment property
- * Estimation of recognition of deferred tax assets, availability of future taxable profit against which tax losses carried forward can be used and income taxes.
- 🖫 Impairment and Fair valuation of Investment Property, Investment property under construction and Property, plant and equipment
- Recognition and measurement of provisions for contingencies and disclosure of contingent liabilities
- * Significant judgements is involved in the allocation cost of acquisition to the identifiable assets and liabilities based on their relative fair values at the date of acquisition in case of asset acquisition.

d) Current versus non-current classification

Mindspace Business Parks Group presents assets and liabilities in the Condensed Consolidated Balance Sheet based on current/non-current classification:

An asset is treated as current when it is:

- Expected to be realised or intended to be sold or consumed in normal operating cycle;
- Held primarily for the purpose of trading;
- Expected to be realised within twelve months after the reporting period; or
- Cash or cash equivalent unless restricted from being exchanged or used to settle a liability for at least twelve monlis after the reporting period....

All other assets are classified as non-current.

A liability is current when

- It is expected to be settled in normal operating cycle;
- It is held primarily for the purpose of trading;
- It is due to be settled within twelve months after the reporting period; or
- There is no unconditional right to defer the settlement of the liability for at least twelve months after the reporting period.

Mindspace Business Parks Group classifies all other liabilities as non-current.

Deferred tax assets and liabilities are classified as non-current assets and liabilities,

The operating cycle is the time between the acquisition of assets for processing and their realisation in cash and cash equivalents. Mindspace Business Parks Group has identified twelve months as its operating cycle.

(e) Measurement of fair values

Fair value is the price that would be received to sell an asset or paid to transfer a liability in an orderly transaction between market participants at the measurement date, regardless of whether that price is directly observable or estimated using another valuation technique. In estimating the fair value of an asset or a liability, Mindspace REIT takes into account the characteristics of the asset or liability and how market participants would take those characteristics into account when pricing the asset or liability at the measurement date.

Mindspace Business Parks Group's accounting policies and disclosures require the measurement of fair values, for both financial and non-financial assets and liabilities. Mindspace Business Parks Group has an established control framework with respect to the measurement of fair values

Mindspace Group regularly review significant unobservable inputs and valuation adjustments. If third party information is used to measure fair values then the Management assesses the evidence obtained from the third parties to support the conclusion that such valuations meet the requirements of Ind AS, including the level in the fair value hierarchy in which such valuations should be classified.

When measuring the fair value of an asset or a liability, Mindspace Business Parks Group uses observable market data as far as possible. Fair values are categorised into different levels in a fair value hierarchy based on the inputs used in the valuation techniques as follows:

- Level 1: quoted prices (unadjusted) in active markets for identical assets or liabilities that entity can access on measurement date.
- Level 2: inputs other than quoted prices included in Level 1 that are observable for the asset or liability, either directly (i.e. as prices) or indirectly (i.e. derived from prices).
- Level 3: inputs for the asset or liability that are not based on observable market data (unobservable inputs).

If the inputs used to measure the fair value of an asset or a liability fall into different levels of the fair value hierarchy, then the fair value measurement is categorised in its entirety in the same level of the fair value hierarchy as the lowest level input that is significant to the entire measurement.

3.1 Financial guarantee contracts

A financial guarantee contract is a contract that requires the issuer to make specified payments to reinburse the holder for a loss it incurs because a specified debtor fails to make payments when due in accordance with the terms of a debt instrument.

Financial guarantee contracts are measured initially at the fair value and in accordance with Ind AS 109 unless on a case to case basis elected to be accounted for financial guarantee as Insurance Contracts as specified under Ind AS 104.



3.2 Property, plant and equipment

(a) Recognition and measurement

Property, plant and equipment are stated at cost less accumulated depreciation and impairment, if any. Depreciation is charged when the assets are ready for their intended use. The cost of property, plant and equipment includes freight, duties, taxes and other incidental expenses related to the acquisition or construction of the respective assets. The cost of such assets not ready for their intended use are disclosed as capital work-in-progress. Purchase price or construction cost is defined as any consideration paid or fair value of any other consideration given to acquire the asset.

If significant parts of an item of property, plant and equipment have different useful lives, then they are accounted for as separate items (major components) of property, plant and equipment.

(b) Subsequent expenditure

Subsequent expenditure is capitalized only if it is probable that the future economic benefits associated with the expenditure will flow to Mindspace Business Parks Group. Subsequent costs are included in the asset's carrying amount or recognised as a separate asset, as appropriate, only when it is probable that future economic benefits associated with the item will flow to Mindspace Business Parks Group and the cost of the item can be measured reliably. All other repairs and maintenance are charged to the Consolidated Statement of Profit and Loss during the reporting period in which they are incurred.

(c) Depreciation

Depreciation / amortisation is provided using straight line method as per the useful life of the assets estimated by the management over the balance useful life. The estimated useful lives of the assets, which are higher than, lower than or equal to those prescribed under Schedule II of the Companies Act 2013, are listed in the table below. Depreciation on addition / deletion of property, plant and equipment made during the period is provided on pro-rata basis from / to the date of such addition / deletion.

The assets and estimated useful life are as under:

Asset group	15 15 15 15 15 15 15 15 15 15 15 15 15 1	Useful Life ears)
	Power assets	Other assets
Right to use - Leasehold land	Balance Lease term	
Buildings*	75/90	A.65 . W
Plant and machinery	15	15
Electrical installation*	15	15 (4 v)
Computers	3	3
Temporary Structure*	r x - \$	I
Office equipment*	4	4
Furniture and fixtures*		7
Vehicles*		y 50 50 un e m m

^{*} For these class of assets, based on technical assessment the management believes the useful life of the assets is appropriate which is different than those prescribed under Part C of Schedule II of the Companies Act, 2013.

- (1) Based on internal assessment the management believes the residual value of all assets except Leasehold Land is estimated to be 5% of the original cost of those respective assets at SPV.
- (2) Assets individually costing less than Rs 5,000 are fully written off in the year of acquisition.
- (3) The estimated useful lives, residual values and depreciation method are reviewed at the end of the reporting period with the effect of any changes in the estimation accounted for on a prospective basis.

(d) De-recognition

An item of property, plant and equipment is derecognized upon disposal or when no future economic benefits are expected to arise from the continued use of the asset. Any gain or loss arising on the disposal or retirement of an item of property, plant and equipment is determined as the difference between the sales proceeds and the carrying amount of the asset and is recognized in the Condensed Consolidated Statement of Profit and Loss.

(e) Capital work in progress

Property, plant and equipment under construction is disclosed as capital work in progress which is carried at cost less any recognized impairment losses. Cost comprises of purchase price and any attributable cost such as duties, freight, borrowing costs, erection and commissioning expenses incurred in bringing the asset to its working condition for its intended use.

Advance paid and expenditure incurred on acquisition / construction of property, plant and equipment which are not ready for their intended use at each balance sheet date are disclosed under other non current assets as advances on capital account and capital work-in-progress respectively.

3.3 Intangible assets

(a) Recognition and measurement

An intangible asset is an identifiable non-monetary asset without physical substance. Intangible assets with finite useful lives that are acquired separately are initially measured at its cost and then carried at the cost less accumulated amortisation and impairment, if any. The estimated useful life and amortisation method are reviewed at the end of each reporting period, with the effect of any changes in estimate being accounted for on a prospective basis. Intangible assets with indefinite useful lives that are acquired separately are carried at cost less impairment, if any.

(b) Subsequent expenditure

Subsequent expenditure is capitalised only when it increases the future economic benefits embodied in the specific asset to which it relates. All other expenditure, including expenditure on internally generated goodwill and brands, is recognised in the Condensed Consolidated Statement of Profit and Loss as incurred.

(c) Amortisation

Amortisation is calculated over the cost of the asset, or other amount substituted for cost, less its residual value. Amortisation is recognised in the Condensed Consolidated Statement of Profit and Loss on a straight line method over the estimated useful lives of intangible assets, from the date that they are available for use.

Asset group	Estimated Useful Life (in years) Other assets
Computer Softwares	0 3
Trademarks	5 10

The estimated useful life and amortisation method are reviewed at the end of each reporting period, with the effect of any changes in estim prospective basis.



(d) De-recognition

An intangible asset is derecognised on disposal, or when no future economic benefits are expected from use or disposal, gains or losses arising from derecognition of an intangible asset, measured as the difference between the net disposal proceeds and the carrying amount of the asset, are recognised in the Consolidated Statement of Profit and Loss when the asset is derecognised.

3.4 Investment property

(a) Recognition and measurement

Properties including land, building and other assets, which are held either for long-term rental yield or for capital appreciation or for both, and which are not occupied substantially by Mindspace Business Parks Group are classified as investment property.

Investment properties are initially recognised at cost, including related transaction costs. Subsequent to initial recognition, investment properties are measured in accordance with the requirement of Ind AS 16's requirements for cost model i.e. Cost less depreciation less impairment losses, if any. Depreciation is charged when the investment property is ready for its intended use. Cost comprises of direct expenses like land cost, site labour cost, material used for project construction, project management consultancy, costs for moving the plant and machinery to the site and general expenses incurred specifically for the respective project like insurance, design and technical assistance, and construction overheads are allocated on a reasonable basis to the cost of the project.

Plant and machinery, furniture and fixtures, office equipment and electrical equipments which are physically attached to the commercial buildings are considered as part of investment property.

Acquisitions and disposals are accounted for at the date of completion of acquisitions and disposals.

If significant parts of an item of Investment property have different useful lives, then they are accounted for as separate items (major components) of Investment property.

(b) Subsequent expenditure

Subsequent expenditure is capitalised to the asset's carrying amount only when it is probable that future economic benefits associated with the expenditure will flow to Mindspace Business Parks Group and the cost of the item can be measured reliably. All other repairs and maintenance costs are expensed when incurred.

(c) Depreciation

Depreciation / amortisation is provided using straight line method as per the useful life of the assets estimated by the management over the balance useful life. The estimated useful lives of the assets, which are higher than, lower than or equal to those prescribed under Schedule II of the Companies Act 2013 and listed in the table below. Depreciation on addition / deletion of investment property made during the period is provided on pro-rata basis from / to the date of such addition / deletion.

Asset group	Estimated Useful Life (in years)
Right to use - Leasehold land	Balance Lease term
Buildings*	75/90
Infrastructure and development	15
Roadwork*	15
Broadwalk, vantage café etc.*	50
Plant and machinery	15
Office equipment*	4
Furniture and fixtures*	7
Electrical installation*	15

- * For these class of assets, based on technical assessment the management believes the useful life of the assets is appropriate which is different than those prescribed under Part C of Schedule II of the Companies Act, 2013.
- (1) Based on internal assessment the management believes the residual value of all assets except Leasehold Land is estimated to be 5% of the original cost of those respective assets at SPV.
- (2) Assets individually costing less than Rs 5,000 are fully written off in the year of acquisition.
- (3) The estimated useful lives, residual values and depreciation method are reviewed at the end of the reporting period with the effect of any changes in the estimation accounted for on a prospective basis.
- (4) Useful life of building is restricted to the lease term of leasehold land on which the building is constructed.

(d) Fair Value

Fair value of investment property is based on a valuation by an independent valuer who holds a recognised and relevant professional qualification and has recent experience in the location and category of the investment property being valued. The fair value of investment property is disclosed in the Statement of Net assets at Fair Value.

(e) De-recognition

An investment property is derecognized upon disposal or when the investment property is permanently withdrawn from use and no future economic benefits are expected from the disposal. Any gain or loss arising on de-recognition of the property (calculated as the difference between the net disposal proceeds and the carrying amount of the asset) is included in the Condensed Consolidated Statement of Profit and Loss in the period in which the property is de-recognised.

In determining the amount of consideration from the derecognition of Investment properties, the Group considers the effects of variable consideration, existence of a significant financing component, non-cash consideration, and consideration payable to the buyer (if any).

(f) Investment properties under construction

Property that is being constructed for future use as investment property is accounted for as investment property under construction until assets are ready for their intended use.

Direct expenses like land cost, site labour cost, material used for project construction, project management consultancy, costs for moving the plant and machinery to the site and general expenses incurred specifically for the respective project like insurance, design and technical assistance, and construction overheads are taken as the cost of the project.

Investment properties under construction represent the cost incurred in respect of areas under construction of the real estate development projects less impairment losses, if any.

Advance paid for acquisition of investment property which are not ready for their intended use at each balance sheet date are disclosed under other non current assets as capital advance.

3.5 Impairment of assets

Mindspace Business Parks Group assesses at each balance sheet date, whether there is any indication that an asset may be impaired. If any such indication exists, Mindspace Business Parks Group estimates the recoverable amount of the asset. The recoverable amount of the assets (or where applicable that of the cash generating unit (CGU) to which the asset belongs) is estimated as the higher of its fair value less cost of disposal and its value in use. Value in use is the present value of estimated future cash flows (discounted using a pre-tax discount rate that reflects current market assessments of the time value of money and the risks specific to the asset) expected to arise from the continuing use of the assets and from its disposal at the end of its useful life. In determining fair value less costs of disposal, recent market transactions are taken into account. For the purpose of impairment testing, assets that cannot be tested individually are grouped together into the smallest group of assets that generates cash inflows from continuing use that are largely independent of the cash inflows of other assets or CGU. An impairment loss is recognised whenever the carrying amount of an asset or the cash-generating unit to which it belongs, exceeds its recoverable amount. Impairment loss is recognised in the Consolidated Statement of Profit and

When an impairment loss subsequently reverses, the carrying amount of the asset (or a cash-generating unit) is increased to the revised estimate of its recoverable amount, so that the increased carrying amount does not exceed the carrying amount that would have been determined had no impairment loss been recognised for the asset (or cashgenerating unit) in prior years. A reversal of an impairment loss is recognised immediately in the Consolidated Statement of Profit and Loss.

3.6 Borrowing costs

Borrowing costs that are attributable to the acquisition, construction or production of qualifying assets are treated as direct cost and are considered as part of cost of such assets. Borrowing costs consist of interest and other costs that an entity incurs in connection with the borrowing of funds. Investment income earned on the temporary investment of specific borrowings pending their expenditure on qualifying assets is deducted from the borrowing costs eligible for capitalisation. A qualifying asset is an asset that necessarily requires a substantial period of time to get ready for its intended use or sale.

Capitalisation rate used to determine the amount of borrowing costs to be capitalised is the weighted average interest rate applicable to the general borrowings.

Interest expense is recognised using the effective interest method. The 'effective interest rate' is the rate that exactly discounts estimated future cash payments through the expected life of the financial instrument to the amortised cost of the financial liability. In calculating interest expense, the effective interest rate is applied to the amortised cost of the liability.

Capitalisation of borrowing costs is suspended during the extended period in which active development is interrupted. Capitalisation of borrowing costs is ceased when substantially all the activities necessary to prepare the qualifying asset for its intended use or sale are complete.

All other borrowing costs are recognised as an expense in the period in which they are incurred.

Borrowing cost incurred by the SPVs on inter-company loans is continued to be capitalised only to the extent Mindspace Group has incurred external borrowing cost.

3.7 Inventories

(a) Measurement of inventory

Inventories comprise of building material and components. Contractual work in progress, in respect of third party customers, is classified as work in progress. Mindspace Business Parks Group measures its inventories at the lower of cost and net realisable value.

The cost of inventories of building material and components and work in progress comprise all costs of purchase and other costs incurred in bringing the inventories to their present location and condition. Cost is determined on moving weighted average basis.

(c) Net realisable value

Net realisable value is the estimated selling price in the ordinary course of business, less estimated costs of completion and estimated costs necessary to make the sale.

3.8 Revenue recognition

(a) Facility rentals

Revenue from property leased out under an operating lease is recognised over the lease term on a straight line basis, except where there is an uncertainty of ultimate collection.

Lease incentives granted are recognised as an integral part of the total rental income. The lease term is the non-cancellable period together with any further term for which the tenant has the option to continue the lease, where, at the inception of the lease, the Mindspace Business Parks Group is reasonably certain that the tenant will exercise that option. Contingent rents are recognised as revenue in the period in which they are earned on a receipt basis.

(b) Revenue from works contractual services

Revenue from contracts with customers is recognised when a performance obligation is satisfied by transfer of promised goods or services to a customer in accordance with the agreement with the customer. For works contract arrangement, the performance obligation gets satisfied over time, and therefore, the revenue recognition is done by measuring the progress towards complete satisfaction of performance obligation from time to time as per the agreement with the customer. The progress is measured in terms of a proportion of actual cost incurred to-date, to the total estimated cost attributable to the performance obligation. The revenue is recognised to the extent of transaction price allocated to the performance obligation satisfied. Transaction price is the amount of consideration to which the Group expects to be entitled in exchange for transferring goods or services to a customer excluding amounts collected on behalf of a third party

(c) Maintenance services

Maintenance income is recognised over a period of time for services rendered to the customers.

(d) Revenue from power supply

Revenue from power supply is accounted for on the basis of billings to consumers and includes unbilled revenues accrued up to the end of the accounting year. Mindspace Business Parks Group determines surplus/deficit i.e. excess/ shortfall of aggregate gain over return on equity entitlement for the period in respect of its operations based on the principles laid down under the respective Tariff Regulations as notified by Maharashtra Electricity Regulatory Commission (MERC), on the basis of the tariff order issued by it. In respect of such surplus/deficit, appropriate adjustments as stipulated under the regulations are made during the period. Further, any adjustments that may arise on annual performance review by the MERC under the tariff regulations is made after the completion of such review.

Revenue from sale of goods

Revenue towards satisfaction of a performance obligation is measured at the amount of transaction price (net of variable consideration) allocated to that performance obligation. The transaction price of goods sold is net of variable consideration on account of various discounts offered by the Company as part of the contract. Revenue from the sale of goods is recognised when the Group performs its obligations to its customers and the amount of revenue can be measured reliably and recovery of the consideration is probable. The timing of such recognition in case of sale of goods is when the control over the same is transferred to the customer.

(f) Finance Lease

For assets let out under finance lease, Mindspace Business Parks Group recognises a receivable at an amount equal to the net investment in the lease. Rentals received are accounted for as repayment of principal and finance income. Minimum lease payments receivable on finance leases are apportioned between the finance income and the reduction of the outstanding receivable. The finance income allocated to each period during the lease term so as to produce a constant periodic rate of interest on the skins & remaining net investment in the finance lease. Contingent rents are recorded as income in the periods in which they are earned.

(g) Sale of surplus construction material and scrap

Revenue from sale of surplus construction material and scrap 12 recognised when control of the goods are transferred to the customer at consideration to which the Group expects to be entitled in Straings for those goods net of the expected removal cost.

3.9 Recognition of dividend income, interest income :

- (i) Dividend income is recognised in profit or loss on the date on which Mindspace REIT group has right to receive payment is established.
- (ii) Interest income is recognised on time proportion basis, by reference to the principal outstanding and the effective interest rate applicable.
- (iii) Delayed payment charges and interest on delayed payments are recognised, on time proportion basis, except when there is uncertainty of ultimate collection.

3.10 Tax expense

Income tax expense comprises current tax and deferred tax charge or credit. It is recognised in the Statement of Profit and Loss except to the extent that it relates to an item recognised directly in equity or in other comprehensive income in which case, the current and deferred tax are also recognised in equity and other comprehensive income respectively.

(a) Current tax

Current tax comprises the expected tax payable or receivable on the taxable income or loss for the year and any adjustment to the tax payable or receivable in respect of previous years. The amount of current tax reflects the best estimate of the tax amount expected to be paid or received after considering the uncertainty, if any, related to income taxes. It is measured using tax rates (and tax laws) enacted or substantively enacted by end of reporting period.

Current tax assets and liabilities are offset only if there is a legally enforceable right to set off the recognised amounts, and it is intended to realise the asset and settle the liability on a net basis or simultaneously

(b) Deferred tax

Deferred tax asset/liability is recognised on temporary differences between the carrying amounts of assets and liabilities in the Consolidated Financial Statements and the corresponding tax bases used in the computation of taxable profit. Deferred tax assets and liabilities are measured that are expected to apply to the period when the asset is realised or the liability is settled, using the tax rates and tax laws that have been enacted or substantively enacted by the end of reporting period. The measurement of deferred tax liabilities and assets reflects the tax consequences that would follow from the manner in which Mindspace Business Parks Group expects, at the end of the reporting period, to recover or settle the carrying amount of its assets and liabilities.

Deferred tax is not recognised for:

- Temporary differences arising on the initial recognition of assets and liabilities in a transaction that is not a business combination and that affects neither accounting nor taxable profit or loss at the time of the transaction; and
- Temporary differences related to investments in subsidiaries, associates, and joint arrangements to the extent that Mindspace Business Park Group is able to control the tuning of the reversal of the temporary differences and it is probable that they will not reverse in the foreseeable future;

Deferred tax liabilities are generally recognised for all taxable temporary differences. Deferred tax assets are generally recognised for all deductible temporary differences to the extent that it is probable that taxable profits will be available against which those deductible temporary differences can be utilized. Such deferred tax assets and liabilities are not recognised if the temporary difference arises from the initial recognition (other than in a business combination) of assets and liabilities in a transaction that affects neither the taxable profit nor the accounting profit.

The existence of unused tax losses is strong evidence that future taxable profit may not be available. Therefore, in case of a history of recent losses, the Mindspace Business Parks Group recognises a deferred tax asset only to the extent that it has sufficient taxable temporary differences or there is convincing other evidence that sufficient taxable profit will be available against which such deferred tax asset can be realised.

The carrying amount of deferred tax assets are reviewed at the end of each reporting period and reduced to the extent that it is no longer probable that sufficient taxable profits will be available to allow all or part of the asset to be recovered.

Deferred tax assets and liabilities are offset if there is a legally enforceable right to offset current tax liabilities, and they relate to income taxes levied by the same tax authority on the same taxable entity, or on different tax entities, but they intend to settle current tax liabilities and assets on a net basis or their tax assets and liabilities will be realised simultaneously.

For operations carried out under tax holiday period (80IA benefits of Income Tax Act, 1961), deferred tax assets or liabilities, if any, have been established for the tax consequences of those temporary differences between the carrying values of assets and liabilities and their respective tax bases that reverse after the tax holiday ends. In the situations where one or more units of the Group are entitled to a tax holiday under the tax law, no deferred tax (asset or liability) is recognized in respect of temporary differences which reverse during the tax holiday period, to the extent the concerned unit's gross total income is subject to the deduction during the tax holiday period. Deferred tax in respect of temporary differences which reverse after the tax holiday period is recognized in the year in which the temporary differences originate. However, the Group restricts recognition of deferred tax assets to the extent it is probable that sufficient future taxable income will be available against which such deferred tax assets can be realized. For recognition of deferred taxes, the temporary differences which originate first are considered to reverse first.

(c) Minimum Alternate Tax (MAT)

MAT credit entitlement is recognized as an asset only when and to the extent there is convincing evidence that normal income tax will be paid during the specified period. In the year in which MAT credit becomes eligible to be recognized as an asset, the said asset is created by way of a credit to the Consolidated Statement of Profit and Loss and shown as MAT credit entitlement under deferred tax assets. This is reviewed at each balance sheet date and the carrying amount of MAT credit entitlement is written down to the extent it is not reasonably certain that normal income tax will be paid during the specified period.

3.11 Earnings per unit (EPU):

The basic earnings per unit is computed by dividing the net profit/ (loss) attributable to the unit holders of Mindspace REIT by the weighted average number of units outstanding during the reporting period. The number of units used in computing diluted earnings/ (loss) per unit comprises the weighted average units considered for deriving basic earnings/ (loss) per unit and also the weighted average number of units which could have been issued on the conversion of all dilutive potential units.

Dilutive potential units are deemed converted as of the beginning of the reporting date, unless they have been issued at a later date. In computing diluted earnings per unit, only potential equity units that are dilutive and which either reduces earnings per unit or increase loss per units are included.





3.12 Provisions, contingent liabilities and contingent assets

Provisions are recognised when Mindspace Business Parks Group has a present legal or constructive obligation as a result of a past event, it is probable that Mindspace Business Parks Group will be required to settle the obligation, and a reliable estimate can be made of the amount of the obligation.

The amount recognised as a provision is the best estimate of the consideration net of recoveries if any, required to settle the present obligation at the end of the reporting period, taking into account the risks and uncertainties surrounding the obligation. Provisions are determined by discounting the expected future cash flows at a pre-tax rate that reflects current market assessments of the time value of money and the risks specific to the liability. The unwinding of the discount is recognised as finance cost.

Contingent liabilities are disclosed when there is a possible obligation or a present obligation that may, but will probably not, require an outflow of resources. When there is a possible obligation of a present obligation in respect of which the likelihood of outflow of resources is remote, no provision or disclosure is made.

Provisions for onerous contracts, i.e. contracts where the expected unavoidable costs of meeting the obligations under the contract exceed the economic benefits expected to be received under it, are recognised when it is probable that an outflow of resources embodying economic benefits will be required to settle a present obligation as a result of an obligating event, based on a reliable estimate of such obligation. If the effect of the time value of money is material, provisions are discounted.

A contingent asset is disclosed when there would be a possible asset that arises from past events and whose existence will be confirmed only by the occurrence or non-occurrence of one or more uncertain future events not wholly within the control of Mindspace Business Parks Group.

Provisions, Contingent Liabilities and Contingent Assets are reviewed at each Balance Sheet date and adjusted to reflect the current best estimates.

3.13 Foreign currency transactions and translations

Transactions denominated in foreign currency are recorded at the exchange rate prevailing on the date of transactions. Exchange differences arising on foreign exchange transactions settled during the year are recognised in the Consolidated Statement of Profit and Loss of the period.

Monetary assets and liabilities denominated in foreign currency, which are outstanding as at the period-end and not covered by forward contracts, are translated at the period-end at the closing exchange rate and the resultant exchange differences are recognised in the Condensed Consolidated Statement of Profit and Loss. Non-monetary foreign currency items are carried at cost.

3.14 Leases

As a Lessor

Mindspace Business Parks Group enters into lease agreements as a lessor with respect to some of its investment properties.

Leases for which Mindspace Business Parks Group is a lessor is classified as finance or operating leases. Whenever the terms of the lease transfer substantially all the risks and rewards of ownership to the lessee, the contract is classified as a finance lease. All other leases are classified as operating leases.

When Mindspace Business Parks Group is an intermediate lessor, it accounts for the head lease and the sublease as two separate contracts. The sublease is classified as a finance or operating lease by reference to the right-of-use asset arising from the head lease.

Rental income from operating leases is recognised on a straight-line basis over the term of the relevant lease and presented as unbilled revenue in other financial assets.

The lease term is the non-cancellable period together with any further term for which the tenant has the option to continue the lease, where, at the inception of the lease, the Mindspace Group is reasonably certain that the tenant will exercise that option.

Initial direct costs such as brokerage expenses incurred specifically to earn revenues from an operating lease are capitalised to the carrying amount of leased asset and recognised over the lease term on the same basis as rental income.

Amounts due from lessees under finance leases are recognised as receivables at the amount of Mindspace Business Parks Group's net investment in the leases. Finance lease income is allocated to reporting periods so as to reflect a constant periodic rate of return on Mindspace Business Parks Group's net investment outstanding in respect of the leases.

As a Lessee

Mindspace Business Parks Group assesses whether a contract is or contains a lease, at inception of a contract. A contract is, or contains, a lease if the contract conveys the right to control the use of an identified asset for a period of time in exchange for consideration. Mindspace Business Parks Group recognises a right-of-use asset and a corresponding lease liability with respect to all lease agreements in which it is the lessee, except for short-term leases (defined as leases with a lease term of 12 months or less) and leases of low value assets. For these leases, Mindspace Business Parks Group recognises the lease payments as an operating expense on a straight-line basis over the term of the lease unless another systematic basis is more representative of the time pattern in which economic benefits from the leased asset are consumed.

The lease liability is initially measured at the present value of the lease payments that are not paid at the commencement date, discounted by using the rate implicit in the lease. If this rate cannot be readily determined, Mindspace Business Parks Group uses its incremental borrowing rate.

Lease payments included in the measurement of the lease liability comprise:

- fixed lease payments (including in-substance fixed payments), less any lease incentives;
- · variable lease payments that depend on an index or rate, initially measured using the index or rate at the commencement date;
- the amount expected to be payable by the lessee under residual value guarantees;
- payments of penalties for terminating the lease, if the lease term reflects the exercise of an option to terminate the lease.

The lease liability is presented separately as part of Financial Liabilities in the Condensed Consolidated balance sheet. The lease liability is subsequently measured by increasing the carrying amount to reflect interest on the lease liability (using the effective interest method) and by reducing the carrying amount to reflect the lease payments made.

Mindspace Business Parks Group remeasures the lease liability (and makes a corresponding adjustment to the related right-of-use asset) whenever

- the lease term has changed or there is a change in the assessment of exercise of a purchase option, in which case the lease liability is remeasured by discounting the revised lease payments using a revised discount rate.
- the lease payments change due to changes in an index or rate or a change in expected payment under a guaranteed residual value, in which cases the lease liability is measured by discounting the revised lease payments using the initial discount rate (unless the lease payments change is due to a change in a floating interest rate, in which case a revised discount rate is used).
- a lease contract is modified and the lease modification is not accounted for as a separate lease, in which case the lease liability is remeasured by discounting the revised lease payments using a revised discount rate.





The right-of-use assets comprise the initial measurement of the corresponding lease liability, lease payments made at or before the commencement day and any initial direct costs. They are subsequently measured at cost less accumulated depreciation and impairment losses.

Whenever Mindspace Business Parks Group incurs an obligation for costs to dismantle and remove a leased asset, restore the site on which it is located or restore the underlying asset to the condition required by the terms and conditions of the lease, a provision is recognised and measured under Ind AS 37 'Provisions, Contingent Liabilities and Contingent Assets'. The costs are included in the related right-of-use asset, unless those costs are incurred to produce inventories.

Right-of-use assets are depreciated using the straight-line method from the commencement date over the shorter period of lease term and useful life of the underlying asset. Mindspace Business Parks Group applies Ind AS 36 Impairment of Assets to determine whether a right-of-use asset is impaired and accounts for any identified impairment loss as described in Note 3.5.

Variable rents that do not depend on an index or rate are not included in the measurement the lease liability and the right-of-use asset. The related payments are recognised as an expense in the period in which the event or condition that triggers those payments occurs and are included in the line "other expenses" in the Condensed Consolidated Statement of Profit and Loss.

3.15 Financial instruments

1 Initial recognition and measurement

Financial assets and/or financial liabilities are recognised when Mindspace Business Parks Group becomes party to a contract embodying the related financial instruments. All financial assets/ financial liabilities are initially measured at fair value, plus in case of financial assets/ financial liabilities not recorded at fair value through profit or loss (FVTPL), transaction costs that are attributable to the acquisition or issue of financial assets/ financial liabilities are added to or deducted, as the case may be, from the fair value of such assets or liabilities. Transaction costs directly attributable to the acquisition of financial assets or financial liabilities at fair value through profit or loss are recognised immediately in the Statement of Profit and Loss. Trade receivables that do not contain a significant financing component are measured at transaction price.

2 Financial assets:

(a) Classification of financial assets:

- (i) Mindspace Business Parks Group classifies its financial assets in the following measurement categories:
 - those to be measured subsequently at fair value (either through other comprehensive income, or through the Consolidated Statement of Profit and Loss), and
 - those measured at amortised cost.
- (ii) The classification is done depending upon Mindspace Business Parks Group's business model for managing the financial assets and the contractual terms of the cash
- (iii) For investments in debt instruments, this will depend on the business model in which the investment is held.
- (iv) Mindspace Business Parks Group reclassifies debt investments when and only when its business model for managing those assets changes.

(b) Subsequent Measurement

(i) Debt instruments:

Subsequent measurement of debt instruments depends on Mindspace Business Parks Group's business model for managing the asset and the cash flow characteristics of the asset. There are three measurement categories into which Mindspace Business Parks Group classifies its debt instruments:

Financial assets at amortised cost

Financial assets are subsequently measured at amortised cost if these financial assets are held within a business whose objective is to hold these assets in order to collect contractual cash flows and the contractual terms of the financial asset give rise on specified dates to cash flows that are solely payments of principal and interest on the principal amount outstanding.

Financial assets at fair value through other comprehensive income (FVTOCI)

Financial assets are subsequently measured at fair value through other comprehensive income if these financial assets are held within a business whose objective is achieved by both collecting contractual cash flows that give rise on specified dates to solely payments of principal and interest on the principal amount outstanding and by selling financial assets.

Financial assets at fair value through the Consolidated Statement of Profit and Loss (FVTPL).

Financial assets are subsequently measured at fair value through the Condensed Consolidated Statement of Profit and Loss unless it is measured at amortised cost or fair value through other comprehensive income on initial recognition. The transaction costs directly attributable to the acquisition of financial assets and liabilities at fair value through profit or loss are immediately recognised in the Condensed Consolidated Statement of Profit and Loss.

(ii) Equity instruments:

Mindspace Business Parks Group subsequently measures all equity investments at fair value. There are two measurement categories into which Mindspace Business Parks Group classifies its equity instruments:

Investments in equity instruments at FVTPL:

Investments in equity instruments are classified as at FVTPL, unless Mindspace Business Parks Group irrevocably elects on initial recognition to present subsequent changes in fair value in other comprehensive income for equity instruments which are not held for trading.

Investments in equity instruments at FVTOCI:

On initial recognition, Mindspace Business Parks Group can make an irrevocable election (on an instrument-by-instrument basis) to present the subsequent changes in fair value in other comprehensive income. This election is not permitted if the equity investment is held for trading. These elected investments are initially measured at fair value plus transaction costs. Subsequently, they are measured at fair value with gains and losses arising from changes in fair value recognised in other comprehensive income and accumulated in the reserve for 'equity instruments through other comprehensive income'. The cumulative gain or loss is not reclassified to Consolidated Statement of Profit and Loss on disposal of the investments, but is transferred to retained earnings.





(c) Impairment of financial assets:

Mindspace Business Parks Group applies the expected credit loss model for recognising impairment loss on financial assets measured at amortised cost, lease receivables, trade receivables, other contractual rights to receive cash or other financial asset. For trade receivables, Mindspace Business Parks Group measures the loss allowance at an amount equal to lifetime expected credit losses. Further, for the purpose of measuring lifetime expected credit loss allowance for trade receivables, Mindspace Business Parks Group has used a practical expedient as permitted under Ind AS 109. This expected credit loss allowance is computed based on a provision matrix which takes into account historical credit loss experience and adjusted for forward-looking information.

(d) Derecognition of financial assets:

A financial asset is primarily derecognised when:

- (i) the right to receive cash flows from the asset has expired, or
- (ii) Mindspace Business Parks Group has transferred its rights to receive cash flows from the asset; and

Mindspace Business Parks Group has transferred substantially all the risks and rewards of the asset, or

Mindspace Business Parks Group has neither transferred nor retained substantially all the risks and rewards of the asset, but has transferred control of the asset.

On derecognition of a financial asset in its entirety (other than investments in equity instruments at FVOCI), the differences between the carrying amounts measured at the date of derecognition and the consideration received is recognised in Consolidated Statement of Profit and Loss. Any interest in transferred financial assets that is created or retained by the SPV is recognised as a separate asset or liability.

3 Financial liabilities and equity instruments

(a) Classification as debt or equity

Financial liabilities and equity instruments issued by Mindspace Business Parks Group are classified according to the substance of the contractual arrangements entered into and the definitions of a financial liability and an equity instrument.

(b) Equity instruments

750

An equity instrument is any contract that evidences a residual interest in the assets of Mindspace Business Parks Group after deducting all of its liabilities. Equity instruments are recorded at the proceeds received, net of direct issue costs.

Repurchase of Mindspace Business Parks Group's own equity instrument is recognised and deducted directly in equity. No gain or loss is recognised in the Consolidated Statement of Profit and Loss on the purchase, sale, issue or cancellation of Mindspace Business Parks Group's own equity instruments.

(c) Compound financial instruments

The component parts of compound financial instruments issued by Mindspace Business Parks Group are classified separately as financial liabilities and equity in accordance with the substance of the contractual arrangements and the definitions of a financial liability and an equity instrument. A conversion option that will be settled by the exchange of a fixed amount of cash or another financial asset for a fixed number of Mindspace Business Parks Group's own equity instruments is an equity instrument.

At the date of issue, the fair value of the liability component is estimated using the prevailing market interest rate for similar non-convertible instruments. This amount is recorded as a liability on an amortised cost basis using the effective interest method until extinguished upon conversion or at the instrument's maturity date.

The conversion option classified as equity is determined by deducting the amount of the liability component from the fair value of the compound instrument as a whole. This is recognised and included in equity, net of income tax effects, and is not subsequently remeasured.

Transaction costs that relate to the issue of the convertible instruments are allocated to the liability and equity components in proportion to the allocation of the gross proceeds. Transaction costs relating to the equity component are recognised directly in equity. Transaction costs relating to the liability component are included in the carrying amount of the liability component and are amortised over the lives of the convertible instrument using the effective interest method.

(d) Financial Liabilities

· Recognition, measurement and classification

Financial liabilities are classified as either held at a) fair value through the Consolidated Statement of Profit and Loss, or b) at amortised cost. Management determines the classification of its financial liabilities at the time of initial recognition or, where applicable, at the time of reclassification.

Mindspace Business Parks Group's financial liabilities include trade and other payables, loans and borrowings and derivative financial instruments. Subsequent measurement of financial liabilities depends on their classification as fair value through the Consolidated Statement of Profit and Loss or at amortized cost. All changes in fair value of financial liabilities classified as FVTPL are recognized in the Consolidated Statement of Profit and Loss. Amortised cost category is applicable to loans and borrowings, trade and other payables. After initial recognition the financial liabilities are measured at amortised cost using the Effective Interest Rate method.

Derecognition

A financial liability is derecognized when the obligation under the liability is discharged or cancelled or expires. Gains and losses are recognized in the Condensed Consolidated Statement of Profit and Loss when the liabilities are derecognized.

4 Offsetting of financial instruments

Financial assets and financial liabilities are offset and presented on net basis in the Balance Sheet when there is a currently enforceable legal right to offset the recognised amounts and there is an intention either to settle on a net basis or to realise the assets and settle the liabilities simultaneously.

5 Embedded derivatives

Derivatives embedded in a host contract that is an asset within the scope of Ind AS 109 are not separated. Financial assets with embedded derivatives are considered in their entirety when determining whether their cash flows are solely payment of principal and interest.

Embedded derivatives closely related to the host contracts are not separated. Derivatives embedded in all other host contract are separated only if the economic characteristics and risks of the embedded derivative are not closely related to the economic characteristics and risks of the host and are measured at fair value through profit or loss.





3.16 Cash and cash equivalents

Cash and cash equivalents comprises of cash at banks and on hand, demand deposits, other short-term, highly liquid investments with original maturities of three months or less that are readily convertible to known amounts of cash and which are subject to an insignificant risk of changes in value.

3.17 Statement of Cash flow

Cash flow is reported using the indirect method, whereby net profit before tax is adjusted for the effects of transactions of a non-cash nature and any deferrals or accruals of past or future cash receipts or payments. The cash flows from operating, investing and financing activities of Mindspace Business Parks Group are segregated.

For the purpose of the Condensed Consolidated Statement of Cash Flow, Initial direct costs such as brokerage expenses incurred specifically to earn revenues from an operating lease which are capitalised to the carrying amount of leased assets are considered as cashflows used in investing activity.

For the purpose of the Condensed Consolidated Statement of Cash Flow, cash and cash equivalents consist of cash and short-term deposits, as defined above, net of outstanding bank overdrafts as they are considered an integral part of Mindspace Business Parks Group's cash management.

As per para 8 of Ind AS 7 "where bank overdrafts which are repayable on demand form an integral part of an entity's cash management, bank overdrafts are included as a component of cash and cash equivalents. Bank overdraft, in the Condensed Consolidated Balance Sheet, is included as 'borrowings' under Financial Liabilities.

3.18 Employee benefits plan

Disclosure pursuant to Ind AS - 19 'Employee benefits'

(1) Short term employee benefits

All employee benefits payable wholly within twelve months of rendering the service are classified as short-term employee benefits such as salaries, wages, etc. and are recognised in the period in which the employee tendered the related services. The undiscounted amount of short-term employee benefits expected to be paid in exchange for the services rendered by employees is recognised as an expense during the period.

(2) Long term employee benefits

Defined contribution plans

Contributions to defined contribution schemes such as provident fund are charged as an expense based on the amount of contribution required to be made as and when services are rendered by the employees. Mindspace Business Parks Group's provident fund contribution, in respect of certain employees, is made to a government administered fund and charged as an expense. The above benefits are classified as defined contribution schemes as Mindspace Business Parks Group has no further defined obligations beyond the unonthly contributions.

Defined benefit plan

Mindspace Business Parks Group's gratuity benefit scheme is a defined benefit plan. Mindspace Business Parks Group has determined the gratuity liability based on internal calculation based on the number of years completed and last drawn basic salary as mentioned in the Payment of Gratuity Act, 1972. The liability or asset recognised in the balance sheet in respect of defined benefit gratuity plans is the present value of the defined benefit obligation at the end of the reporting period less the fair value of plan assets, if any. The defined benefit obligation is calculated annually by actuaries / SPVs using the projected unit credit method.

The present value of the defined benefit obligation denominated in INR is determined by discounting the estimated future cash outflows by reference to market yields at the end of the reporting period on government bonds that have terms approximating to the terms of the related obligation. The net interest cost is calculated by applying the discount rate to the net balance of the defined benefit obligation and the fair value of plan assets. This cost is included in employee benefit expense in the Condensed Consolidated Statement of Profit and Loss.

Other long term employee benefits - Compensated absences

Benefits under compensated absences are accounted as other long-term employee benefits. Mindspace Business Parks Group has determined the liability for compensated absences based on internal calculation which is determined on the basis of leave credited to employee's account and the last drawn salary. Mindspace Business Parks Group's net obligation in respect of compensated absences is the amount of benefit to be settled in future, that employees have earned in return for their service in the current and previous years. The benefit is discounted to determine its present value. The obligation is measured on the basis of an actuarial valuation / by SPVs using the projected unit credit method. Remeasurement is recognised in the Consolidated Statement of Profit and Loss in the period in which they arise. Compensated absences which are not expected to occur within twelve months after the end of the period in which the employee renders the related services are recognised as a liability.

3.19 Earnings before finance costs, depreciation and amortisation, regulatory income / expense, exceptional items and tax

Mindspace Business Parks Group has elected to present earnings before interest, depreciation and amortisation, regulatory income / expense, exceptional items and tax as a separate line item on the face of the Condensed Consolidated Statement of Profit and Loss. Mindspace Business Parks Group measures earnings before interest, depreciation and amortisation, regulatory income / expense, exceptional items and tax on the basis of profit/ (loss) from continuing operations.





3.20 Subsequent events

The Condensed Consolidated Financial Statements are adjusted to reflect events that occur after the reporting date but before the Condensed Consolidated Financial Statements are issued. The Consolidated Financial Statements have their own date of authorisation, which differs from that of the financial statements of the entities which are part of Mindspace REIT group. Therefore, when preparing the Condensed Consolidated Financial Statements, management considers events up to the date of authorisation of these financial statements.

3.21 Errors and estimates

Mindspace Business Parks Group revises its accounting policies if the change is required due to a change in Ind AS or if the change will provide more relevant and reliable information to the users of the Condensed Consolidated financial statement. Changes in accounting policies are applied retrospectively.

A change in an accounting estimate that results in changes in the carrying amounts of recognised assets or liabilities or to profit or loss is applied prospectively in the period(s) of change.

Discovery of errors results in revisions retrospectively by restating the comparative amounts of assets, liabilities and equity of the earliest prior period in which the error is discovered. The opening balances of the earliest period presented are also restated.

3.22 Segment Information

Primary segment information

The primary reportable segment is business segments

The Mindspace Group is organised into the two operating divisions - 'real estate' and 'power distribution', which are determined based on the internal organisation and management structure of the Mindspace Group and its system of internal financial reporting and the nature of its risks and its returns. The Board of directors of the manager has been identified as the chief operating decision maker (CODM). CODM evaluates the Mindspace Group's performance, allocates resources based on analysis of various performance indicators of the Group as disclosed below.

Real estate segment

Real estate comprises development and management of projects under Special Economic Zone (SEZ), Information Technology Parks and other commercial assets .The Group has its project/properties in Mumbai Region, Hyderabad, Pune and Chennai for development and management of commercial SEZ, IT parks and commercial assets including incidental activities.

Power distribution

The state power regulator has taken on record the SEZ developer MBPPL, Gigaplex, Sundew and KRC Infra as Deemed Distribution Licensee for Power. The approved SPVs being Deemed Distributor, supplies power to customers within the notified SEZ

Secondary segment information

Mindspace Business Parks Group's operations are based in India and therefore Mindspace Business Parks Group has only one geographical segment - India

Non-controlling interests 3,23

Non-controlling interests represent the share of reserves and capital attributable to the shareholders of the SPVs who have not agreed to exchange their shares in the SPVs for units of Mindspace REIT and will not become the unitholders of Mindspace REIT. Below is the list of shareholders of the SPVs for whom non-controlling interest has been recognised Non-controlling interests in the results and equity of subsidiaries are shown separately in the Condensed Consolidated Statement of Profit and Loss, Condensed Consolidated Statement of Changes in Equity and Condensed Balance Sheet

SPV	Shareholder	% Holding in SPV (As on reporting date)
KRIT	Telangana State Industrial Infrastructure Corporation Limited	11 00 0
Intime	Telangana State Industrial Infrastructure Corporation Limited	11.0%
Sundew	Telangana State Industrial Infrastructure Corporation Limited	11.0%

Ind AS 110 requires entities to attribute the profit or loss and each component of other comprehensive income to the owners of Mindspace REIT and to the non-controlling interests. This requirement needs to be followed even if this results in the non-controlling interests having a deficit balance

3.24

The Group recognises a liability to make cash distributions to Unitholders when the distribution is authorised and a legal obligation has been created. As per the REIT Regulations, a distribution is authorised when it is approved by the Board of Directos of the Manager. A corresponding amount is recognised directly in other equity-

3.25

The Net Distributable Cash Flows of Mindspace REIT are based on the cash flows generated from Mindspace REIT's assets and investments.

In terms of the Distribution Policy and the REIT Regulations, not less than 90% of the NDCF of each of the Asset SPVs is required to be distributed to Mindspace REIT, in proportion of their shareholding in the Asset SPV, subject to applicable provisions of the Companies Act or the LLP Act. Presently, NDCF to be received by Mindspace REIT from the Asset SPVs may be in the form of dividends, interest income, principal loan repayment, proceeds of any capital reduction or buyback from the Asset SPVs. sale proceeds out of disposal of investments if any or assets directly held by Mindspace REIT or as specifically permitted under the Trust Deed or in such other form as may be permissible under the applicable law

The Manager is required to and shall declare and distribute at least 90% of the NDCF of Mindspace REIT as distributions ("REIT Distributions") to the Unitholders. Such REIT Distributions shall be declared and made for every quarter of a Financial Year-

3.26 Non-current assets held for sale and Discontinued Operations:

Discontinued operation is a component of the Company that has been disposed of or classified as held for sale and represents a major line of business or geographies. Noncurrent assets are classified as held for sale if their carrying amount will be recovered through a sale transaction rather than through continuing use. This condition is regarded as met only when the sale is highly probable and the asset is available for immediate sale in its present condition.

Management must be committed to the sale which should be expected to qualify for recognition as a completed sale within one year from the date of classification







3.27 Recent Pronouncements

The Ministry of Corporate Affairs has notified Companies (Indian Accounting Standard) Amendment Rules 2023 dated March 31, 2023 to amend the following Ind AS which are effective from April 01, 2023:

Ind AS 1 – Presentation of Financial Statements

The amendments require companies to disclose their material accounting policies rather than their significant accounting policies. Accounting policy information, together with other information, is material when it can reasonably be expected to influence decisions of primary users of general purpose financial statements. This amendment does not have any significant impact in the financial statements.

Ind AS 12 - Income Taxes

The amendments clarify how companies account for deferred tax on transactions such as leases and decommissioning obligations. The amendments narrowed the scope of the recognition exemption in paragraphs 15 and 24 of Ind AS 12 (recognition exemption) so that it no longer applies to transactions that, on initial recognition, give rise to equal taxable and deductible temporary differences. This amendment does not have any significant impact in the financial statements.

Ind AS 8 - Accounting Policies, Changes in Accounting Estimates and Errors

The amendments will help entities to distinguish between accounting policies and accounting estimates. The definition of a change in accounting estimates has been replaced with a definition of accounting estimates. Under the new definition, accounting estimates are "monetary amounts in financial statements that are subject to measurement uncertainty". Entities develop accounting estimates if accounting policies require items in financial statements to be measured in a way that involves measurement uncertainty. This amendment does not have any significant impact in the financial statements.

There were certain amendments to standards and interpretations which are applicable for the first time for the year ended 31 March 2024, but either the same are not relevant or do not have an impact on the consolidated financial statements of the Group.







4 Property, plant and equipment (PPE)

Reconciliation of carrying amounts for the year ended 31 March 2024

			Power assets					Other assets			
	Right of user Leasehold Land	Buildings	Plant and machinery	Electrical Installation	Computers	Plant and machinery	Electrical Installation	Office equipment	Computers	Furniture and fixtures	Total
Gross block (cost or deemed cost)											
At 1 April 2022	-	434	668	÷61	50	147	10	S	21	4	1,716
Additions during the period	æ	ù	er!	С	15	12	ж	1	4	9	26
Disposals/adjustments (net)*		(109)	(65)	*11			1.00	345	3	16	(168)
At 31 March 2023	1	325	843	195		160	10	Ŷ	24	10	1,574
At 1 April 2023	,=	325	843	195	1970	160	10	9	24	10	1,574
Additions during the period	(#	à	7	2		7	8	1	14	0	27
Disposals/adjustmenrs (net)	15#00	í	(5)	340	36	(89)	Ø.	(00)	(3)	741	(9/)
Asset Held for Sale (Lefer 10te 5!)	**************************************	è	٠			8		0)	ŧ	(0)	(6)
At 31 March 2024	grad	325	845	197	şax	86	0.E	7	36	10	1,516
Accumulated depreciation											
At 1 April 2022	•	∞	132	11	*	13	7	4	9	2	178
Charge for the year))#()	7	76	13	•	14	4	1	∞		124
Disposals/adjustments (net)	×	(8)	(16)	٠	*		Ÿ	×	*	Œ.	(24)
At 31 March 2023		r-	192	24	•		5	5	14	3	278
At 1 April 2023	*	7	192	24	*	72	ß	V.	14	3	278
Charge for the period	(9.0)	9	73	13	0		4	0	12	1	130
Disposals/adjustments (net)	•	*	(4)	.8.	*	(10)	300	E	(2)	ж	(16)
Asset Held for Sale (refer note 51)	.00				*				(4)	(0)	(5)
At 31 March 2024	*1	13	261	37		33	6	w	74	4	387
Carrying amount (net)								,			
At 31 March 2023		318	159	171	*	133	3		10	7	1,296
h 2024	-	312	584	160		55	,	2	12		1,129
At 31 March 2024	1	312	584	160			1 5.	1 53 1	1 53 1 2	1 2	1 53 1 2 12 6

*Note 4(a): Disposal/adjustments includes disposal, if any, and reclassification of assets from Power assets (PPE) to Investment property.





Reconciliation of carrying amounts for the year ended 31 March 2024

Particulars	Land (Under Development Agreement)**	Freehold Land	Right of use- Leasehold Land	Buildings	Infrastructure and development	Roadwork	Plant and machinery	Furniture and fixtures	Electrical installation	Total
Gross block (cost or deemed cost)										
As at 1 April 2022	2,758	999'29	27,128	92,894	4,457	72	5,648	106	1,697	202,428
Additions during the period	(*)	657	831	7,941	1,477	í	1,359	16	584	12,865
Disposals/adjustments (net)***	(8)	×	(¥)	(1,402)	(4)		(73)	3	21	(1,461)
At 31 March 2023	2,758	68,323	27,959	99,433	5,930	72	6,934	119	2,302	213,832
As at 1 April 2023	2,758	68,323	27,959	99,433	5,930	72	6,934	119	2,302	213,832
Additions during the period (Including asset acquisition) **	247	556	ī	2,328	7	î	506	20	231	3,944
Disposals/adjustments (net)	(3,004)	3,004	6	(34)	•3		46		٠	12
Asset Held for Sale (refer note 51)) <u>*</u>	(107)		(1,244)	(21)	î	(86)	(g	(61)	(1,489)
At 31 March 2024	e e	71,776	27,959	100,484	5,916	72	7,387	189	2,514	216,299
Accumulated depreciation										
As at 1 April 2022	9	311	828	2,584	528	4	666	28	262	5,235
Charge for the year	***		208	1,673	406	4	622	19	198	3,430
Disposals/adjustments (net)***	(3)	: :::::::::::::::::::::::::::::::::::::	•	(10)	(2)	100	(43)	(9 8	78	23
At 31 March 2023		SWI	1,336	4,247	932	8	1,578	47	538	8,688
As at 1 April 2023	*		1,336	4,247	932	0 0	1,578	47	538	8,688
Charge for the period	(3)	9	512	1,816	3.4	4	650	23	214	3,697
Disposals/adjustments (net)	**	24	*	(10)	×	É	4	**	91	(9)
Asset Held for Sale (refer note 51)	(a)	(4	4	(61)	(2)		(48)		(7)	(117)
At 31 March 2024	15		1,848	5,992	1,408	12	2,184	70	745	12,262
At 31 March 2023	2,758	68,323	26,623	95,186	4,998	. 64	5,356	72	1,764	205,144
At 31 March 2024	,	71,776	26,111	94,492	4,508	09	5,203	119	1,769	204,037

(i) In MBPPL - The leasehold land (admeasuring 198,997 sq mtrs. in Airoli, Navi Mumbai) has been acquired on lease by the Company from Maharashtra Industrial Development Corporation (MIDC). The lease is due to expire on 31 July 2064. The SPV has right to renewal of said lease for a further year of 99 years upon payment of premium as may be decided.

(ii) In Gigaplex - The lease hold land is a part of land (admeasuring 202,300 sq. mtrs. in Airoli, Navi Mumbai) which has been acquired on lease from Maharashtra Industrial Development Corporation ('MIDC'). The lease is due to expire on 31 May 2102. The SPV has right of renewal of said lease for a period of 95 years upon payment of premium as may be decided. **Note 5(b): During the quarter ended June 2023, Horizonview (SPV) has handed over 22% of the proportionate share of the constructed area, belonging to the landowner as per the Development Agreement, upon completion of work for such area by SPV. Against payment of such consideration in the form of the said area handed over, corresponding execution of Conveyance Deed, as agreed, of the proportionate share of the SPV in the land, has been done during the quarter ended September 2023. Further, the Company has acquired 22% of the proportionate share of the constructed area along with the land attributable to land owner for a consideration of Rs 1,659 million. The consideration has been allocated to individually identifiable assets acquired on the basis of their relative fair values as determined by an independent valuer at the date of purchase. Accordingly, the land is recorded at Rs 419 million, building is recorded at Rs 1,081 million, plant and machinery is recorded at Rs 94 million and electrical installations is recorded at Rs 65 million.

***Note 5(e): Disposal/adjustments includes impairment of Investment property and reclassification of assets from Power assets (PPE) to Investment property.

(i) Impairment of investment property is related to:

- An impairment loss of Rs 58 million related to Mindspace Pocharam building, Hyderabad transferred from Investment Property under construction to Investment Property, forming part of Group's "Real estate"

(ii) Refer note 49A



6 Investment property under construction (IPUC)

The breakup of investment property under construction comprises upcoming/existing buildings in various parks. The SPV wise details are as feilows:

Particulars	As at	As at
	31 March 2024	31 March 2023
Intime	234	112
MBPPL*	1,248	1,129
Gigaplex #	2,061	948
Sundew	287	188
KRIT	2,495	728
KRC Infra**	8,031	4,522
Avacado	209	93
Horizonview	2	147
Total	14,567	7,867

* Refer Note 5(a), 5(c) and 51

** Note 6(a): The cost of construction and other related expenses incurred on building no. G1, which is being constructed for Gera Developments Private Limited was classified under IPUC pending the finalization of the agreement with Gera Developments Private Limited. During the previous year, the agreement was executed. Under the circumstances, in pursuance of such agreement, an amount of Rs 1,682 million which represented the cost incurred upto the date of the agreement was shifted from PUC to Cost of Works Contract.

Net of cost related to Power and Power infrastructure and design changes to investment property reimbursed by tenants.

7 Other Intangible assets

Reconciliation of carrying amounts for the year ended 31 March 2024

Particulars	Trademarks
Gross block	
As at 1 April 2022	1
Additions	9
Disposals	•
At 31 March 2023	1
As at 1 April 2023	1
Additions	1.
Disposals	*
At 31 March 2024	1
Accumulated amortisation	
As at 1 April 2022	0
Charge for the year	0
Disposals	270
At 31 March 2023	*
As at 1 April 2023	0
Charge for the period	0
Disposals	*
At 31 March 2024	0
Carrying amount (net)	0 :#5
At 31 March 2023	1
A+31 March 2024	-

At 31 March 2024

Note: Includes trademark and computer softwares (less than Rs 0.5 million)





MINDSPACE BUSINESS PARKS REIT RN:IN/REIT/19-20/003 Condensed Consolidated Financial Statements Notes to Accounts

(All amounts in Rs. million unless otherwise stated)

8	-Non	Current	Investment
---	------	---------	------------

0	
3	
3	
2	
2	
2	
1	
1	
1	
2	
3	
3	
1	
0	
3	
2	
0	:-
1	· ·
0	
2	1
1	
33	
-	2 2 2 1 1 1 2 3 3 1 0 3 2 0 1





RN:IN/REIT/19-20/003

Condensed Consolidated Financial Statements

Notes to Accounts

(All amounts in Rs. million unless otherwise stated)

9 Other financial assets (Non current)

Particulars	As at	As at	
	31 March 2024	31 March 2023	
Unsecured, considered good			
Fixed deposits with banks*	145	29	
Unbilled revenue	882	1,058	
Interest receivable	1	23	
Finance lease receivable	1,627	844	
Security deposits for development rights	12	60	
Security deposits	498	497	
Other receivables	7	15	
	3,160	2,526	

^{*} Fixed deposits amounting to Rs. 145 million (31 March 2023 – 29 million) are held as lien in respect of loan availed by the SPVs and earmarked for Debenture Redemption Reserve.

10 Deferred tax assets (net)

Particulars	As at	As at
	31 March 2024	31 March 2023
Deferred tax assets (net)	301	473
	301	473

11 Non-current Tax assets (net)

Particulars	As at	As at
	31 March 2024	31 March 2023
Advance Tax (net of provision for tax)	778	928
	778	928

12 Other non-current assets

Particulars	As at	As at
	31 March 2024	31 March 2023
Unsecured, considered good		
Capital advances	1,011	293
Balances with government authorities	107	237
Prepaid expenses	57	50
	1,175	580

13 Inventories (valued at lower of cost and net realisable value)

Particulars	As at 31 March 2024	As at 31 March 2023
Building materials and components	44	40
Inventory of Equipment	<u>=</u>	32
	44	72

14 Trade receivables

Particulars	As at	As at
	31 March 2024	31 March 2023
Unsecured		
Considered good	1,092	572
Credit impaired	43	82
Less: loss allowance	(43)	(82)
	1,092	572





15A Cash and cash equivalents

Cush and cush courvaients		
Particulars	As at	As at
	31 March 2024	31 March 2023
Cash on hand	3	3
Balances with banks		
- in current accounts*	3,195	3,176
- in escrow accounts	52	3
- in deposit accounts with original maturity of less than		
three months		880
	3,250	4,062

^{*}Includes balance with bank of Rs 0 million as on 31 March 2024 (31 March 2023: Rs 0 million) for unpaid distributions.

15B Other bank balances

C THE CHAIR COMMENT		
Particulars	As at	As at
	31 March 2024	31 March 2023
Fixed deposits with original maturity for more than 3 months and less than		
twelve months*	2,666	78
Balance with banks**	184	128
	2,850	206

^{*} Fixed deposits amounting to Rs. 579 million (31 March 2023 – 78 million) are held as lien in respect of loan availed by the SPVs and earmarked for Debenture Redemption Reserve.


16 Other financial assets (Current)


Particulars	As at	As at	
	31 March 2024	31 March 2023	
Unsecured, considered good		=	
Interest receivable			
- on fixed deposits	191	4	
- from others	12	11	
Interest accrued but not due			
- on fixed deposits	10	1	
- from others	3	3	
Security deposits	210	170	
Fixed deposits with banks*	1,435	322	
Unbilled revenue	1,435	1,613	
Less: loss allowance for Unbilled revenue	(57)	130	
Finance lease receivable	504	309	
Other receivables**			
- Considered good	4	102	
- Credit impaired	1	1	
Less: loss allowance	(1)	(1)	
	3,747	2,535	

^{*} Fixed deposits amounting to Rs. 325 million (31 March 2023 – 322 million) are held as lien in respect of loan availed by the SPVs and earmarked for Debenture Redemption Reserve.

17 Other current assets

Particulars	As at	As at
	31 March 2024	31 March 2023
Unsecured, considered good		
Deposit / advance for supply of goods and rendering of services	323	330
Loan to staff	-	0
Balances with government authorities	166	149
Prepaid expenses	99	107
Other receivables	1	=
	589	586





^{**} These are amounts, deposited in separate escrow accounts, earmarked for on-going Corporate Social Responsibility (CSR) projects.

^{**} Refer Note 46 for related party disclosure.

RN:IN/REIT/19-20/003

Condensed Consolidated Financial Statements

Notes to Accounts

(All amounts in Rs. million unless otherwise stated)

18 Corpus

Corpus		
As at 1 April 2022		0
Changes during the year		3.5
Closing balance as at 31 March 2023	27	0
As at 1 April 2023		0
Changes during the period		
Closing balance as at 31 March 2024		0

19 Unit Capital

A. Unit Capital				No.	Amount
As at 1 April 2022			3.5	593,018,182	162,839
Changes during the year	25	2.4			-
Closing balance as at 31 Ma	arch 2023			593,018,182	162,839
As at 1 April 2023	8			593,018,182	162,839
Changes during the period					4
Closing balance as at 31 Ma	arch 2024	15		593,018,182	162,839

(a) Terms/rights attached to Units and other disclosures

The Trust has only one class of Units. Each Unit represents an undivided beneficial interest in the Trust. Each holder of Units is entitled to one vote per unit. The Unitholders have the right to receive at least 90% of the Net Distributable Cash Flows of the Trust on quarterly basis in accordance with REIT Regulations/ in terms of the Distribution Policy. The Board of directors of Investment Manager approves distributions. The distribution will be in proportion to the number of Units held by the Unitholders. The Trust declares and pays distributions in Indian Rupees.

Under the provisions of the REIT Regulations, Mindspace Business Parks REIT is required to distribute to Unitholders not less than 90% of the net distributable cash flows of Mindspace Business Parks REIT on half year basis for each financial year. Accordingly, a portion of the Unit Capital contains a contractual obligation of the Mindspace Business Parks REIT to pay to its Unitholders cash distributions. Hence, the Unit Capital is a compound financial instrument which contains equity and liability components in accordance with Ind AS 32 - Financial Instruments. Presentation. However, in accordance with SEBI Circular No. SEBI/HO/DDHS-PoD 2/P/CIR/2023/116 dated 6 July 2023 issued under the REIT Regulations, the Unitholders' funds have been presented as "Equity" in order to comply with the requirements of Section H of Chapter 3 to the SEBI master circular dated 6 July 2023 dealing with the minimum presentation and disclosure requirements for key financial statements. Consistent with Unit Capital being classified as equity, the distributions to Unitholders is also presented in Statement of Changes in Unitholders' Equity when the distributions are approved by the Board of Directors of Investment Manager.

(b) Unitholders holding more than 5 percent Units in the Trust

Name of the unitholder	As at 31 Marc	As at 31 March 2024		As at 31 March 2023	
	No of Units	% holding	No of Units	% holding	
Platinum Illumination A 2018 Trust	54,375,000	9.17%	54,375,000	9.17%	
Anbee Constructions LLP	35,404,890	5.97%	35,404,890	5.97%	
Cape Trading LLP	35,438,895	5.98%	35,404,890	5.97%	
Chandru Lachmandas Raheja*	32,634,433	5.50%	32,634,433	5.50%	
Capstan Trading LLP	41,095,719	6.93%	41,095,719	6.93%	
Casa Maria Properties L'LP	46,820,719	7.90%	46,820,719	7.90%	
Palm Shelter Estate Development LLP	41,095,719	6.93%	41,095,719	6.93%	
Raghukool Estate Developement LLP	42,004,546	7.08%	41,937,069	7.07%	
K. Raheja Corp Private Limited	36,596,296	6.17%	36,596,296	6.17%	

^{*}Excludes holding in for and on behalf of beneficiaries of Ivory Property Trust

(c) The Trust has not allotted any fully paid-up units by way of bonus units nor has it bought back any class of units from the date of registration till the balance sheet date. Further, the Trust had issued an aggregate of 36,363,600 Units for cash at Rs. 275 per unit and 556,654,582 Units at a price of Rs. 275 per unit for consideration other than cash during the period of five years immediately preceding the balance sheet date

20 Other Equity*

Particulars	As at 31 March 2024	As at 31 March 2023
Reserves and Surplus		
Retained earnings	(21,550)	(15,546)
Debenture redemption reserve	400	534
	(21,150)	(15,012)

^{*}Refer Condensed Consolidated Statement of changes in Unit holder's equity for detailed movement in other equity balances.

Retained earnings:

The cumulative gain or loss arising from the operations which is retained and is recognized and accumulated under the heading of retained earnings. At the end of the period, the profit/loss after tax is transferred from the statement of profit and loss to the retained earnings account.

Debenture redemption reserve

As per the Companies (Share Capital and Debentures) Rules, 2014 (amended), SPVs are required to create Debenture Redemption Reserve (DRR) out of profits, which is available for payment of dividend, equal to 10% of the amount of debentures issued. Accordingly, the SPVs have created DRR out of their profits in terms of the Companies (Share Capital and Debenture) Rules, 2014 (as amended) which would be utilized for redemption of debentures at the time of its maturity.





21 Borrowings (Non-current)

Particulars	As at 31 March 2024	As at 31 March 2023
Secured		
Terms loans - from banks (refer Note 21 A) - from other parties (refer Note 21 A)	21,563 3,106	15,276 1,578
Flexi term loan (refer Notes (21 A(ii)-Note 2 and 21 A(vi)-Note 2))	362	380
Debentures		
0 year G-Sec linked secured, listed, senior, taxable, non-cumulative, rated, principal protected – market linked, redeemable, non-convertible debentures "Market Linked Debentures / MLD Series 2") (net of issue expenses, at mortised cost) (refer Note 21 B(ii))	186 8	3,741
ecured, listed, senior, taxable, non-cumulative, rated, redeemable non-onvertible debentures (NCD Series 2) (net of issue expenses, at amortised ost) (refer Note 21 B(iii))		750
Senior, Listed, Rated, Secured, Non-Cumulative, Taxable, Transferable, Redeemable Non-Convertiable Debentures (Sundew NCD 1) (refer Note 21 B(iv))	<u> </u>	3,986
ecured, listed, senior, taxable, non-cumulative, rated, redeemable non-onvertible debentures (NCD Series 3) (net of issue expenses, at amortised ost) (refer Note 21 B(v))	3#8 /in	4,971
Senior, listed, rated, secured, non-cumulative, taxable, transferable, edeemable, non-convertible debentures ("NCD Series 4") (Refer note 21 B(vii))	4,976	4,969
Secured, listed, rated, secured, non-cumulative, taxable, transferable, edeemable non-convertible debentures ("Mindspace REIT Green Bond 1") (net of issue expenses, at amortised cost) (refer Note 21 B(viii))	5,473	5,461
Secured, listed, rated, non-cumulative, taxable, transferable, redeemable non-convertible debentures (NCD Series 6) (net of issue expenses, at amortised cost' (tefer Note 21 B(ix))	4,978	i te se
Secured, listed, rated, non-cumulative, taxable, transferable, redeemable non- onvertible debentures (NCD Series 7) (net of issue expenses, at amortised oost) (refer Note 21 B(x))	4,986	a k
Secured, listed, rated, non-cumulative, taxable, transferable, redeemable non-convertible debentures (NCD Series 8) (net of issue expenses, at amortised cost) (31 March 2023: NIL) (refer Note 21 B(xi))	3,392	<u>,</u> %
Bonds - Senior, Listed, Rated, Secured, Non-Cummulative, Taxable, Fransferable, Redeemable Non-Convertible Bonds (MBPPL NCB 1) (Referonce 21 B(vi))	:±2°	4,730
W	48,836	45,842

21 A Repayment terms, rate of interest and security details

21 A(i) Gigaplex

Note 1: Lender: Term loan current maturities of long-term debt - INR Nil million (31 March 2023 - INR 820 million); Bank Overdraft of INR 119 million (31 March 2023 : INR 6 million)

(1) Nature of securities:

Exclusive EM/ RM charge of Building No.1 along with Pari-Passu charge on all that piece or parcel of land known as Plot No. IT- 5 in the Trans Thane Creek (T.T.C.) Industrial Area, MIDC (Airoli Knowledge Park), Navi Mumbai admeasurements, 2,02,300 Square Meters.

Exclusive charge on entire current assets (including receivables, moveable fixed assets and cash flows) and moveable fixed assets, both present and future, of Building No. 1.

Exclusive charge by way of hypothecation over;

a) All the rights, titles, interest, benefits, claims and demands whatsoever, of the Borrower, in the contracts, agreements, clearances, loss protection covers, etc, pertaining to Building No.1. (b) all the rights, titles, interest, benefits, claims and demands whatsoever, of the Borrower in any letter of credit, guarantee, performance bond provided by any counterparty to the Borrower, pertaining to Building No.1 (c) all the rights, titles, interest, benefits, claims and demands whatsoever, of the Borrower in the insurance contracts, policies, insurance proceeds, procured by the Borrower or procured by any of its contractors favouring the Borrower, pertaining to Building No.1.

(2) Terms for repayment:

The term loan from Lender carries interest rate of 8.25% p.a. payable monthly.

The said loan shall be repaid in structured 36 monthly installment, beginning from the end of the month of the date of first disbursement of rupee term loan and ending on January 31, 2024.

Note 2: Lender: Term Loan of INR 704 million (31 March 2023: INR Nil million) and Term loan current maturities of long-term debt - INR 38 million (31 March 2023 - INK Nil million)



Exclusive EM/ RM charge of Building No.1 along with Pari-Passu charge on all that piece or parcel of land known as Plot No. IT-5 in the Trans Thane Creek (T.T.C.) Industrial Area, MIDC (Airoli Knowledge Park) ,Navi Mumbai admeasurements, 2,02,300 Square Meters.

Exclusive charge on entire current assets (including receivables, moveable fixed assets and cash flows) and moveable fixed assets, both present and future, of Building

Exclusive charge by way of hypothecation over;

a) All the rights, titles, interest, benefits, claims and demands whatsoever, of the Borrower, in the contracts, agreements, clearances, loss protection covers, etc, pertaining to Building No.1. (b) all the rights, titles, interest, benefits, claims and demands whatsoever, of the Borrower in any letter of credit, guarantee, performance bond provided by any counterparty to the Borrower, pertaining to Building No.1 (c) all the rights, titles, interest, benefits, claims and demands whatsoever, of the Borrower in the insurance contracts, policies, insurance proceeds, procured by the Borrower or procured by any of its contractors favouring the Borrower, pertaining to Building No.1.

(2) Terms for repayment:

The term loan from Lender carries interest rate of 8.25% p.a. payable monthly.

The said loan shall be repaid in structured 180 monthly installment, beginning from the end of the month of the date of first disbursement of rupee term loan and ending on January 31, 2039.

Note 3: Lender: Term loans - INR 1,246 million (31 March 2023: INR 1,279 million); Current maturities of long-term debt - INR 33 million (31 March 2023: INR 26 million) and Bank Overdraft of INR 118 million (31 March 2023: NIL million)

(1) Nature of securities:

i) Hypotheciation of movebale fixed asset pertaining to property, present and future, ii) Hypotheciation of current asset and receivables pertaining to property, present and future iii) Escrow account and Debt service reserve account (DSRA), iv) Charge by way of Registered Mortgage Mortgage of immovable assets peratining to certain floor/unit of IT building named Building 4, v) Pari-Passu charge by way of registered mortgage on all that piece or parcel of land known as Plot No. IT-5 in the Trans Thane Creek (T.T.C.) Industrial Area, MIDC (Airoli Knowledge Park) ,Navi Mumbai admeasurements, 2,02,345 Square Meters .

(2) Terms for repayment:

The term loan from Lender carries interest rate of 8.45% p.a. payable monthly.

The said loan shall be repaid in structured 156 monthly installment, beginning from the end of the month of the date of first disbursement of rupee term loan and ending on August 31, 2034.

21 A(ii) Horizonview

Note 1: Lender: Term Loan current Maturities of Term Loan of INR Nil Million (31 March 2023: INR 1,000 million); Bank Overdraft of INR Nil million (31 March 2023 : INR 175 million)

(1) Nature of securities:

- (i) First and exclusive charge through registered mortgage over units comprising of leasable area of 4.68 lacs sq. ft. i.e company's share in Tower 'B' located at Poonamallee Road, Porur, Chennai, alongwith proportionate car parks, open space, amenities and undivided share of land (present and future) with all rights appurtenants there to along with right of way to be herein referred to as "Security Property".
- (ii) together with first and exclusive charge by way of hypothecation on Current Assets, Movable Properties, Escrow Account, Receivables and Specific Assets related to Tower B, commerzone Porur, located at Mount Poonamallee High Road, Porur, Chennai
- (iii) Unconditional and irrevocable guarantee from Mindspace Business Parks REIT.

(2) Terms of repayment:

Bullet repayment at the end of the month after 36 months from the date of first disbursement. The loan carries interest rate 9.15% p.a. for Term Loan facility and 8.25% for the OD facility (Sublimit of Term loan). The loan has been repaid during the year.

Note 2: Lender: Term Loan of INR 1,470 million (31 March 2023: INR 1,485 million); Current maturities of long-term debt of INR 15 million (31 March 2023: INR 8 million). Flexi term loan of INR Nil million (31 March 2023: INR 0 million).

(1) Nature of securities:

(i) Charge over leasable area of 0.342 Mn Sq Ft. situated on the 3rd to the 9th floor in Tower A, Commerzone comprising of two towers being Tower A and Tower B consisting of a combined triple basement, ground floor plus nine office floor, constructed on the land admeasuring approximately 5 acres 51 cents (equivalent to 22,425.13 square meters) as per revenue records bearing Survey No.25/3A, Survey No.25/4H5, Survey No.25/4H6B and Survey No.25/4I situate at 111/168, Porur village, Ambattur Taluk, Thiruvallur District, D.No.111 Mount Poonamallee High Road, Porur, Chennai 600 116.

(ii) Hypothecation of receivables pertaining to Horizonview's share of Units in Tower A through Escrow account

(2) Terms of repayment:

Repayment to be done through staggered monthly installment till November 2036. The loan carries interest rate 8.3% for the entire facility.

Note 3: Lender: Term Loan of INR 969 million (31 March 2023: INR Nil million); Current maturities of long-term debt of INR 25 million (31 March 2023: INR Nil million). Bank Overdraft of INR 118 million (31 March 2023 : INR Nil million)

(1) Nature of securities:

(i) First and exclusive charge through by way of registered mortgage of 3rd to 9th Floor in Tower B of the IT/ITES building comprising of two towers being Tower A and Tower B consisting of a combined triple basement, ground floor plus nine office floor having a carpet area of 353,882 sq. ft. along with 577 car parking spaces and 712 two wheeler parking spaces which is constructed on the larger piece of freehold land at S. No. 25/3A, 25/4H5, 25/4H68, 25/41 situated at 111/168, Porur Village, AmbatturTalk, Thiruvallur District, D. No. 111 Mount Poonamallee Road, Porur, Chennai, Tamil Nadu ~ 600116 contained by admeasurement 5.51 Acres (hereinafter called as Mortgaged Property)

ii) First and Exclusive Charge on escrow account wherein all receivables from the Mortgaged Property to be deposited.

iii) Charge by way of registered mortgage on the joint and undivided right, title and interest pertaining to mortgaged property over all that piece and parcel of free hold land at S. No. 25/3A. 25/4H5, 25/4H6B, 25/41 at Mount Poonamallee Road, Porur Chennai, Tamil Nadu - 600116 contained by admeasurement 5.51 Acres.

iv) First Charge on the relevant DSRA of -2- month of interest and principal amount by way of lien marking on Overdraft Account

(2) Terms of repayment:

Repayment to be done through 180 structured installments commencing after the end of month from the date of first disbursement. The loan carries interest rate of 8.15%

21 A(iii) KRC infra

Note 1: Lender: Term Loan of INR 3,933 million (31 March 2023: INR 4,449 million); Current maturities of long-term debt of INR 516 million (31 March 2023: INR 451 million) and Bank Overdraft of INR 196 million (31 March 2023: INR 64 million).

Terms Loans from Lender is secured by way of Mortgage on the project Land and Building of R1 and R4.

(1) Nature of securities:

- a. Exclusive registered mortgage over project Land & Building for R1 and Exclusive registered mortgage over project Land & Building for R4.
- b. Exclusive charge over receivables of Building R1 and Exclusive charge over receivables of Building R4
- c. Fixed deposit pledged DSRA equivalent to 3 months interest and principal
- d. Corporte Guarantee from Mindspace REIT

(2) Terms of repayment:

Repayment in 110 instalments upto February 10, 2030. The overdraft facility is payable on demand. Term Loan carries interest rate of 8.25% p.a.

Note 2: Lender: Term Loan of INR 4,007 million (31 March 2023: INR 467 million); Current maturities of long-term debt of INR 54 million (31 March 2023: INR 27 million) and Bank Overdraft of INR 34 million (31 March 2023: INR 395 million). Terms Loans from Lender is secured by way of Mortgage on the project Land and Building of R3

(1) Nature of securities:

- a. Exclusive Mortgage over Floor 1,2,3,4,5,12 and 13 of building R3 alongwith land appurtenant thereto
- b. Exclusive charge over receivables from Floor 1,2,3,4,5,12 and 13 of building R3
- c. Exclusive Mortgage over Floor 6 to 11 of building R3 alongwith land appurtenant thereto
- d. Exclusive charge over receivables from Floor 6 to 11 of building R3
- e. Fixed deposit pledged DSRA equivalent to 3 months interest and principal
- f. Corporte Guarantee from Mindspace REIT

(2) Terms of repayment:

Repayment in 180 installments upto March 31, 2038. The overdraft facility is repayable over 35 monthly installments starting from 31 May 2035. Term Loan carries interest rate of 8.65% p.a.

Repayment in 175 instalments upto May 31, 2038. Term Loan carries interest rate of 8.32% p.a.

21 A(iv) MBPPL

Note 1: Lender: Term Loan of INR 1,600 million (31 March 2023: INR 1,851 million); Current maturities of long-term debt c asR 249 million (31 March 2023: INR 2,613 million); Bank Overdraft of INR 231 million (31 March 2023: INR Nil million)

Nature of securities:

Term loan and overdraft from Lender are secured by assignment of lease rent receivable and exclusive charge on property being all that piece and parcel of land together with the building No.1, 3 and 4 at Airoli constructed thereon.

Exclusive 1st Charge over all the current assets, present and future, including Cashflow / rentals arising out of Building No. 1, 3 & 4, (Excluding the corresponding electricity receivables of Bldg. No. 1, 3 & 4).

Exclusive hypothecation charge on all the movable fixed assets of the property, both present and future.

Term loan and overdraft are secured by exclusive charge by way of mortgage of the building No. 2, 7, 8 & 9 (only floor no 6,7,8) alongwith undivided interest in the appurtenant land thereon at Mindspace Airoli East. Exclusive charge on the piece and parcel of land at Airoli east has been modified to pari-passu charge on entire land parcel and amended modification deed is in the process of execution.

Exclusive charge on the future cash flows of lease rentals to be received from and out of the Building 2,7,8, 9(only floor no 6,7,8).

Terms of repayment:

Term loan of Rs 3,000 Millions is repayable 168 monthly installments starting from 30 September 2018. The loan carries interest rate of 9.40%

Overdraft of Rs. 500 millions is repayable along with the term loans and carries interest rate of 9.40% p.a. currently.

The above loan of 3,500 million has been repaid during the year.

Term loan of Rs 2,530 Millions is repayable 156 monthly installments starting from 27 March 2020. The loan carries interest rate of 8.25% p.a. currently payable monthly.

Overdraft of Rs. 1,500 millions is repayable along with the term loans and carries interest rate of 8.25% p.a. currently.

Note 2: Lender: Term Loan of INR Nil million (31 March 2023: INR 2,009 million), Current maturities of long-term debt of INR 3,199 million (31 March 2023: INR 237 million) and Bank Overdraft of INR 6 million (31 March 2023: INR Nil million)

Nature of securities

(a)(i) first and exclusive charge by way of registered mortgage on land admeasuring approx. 23,400 sq. meters located at Survey No. 35, Hissa No. 9+10+11+12B, Ahmednagar Road, Vadgaon Sheri, Pune - 411014 along with building/structures constructed/to be constructed thereon admeasuring Approx. 4.63 lakh sq.ft of leasable carpet area and car parking's and on all the movable fixed assets in the building excluding those owned by the lessees; (Security for Term Loan Facility 1 & 2)
(a)(ii) Escrow of receivables from sale/lease/transfer of the property offered as security including all revenues generated from existing and future lessees of the property;

(Security for Term Loan Facility 1 & 2)

(a)(iii) An amount equivalent to one months Debt Servicing obligation during the entire Tenure of the Facility shall be maintained in the (DSRA) maintained with KMBL at all times from the date of first disbursement. (Security for Term Loan Facility | & 2)

Terms of repayment:

Term Loan Facility 1: Term loan of 2,800 million is obtained at an interest rate of 9.65% linked to Repo rate with quarterly reset and is repayable in 144 monthly installments starting from the month after date of first disbursement. The principal installment starting from 49th Month following the month of first disbursement of the term loan, the current applicable ROI is 9.05% p.a.

Term Loan Facility 2: Term Loan is obtained at an interest rate of 9.10% linked to 6 months KMCLR with Yearly reset. The interest and Principal is payable by way of 144 streutured monthly installments starting from the next month from first disbursement date. Overdraft Facility is repayable on demand. The Current applicable ROI for the both term loan and overdraft facility is 9.05%.

Note 3: Lender: Term Loan of INR 3,293 million (31 March 2023: INR 1,677 million); Current maturities of long-term debt of INR 115 million (31 March 2023: INR 46 million) and Bank Overdraft of INR 150 million (31 March 2023: INR 4 million)



Nature of securities:

- 1) Exclusive charge by way of registered mortgage on the entire Building Nos. 5 & 6 consisting of stilt, 2 parking floors and 8 office floors having a chargeable area of about 0.86 Mn sq. ft. which is constructed on the larger piece of leaschold land known as Plot No. 3 in the Kalwa Industrial Area within the village limits of Ilthan and Airavali Taluka and registration sub-district Thane district and registration district Thane contained by admeasurement 1,98,997 square meters or thereabouts; along with first pari-passu charge on the Land.
- 2) First and exclusive charge over the lease rentals (receivables) from tenants of building no. 5&6 at Mind Space, Airoli, Navi Mumbai, District Thane, Maharashtra through an Escrow account

Terms of repayment:

Term loan is obtained at an interest rate of 8.10% with yearly teset and is repayable in 180 monthly installments.

The overdraft facility is repayable over 25 monthly installments starting from 15 March 2036. Term Loan carries interest rate of 8.10% p.a.

21 A(v) KRIT

Note 1: Lender: Overdraft facility of INR 184 million (31 March 2023: INR 283 million)

Nature of securities:

'Overdraft limit from Lender is secured with following:

Primary: Exclusive charge on the entire assets, both movables (excluding current assets) and immoveable of the Borrower in the Property, present and future Collateral:

a) Exclusive security charge on the entire current assets of the Borrower in the Property, present and future.

b) Property is defined as fillds, no 5 (alongwith appurtenant land thereto) leased to BA Continuum Solutions - with leasable area of ~ 1.14 lakhs sq ft and Floor 1 & 2 (alongwith proportionate undivided interest in the land appurtenant thereto) of Bldg no 4A & B leased to EIT Services India Pvt Ltd - with leasable area of ~ 0.43 lakhs sq ft".

"Terms of repayment:

Bank overdraft is repayable on demand

Note 2: Lender: Term Loan of INR 2,423 million (31 March 2023: INR Nil million); Current maturities of long-term debt of INR 90 million (31 March 2023: INR Nil million)

Nature of securities:

Terms Loans from Lender is secured by way of Mortgage on the project Land and Building of 3A and 3B'

- a Exclusive charge by way of hypothecation of the receivables from Bldg 3A and 3B having total leasable area of 0.44 mn sq ft
- b. Exclusive charge by way of mortgage over Bldg 3A and 3B along with proportionate undivided right, title and interest on the land
- e DSRA equivalent to 3 months interest and principal

Terms of repayment:

Repayment in 144 instalments upto Nov 10, 2035. Term Loan carries interest rate of 8.25% p.a.

21 A(vi) Sundew Properties Limited

Note 1: 'Lender; Term Loan INR 647 million (31 March 2023 : INR 705 million); Carrent maturities of long-term debt INR 59 million (31 March 2023 : INR 48 million); Bank Overdraft INR 76 million (31 March 2023 : INR 96 million)

Nature of securities:

Term loan and Bank Overdraft from Lender is secured by way of charge on All the piece & parcel of Building 14 together with sub-plot of land located at Survey no. 64, situated at Madhapur Village, Serilngampally Mandal, Ranga Reddy District, Hyderabad admeasuring approximately 14,456.45 sq. mtrs., having total leasable area of around 529,030 sq. at. including all the structures thereon both present & ruture, along with all the development potential arising thereon including additional development potential in the form of TDR, premium FSI, etc., both present and future ("Property") and Exclusive charge by way of hypothecation on the Scheduled Receivables and all insurance proceeds, both present and future pertaining to the Property and Exclusive charge by way of hypothecation on the Escrow Account along with all monies credited/deposited therein (in whatever form the same may be), and all investments in respect thereof (in whatever form the same may be) pertaining to the Property.

Terms of repayment:

'Repayable in 120 monthly instalments of varying amounts.

The Rupee Term loan facility currently carries an interest rate of 8.65% per annum and the Overdraft facility carries an interest rate of 9.10% per annum Note 2: Lender: Non current borrowings of INR 1,636 million (31 March 2023: INR 93 million); Current maturities of long-term debt of INR 90 million (31 March 2023: INR 4 million).

Flexi term loan of INR 362 million (31 March 2023: INR 380 million); Current maturities of Flexi term loan of INR 18 million (31 March 2023: INR 10 million)

Nature of securities:

- 1. First and Exclusive charge by way of Equitable mortgage on the demarcated portion of the land admeasuring about 12,008.46 sq. mtrs (2.96 acres) (de-notified SEZ Portion) being a portion of the larger property together with the Building No. 11 consisting of 3 basement, 1 stilt, 1 (Parking + office) and 13 office floors admeasuring about 6,02,456 sq. ft. at the Borrower's SEZ/NON SEZ project comprising of 40.25 acres land (larger Property) bearing Survey No. 64 (part) being and situated at Madhapur Village, Serilingmpally Mandal, Ranga Reddy District, Hyderabad 500081
- 2. First and exclusive charge over the lease rentals (receivables) from tenants of building no. 11 sittated at Mindspace Cyberabad, Madhapur, Hyderabad through an Escrow account

Terms of repayment:

Repayable in 156 staggered monthly instalments. The entire facility currently carries an interest rate of 8.00% per annum.





21 A(vii) Avacado

Note 1: Lender: Term Loan INR 2,741 million (31 March 2023: INR 2,838 million); Current maturities of long term borrowings INR 97 million (31 March 2023: INR 89 million) and Bank Overdraft of INR 49 million (31 March 2023: INR 196 million)

Nature of securities:

Loan from Lender has been secured by way

- 1) Exclusive charge by way of registered mortgage on all the piece & parcel of land located at Plot no. C-61, admeasuring approx. 3,818.19 square meters, G-Block, Bandra Kurla Complex, Bandra East, Mumbai together with the structure constructed thereon consisting of two basements and ground plus eight upper floors all collectively admeasuring 1,46,350 square feet) along with any additional TDR.
- 2) Exclusive charge on movable fixed, current assets and receivables both present and future associated with the Property.

The Rupee term loan carries interest rate of 8.65% per annum and the Overdraft facility carries an interest rate of 8.90% per annum

Terms of repayment:

Loan is repayable in 148 monthly installments.

21 A(viii) Intime properties

Note 1: Lender: Overdraft facility of INR 81 million (31 March 2023: INR Nil million)

Nature of securities:

Overdraft limit from Lender is secured against Fixed Deposit

Terms of repayment:

Bank overdraft is repayable on demand

Non-Convertible Debentures/Bonds

In December 2020, Mindspace Business Parks REIT issued 2,000 secured, listed, senior, taxable, non-cumulative, rated, redeemable, non-convertible debentures ("NCD Series 1") having face value of Rs. 10,00,000 (Rupees ten lakhs only) each, amounting to Rs. 2,000,000,000 (Rupees two thousand million only) with a coupon rate of 6.45% p.a. payable quarterly beginning from the end of first full quarter from the date of allotment i.e. 31 March 2021, with last coupon payment on the scheduled redemption date i.e. 16 December 2023. The tenure of the said NOD Series 1 is 36 months from 17 December 2020, being date of allotment.

This NCD Series 1 was listed on BSE Limited on 21 December 2020.

Security terms

NCD Series 1 are secured by each of the following security in favour of the Debenture Trustee (holding for the benefit of the NCD Holders):

- a) First and exclusive charge registered by way of simple mortgage (including receivables arising therefrom) on the aggregate leasable area of approximately 414,599 Sq. Ft. or thereabouts in buildings no. 1 and 5 of Commerzone Yerawada (approx. 43,200 sq. ft. in building no. 1 and approx. 371,399 in building no. 5) together with the proportionate undivided right, title and interest in the notionally demarcated land admeasuring approximately 18,264 sq. mtrs on which the said two building no. 1 and 5, out of all those pieces and parcels of larger land that are situated, lying and being in Village Yerawada, Taluka Haveli, District Pune ("Mortgaged Properties") or NCD Series 1.
- b) A charge on the escrow account in which receivables of the Mortgaged Properties shall be received save and except any common area maintenance charges payable to MBBPL with respect to the maintenance of the mortgaged properties.
- c) Corporate guarantee executed by MBPPL.

Redemption terms:

- a) NCD Series 1 were redeemed by way of bullet repayment at the end of 36 months from the date of allotment, i.e. 16 December 2023 and the same has been repaid during the year.
- b) Interest is payable on the last day of each financial quarter in a year (starting from 31 March, 2021) until the scheduled redemption date.
- c) The Coupon shall be increased by 25 bps for every notch downgrade in the rating by the Credit Rating Agency. In case rating is upgraded after any rating downgrade, the Coupon shall be decreased by 25 bps for each upgrade.
- d) Upon occurrence of a mandatory redemption event, the Debenture Trustee may, by issuing not less than 30 (thirty) business days' notice to the Issuer require the Issuer to redeem in full, all the debentures then outstanding by paying an amount equal to the total mandatory redemption amount in respect of each debenture.





21 B(ii) In March 2021, Mindspace REIT issued 3,750 10 year G-Sec linked secured, listed, senior, taxable, non-cumulative, rated, principal protected – market linked, redeemable, non-convertible debentures ("Market Linked Debentures / MLD Series 2") having face value of Rs. 10,00,000 (Rupees ten lakhs only) each, amounting to Rs. 3,750,000,000 (Rupees three thousand seven hundred fifty million only). The tenure of the said MLD Series 2 is 38 months from 18 March 2021, being date of allotment of the MLD Series 2 and coupon, if any shall be payable on the Scheduled Redemption Date i.e. on maturity on 17 May 2024. The coupon payoff structure is linked to condition where the payoff will be fixed on the final fixing date i.e. 16 April 2024. If identified 10 year G-Sec's last traded price as on final fixing date is greater than 25% of its last traded price as on initial fixing date i.e. 18 March 2021, the coupon rate will be 6.65% p.a. If identified 10 year G-Sec's last traded price as on final fixing date is less than or equal to 25% of its last traded price as on initial fixing date, the coupon rate will be zero percent. As per the valuers report in respect of valuation of these MLD Series 2, the probability of occurrence of such an event (last traded price of identified 10 year G-Sec on final fixing date being less than or equal to 25% of its last traded price on initial fixing date) is remote and hence the value of the option considered as zero.

This MLD Series 2 was listed on BSE Limited on 22 March 2021.

Security terms

MLD Series 2 are secured by each of the following security in favour of the Debenture Trustee (holding for the benefit of the Debenture Holders):

- a) First and exclusive charge being created by way of equitable mortgage on the aggregate leasable area of approximately 13,71,442 Sq. Ft. or thereabouts in buildings no. 12A and Units of Building 12B of Madhapur, Hyderabad (approx. 12,69,140 sq. ft. in building no.12A and approx. 1,02,302 sq. ft in building no. 12B) together with the proportionate undivided right, title and interest in the notionally demarcated land admeasuring approximately 29,842 sq. mtrs on which the said two building no.12A and 12B, out of all those pieces and parcels of larger land that are situated, lying and being in Madhapur Village, Serilingampally Mandal, Ranga Reddy District, Hyderabad ("Mortgaged Properties"), for MLD Series 2.
- b) First ranking exclusive charge created by way of a hypothecation over the Hypothecated Properties of MLD Series 2.
- c) A charge on the escrow account has been created, in which receivables of the Mortgaged Properties of Sundew shall be received, save and except any common area maintenance charges payable to Sundew with respect to the maintenance of the mortgaged properties.
- d) Corporate guarantee executed by Sundew.

Redemption terms:

- a) MLD Series 2 are redeemable by way of bullet payment at the end of 38 months from the date of allotment, i.e. 17 May 2024. accordingly the same has been classified as current maturities of long term borrowings as on 31 March 2024.
- b) The Coupon shall be increased by 25 bps for every notch downgrade in the rating by the Credit Rating Agency. In case rating is upgraded after any rating downgrade, the Coupon shall be decreased by 25 bps for each upgrade. The Investors shall have the right to accelerate the MLD Series 2 if the rating is downgraded to A+.
- c) Upon occurrence of a mandatory redemption event, the Debenture Trustee may, by issuing not less than 30 (thirty) business days notice to the Issuer require the Issuer to redeem in full, all the Debentures then outstanding by paying an amount equal to the total mandatory redemption amount in respect of each Debenture.
- In March 2021, Mindspace Business Parks REIT issued 750 secured, listed, senior, taxable, non-cumulative, rated, redeemable, non-convertible debentures ("NCD Series 2") having face value of Rs. 10,00,000 (Rupces ten lakhs only) each, amounting to Rs. 750,000,000 (Rupces seven hundred fifty million only) with a coupon rate of 6.6861% p.a. payable quarterly beginning from the end of first full quarter from the date of allotment i.e. 30 June 2021, with last coupon payment on the scheduled redemption date i.e. 17 May 2024. The tenure of the said NCD Series 2 is 38 months from 18 March 2021, being date of allotment.

 NCD Series 2 was listed on BSE Limited on 22 March 2021.

Security terms

NCD Series 2 are secured by each of the following security in favour of the Debenture Trustee (holding for the benefit of the NCD Holders):

- a) First and exclusive charge being registered by way of simple mortgage (including receivables arising therefrom) on the aggregate leasable area of approximately 151,460 Sq. Ft. or thereabouts in building no. 4 of Commerzone Yerawada together with the proportionate undivided right, title and interest in the notionally demarcated land admeasuring approximately 9,561 sq. mtrs on which the said building, out of all those pieces and parcels of larger land that are situated, lying and being in Village Yerawada, Taluka Haveli, District Pune ("Mortgaged Properties") of NCD Series 2.
- b) A charge on the escrow account has been created, in which receivables of the Mortgaged Properties shall be received, save and except any common area maintenance charges payable to MBPPL with respect to the maintenance of the mortgaged properties.
- c) Corporate guarantee executed by MBPPL.

Redemption terms:

- a) NCD Series 2 are redeemable by way of bullet repayment at the end of 38 months from the date of allotment, i.e. 17 May 2024. accordingly the same has been classified as current maturities of long term borrowings as on 31 March 2024.
- b) Interest is payable on the last day of each financial quarter in a year (starting from 30 June, 2021) until the scheduled redemption date.
- c) The Coupon shall be increased by 25 bps for every notch downgrade in the rating by the Credit Rating Agency. In case rating is upgraded after any rating downgrade, the Coupon shall be decreased by 25 bps for each upgrade.
- d) Upon occurrence of a mandatory redemption event, the Debenture Trustee may, by issuing not less than 30 (thirty) business days' notice to the Issuer require the Issuer to redeem in full, all the debentures then outstanding by paying an amount equal to the total mandatory redemption amount in respect of each debenture.
- In September 2021, Sundew Properties Limited issued 4,000 Senior, Listed, Rated, Secured, Non-Cumalative, Taxable, Transferable, Redeemable Non-Convertible Debentures of ("Sundew NCD 1") having face value of Rs. 10,00,000 (Rupees ten lakhs only) each, amounting to Rs. 4,000,000,000 (Rupees four thousand million only) with a coupon rate of 6.1% p.a. payable quarterly beginning from the end of first full quarter from the date of allotment (date of allotment being 28 September 2021 and end of first full quarter being 31 December 2021), with last coupon payment on the scheduled redemption date i.e. 28 June 2024. The tenure of the said NCD is from deemed date of allotment i.e. 28 September 2021, till scheduled redemption date i.e. 28 June 2024.

 This NCD was listed on BSE Limited on 1 October 2021.

Security terms:

NCD 1 are secured by each of the following security in favour of the Debenture Trustee (holding for the benefit of the NCD Holders) (as further detailed in security documents):

- 1. First ranking exclusive security interest by way of an equitable mortgage over identified immovable properties (as identified below); First ranking sole and exclusive security interest by way of hypothecation over
- (a) the current & future movable assets owned by the Sundew and receivables pertaining to identified immovable properties Building 20 with 709,165 square feet carpet area (save and except 11,974 square feet carpet area of cafeteria and 1,520 square feet carpet area of SEZ office), Building 12B (unit no 1301 (22,069 square feet carpet area), unit no 1302 (16,296 square feet carpet area), unit no 1302 (16,296 square feet carpet area), unit no 1401 (37,050 square feet carpet area) Part Project Mindspace Madhapur, Hyderabad Buildings
- (b) the escrow account and the subscription account and all amounts standing to the credit of, or accrued or accruing on escrow account and the subscription account.
- 2. NCD are backed by guarantee provided by Mindspace REIT.





Redemption terms:

- a) NCD 1 are redeemable by way of bullet payment on 28 June 2024.
- b) Interest is payable on the last day of each financial quarter in a year (starting from 31 December, 2021) until the scheduled redemption date.
- c) The Coupon shall be increased by 25 bps for every notch downgrade in the rating by the Credit Rating Agency. In case rating is upgraded after any rating downgrade, the Coupon shall be decreased by 25 bps for each upgrade.
- d) Upon occurrence of a mandatory redemption event, the Sundew shall issue mandatory redemption notice within 2 business days and no later than than 30 (thirty) Business Days from issuance of mandatory redemption notice (unless instructed otherwise by debenture trustee), redeem in full (or as the case may be, in part) all the Debentures then outstanding by paying an amount equal to the mandatory redemption amount in respect of each Debenture.
- In February 2022, Mindspace Business Parks REIT issued 5,000 senior, listed, rated, secured, non-cumulative, taxable, transferable, redeemable, non-convertible debentures ("NCD Series 3") having face value of Rs. 10,00,000 (Rupees ten lakhs only) each, amounting to Rs. 5,000,000,000,000 (Rupees five thousand million only) with a coupon rate of 6.35% p.a. Coupon on the outstanding Nominal value of each debenture shall be applicable and computed from day to day ,be prorated on an actual/ actual basis for the actual number of days in the Coupon Period and be payable in arrears on the relevant Coupon Payment date to the Debenture Holder whose name is appearing on the Register of Beneficial Owners as on the Record Date. The Issuer hereby aknowledges and agrees that there shall be no moratorium period for the payment of Coupon. The first Coupon payment Date is 31 March 2022, with last coupon payment on the scheduled redemption date i.e. 31 December 2024. The tenure of the said NCD Series 3 is 35 months from 1 February 2022, being date of allotment.

 This NCD Series 3 was listed on BSE Limited on February 04, 2022

Security terms

NCD Series 3 are secured by each of the following security in favour of the Debenture Trustee (holding for the benefit of the NCD Holders):

a): First and exclusive charge being registered by way of simple mortgage on the carpet area of approximately 5,52,974 Sq. Ft. (save and except entire 2nd floor admeasuring 11,383 Sq. Ft. carpet area in building no. 2) (the building no. 2) situated on the Mortgage land along with proportionate covered and open parking spaces, in Building 2 together with all the beneficial rights, title and interest of the Airoli West in appurtenant to Building 2 and all erections. The Building 2 is situated on a portion of the Mortgage Land admeasuring 8.04 Hectares, which portion is notified as a Special Economic Zone & first and exclusive charge being registered by way of simple mortgage on the identified units with aggregating to carpet area of approximately 4,61,527 Sq. Ft. (identified units of building no. 3) situated on the Mortgage land along with proportionate covered and open parking spaces, in Building 3 together with all the beneficial rights, title and interest of the Assets SPV in appurtenant to Building 3 and all erections ("Mortgaged Properties") of NCD Series 3 as further detailed in transaction documents

A first ranking pari passu charge by way of a simple mortgage over the Mortgaged Land as further detailed in transaction documents

- b) A charge on the escrow account has been created, in which receivables of the Mortgaged Properties shall be received, save and except any common area maintenance charges payable to Gigaplex with respect to the maintenance of the mortgaged properties.
- c) Corporate guarantee executed by Gigaplex.

Redemption terms:

- a) NCD Series 3 are redeemable by way of bullet repayment at the end of 35 months from the date of allotment, i.e. 31 December, 2024 and accordingly the same has been classified as current maturities of long term borrowings as on 31 March 2024
- b) Interest is payable on the last day of each financial quarter in a year (starting from 31 March, 2022) until the scheduled redemption date.
- c) The Coupon shall be increased by 25 bps for every notch downgrade in the rating by the Credit Rating Agency. In case rating is upgraded after any rating downgrade, the Coupon shall be decreased by 25 bps for each upgrade.
- d) Upon occurrence of a mandatory redemption event, the Debenture Trustee may, by issuing not less than 30 (thirty) business days' notice to the Issuer require the Issuer to redeem in full, all the debentures then outstanding by paying an amount equal to the total mandatory redemption amount in respect of each debenture.
- 21 B(vi) In June 2022, Mindspace Business Parks Private Limited issued 4,900 senior, redeemable, listed, rated, secured, transferable, rupee denominated, non-convertible bonds ("Non Convertable Bonds") having face value of Rs. 10,00,000 (Rupees ten lakhs only) each, amounting to Rs. 4,900,000,000 (Rupees four thousand nine hundred trillion only) with a coupon rate linked to 3 month Government of India T-Bill plus spread of 203 bps payable quarterly, with last coupon payment on the scheduled redemption date i.e. 22 June 2027. The tenure of the said non convertible bond is 60 months from deemed date of allotment i.e. 23 June 2022, till scheduled redemption date i.e. 22, June 2027.
 - This NCB Series 1 was listed on BSE Limited on June 24, 2022. During the year, principal and interest is paid on 30 June 2023

Security Terms:

The Non Convertible Bonds are secured by

- (i) a first ranking pari passu Security by way of a simple mortgage over the specified land (larger land admeasuring 2,02,740 square meters situated at Kalwa Industrial Area sub district Thane) and
- (ii) a first ranking exclusive Security over the identified buildings having aggregate carpet area of approximately 10,40,548.98 sq.ft. (approx. 2,67,560.75 sq. ft. in Building No. 10, approx. 2,35,961.50 sq. ft. in Building no. 11 (part),approx. 2,74,449.71 sq. ft. in Building No. 12, approx. 2,62,577.02 sq. ft. in Building No. 14), receivables and Account Assets, as specifically defined in the bond trust deed dated June 02, 2022 and as further amended from time to time ("Bond Trust Deed"). (iii) Corporate guarantee by the REIT pursuant to the terms of the Bond Trust Deed.

Redemption terms:

Final Redetription Date is the date falling 60 months from the Deemed Date of Allotment (Principal repayment: 1% on 31 Mar 23, 2% on 31 Mar 24, 3% on 31 Mar 25, 4% on 31 Mar 26, 5% on 31 Mar 27 and Balance on Final Redemption Date). The said non convertible bonds are voluntarily redeemable by the company upon the expiry of the lock-in prescribed under the Applicable Laws as specifically defined in the Bond Trust Deed. Non convertible bond holders have a put option at the end of 54 months from Deemed Date of Allotment as specified in the Bond Trust Deed.

On and from the occurrence of a Rating Downgrade Event/ Rating upgrade Event, the Spread shall stand increased/ decreased by 0.25% per annum over and above the immediately preceding Coupon as on the date of the occurrence of such Rating Downgrade/ Upgrade Event





In July 2022, Mindspace Business Park REIT issued 5,000 senior, listed, rated, secured, non-cumulative, taxable, transferrable, redeemable, non-convertible debentures of face value of INR 1,000,000 (Indian Rupees One Million) per Debenture for aggregate principal amount of upto INR 5,000,000,000/. (Rupees Five Thousand Million Only) with a coupon rate of 7.95% p.a. Coupon on the outstanding Nominal value of each debenture shall be applicable and computed from day to day, be prorated on an actual/ actual basis for the actual number of days in the Coupon Period and be payable in arrears on the relevant Coupon Payment date to the Debenture Holder whose name is appearing on the Register of Beneficial Owners as on the Record Date. The first Coupon payment Date is 30 Sept 2022, with last coupon payment on the scheduled redemption date i.e. 27 July 2027. The tenure of the said NCD Series 4 is 60 months.

This NCD Series 4 was listed on BSE Limited on July 29, 2022 Security terms

NCD Series 4 are secured by each of the following security in favour of the Debenture Trustee (holding for the benefit of the NCD Holders):

- a) First ranking sole and exclusive security interest by way of an equitable mortgage on carpet area of approximately 779,466 sq ft in building 12 D (identified units of building) of Madhapur, Hyderabad along with the common areas, usage and access rights appurtenant to the units mortgaged in Building 12D as mentioned in the trust deet, situated on a notionally demarcated land admeasuring approximately 17414.77 square metres (equivalent to 4.30 acres), forming part of a portion of land admeasuring 14.02 hectares equivalent to 34.64 acres or thereabout declared as 'Special Economic Zone' land from and out of the larger piece of land bearing Survey no. 64(part), lying, being and situated at Madhapur Village, Serilingampally Mandal. Ranga Reddy District, Hyderabad.
 - b) A charge on the escrow account has been created, in which receivables of the Mortgaged Properties shall be received, save and except any common area maintenance charges payable to Sundew with respect to the maintenance of the mortgaged properties.
 - c) Corporate guarantee executed by Sundew Properties Limited.

Redemption terms:

- a) NCD Series 4 are redeemable by way of bullet repayment at the end of 60 months from the date of allotment, i.e. 27 July, 2027
- b) Interest is payable on the last day of each financial quarter in a year (starting from 30 September 2022) until the scheduled redemption date.
 - c) The Coupon shall be increased by 25 bps for every notch downgrade in the rating by the Credit Rating Agency. In case rating is upgraded after any rating downgrade, the Coupon shall be decreased by 25 bps for each upgrade.
 - d) Upon occurrence of a mandatory redemption event, the Debenture Trustee may, by issuing not less than 30 (thirty) business days' notice to the Issuer require the Issuer to redeem in full, all the debentures then outstanding by paying an amount equal to the total mandatory redemption amount in respect of each debenture.
- 21 B(viii) On 15 March 2023, Mindspace Business Parks REIT issued 55,000 (fifty five thousand) Green Debt Securities in the form of listed, rated, secured, non-cumulative, taxable, transferable, redeemable non-convertible debentures ("Mindspace REIT Green Bond 1") having nominal value of Rs. 1,00,000 (Rupees One lakh only) each, amounting to Rs. 5,500,000,000 (Rupees Five thousand five hundred million only) with a coupon rate of 8,32% p.a. payable quarterly beginning from the end of first quarter from the date of allotment i.e. 15 March 2023, with last coupon payment on the scheduled redemption date i.e. 13 April 2026. The tenure of the said Mindspace REIT Green Bond 1 is 3 year and 30 days from 15 March 2023, being date of payment of first coupon is 31 March 23.

 Mindspace REIT Green Bond 1 was listed on BSE Limited on 16 March 2023.

Security terms:

Mindspace REIT Green Bond 1 are secured by each of the following security in favour of the Debenture Trustee (holding for the benefit of the NCD Holders) as more particularly described in the transaction documents, summarized as follows:

- a) First and exclusive charge registered by way of equitable mortgage (including receivables arising therefrom) on the aggregate leasable area of approximately 1.067 million square feet or thereabouts in buildings no. 5B and 9 of Mindspace Madhapur, Hyderabad (approx. 245,977 sq. ft. in building no. 5B and approx. 821,717 building no. 9) together with the proportionate undivided right, title and interest in (i) the notionally demarcated land admeasuring approximately 7,169.90 square metres (equivalent to 1.7717 acres) on which Building 5B is situated, and (ii) the notionally demarcated land admeasuring approximately 16,871.82 square metres (equivalent to 4.17 acres) on which Building 9 is situated.
- b) A charge on the escrow account in which receivables of the Mortgaged Properties shall be payable to Intime Properties Limited.
- c) Corporate guarantee executed by Intime Properties Limited.

Redemption terms:

- a) Mindspace REIT Green Bond 1 are redeemable by way of bullet repayment at the end of 3 years and 30 days from the date of allotment (date of allotment being 15 March 2023 and date of redemption being 13 April 2026).
- b) Interest is payable on the last day of each financial quarter in a year (starting from 31 March, 2023) until the scheduled redemption date and on the scheduled redemption date.
- c) The Coupon shall be increased by 25 bps for every notch downgrade in the rating by the Credit Rating Agency. In case rating is upgraded after any rating downgrade, the Coupon shall be decreased by 25 bps for each upgrade.
- d) Upon occurrence of a mandatory redemption event, the Debenture Trustee may, by issuing not less than 30 (thirty) business days' notice to the Issuer require the Issuer to redeem in full, all the debentures then outstanding by paying an amount equal to the total mandatory redemption amount in respect of each debenture.
- 21 B(ix) In June 2023, Mindspace Business Park REIT issued 50,000 listed, rated, secured, non-cumulative, taxable, transferrable, redeemable, non-convertible debentures of face value of INR 1,00,000 (Indian Rupees One Lakh only) per Debenture for aggregate principal amount of upto INR 5,000,000,000/- (Rupees Five Thousand Million Only) with a coupon rate of 7.75% p.a. payable quarterly. Coupon on the outstanding Nominal value of each debenture shall be applicable and computed from day to day, be prorated on an actual/ actual basis for the actual number of days in the Coupon Period and be payable in arrears on the relevant Coupon Payment date to the Debenture Holder whose name is appearing on the Register of Beneficial Owners as on the Record Date. The first Coupon payment Date is 30 June 2023, with last coupon payment on the scheduled redemption date i.e. 30 June 2026. The tenure of the said NCD Series 6 is 3 year and 29 days.

This NCD Series 6 was listed on BSE Limited on June 06, 2023.

Security terms

NCD Series 6 are secured by each of the following security in favour of the Debenture Trustee (holding for the benefit of the NCD Holders):

a) first ranking sole and exclusive security interest, by way of a registered simple mortgage on identified units in buildings 6, 7 and 8 of Commerzone Yerwada adding to a cumulative carpet area of approximately 0.7msf across these 3 buildings at Commerzone Yerwada, Pune along with the common areas, usage and access rights appurtenant to the units mortgaged in Buildings 6, 7 and 8 as mentioned in the trust deed, situated on a notionally demarcated land admeasuring approximately 26,162 square metres, forming part of a portion of land larger land admeasuring 1,03,949 square metres (after deducting 21 square metres for road from total extent of 1,03,940 square metres) at Village Yerwada, Taluka Haveli, District Pune and within the limits of Pune Municipal Corporation.

b) A charge on the escrow account has been created, in which receivables of the Mortgaged Properties shall be received, save and except any common area maintenance charges payable to Sundew with respect to the maintenance of the mortgaged properties

c) Corporate guarantee executed by Mindspace Business Parks Private Limited.



Redemption terms:

- a) NCD Series 6 are redeemable by way of bullet repayment at the end of 3 year and 29 days from the date of allotment i.e. 30 June 2026.
- b) Interest is payable on the last day of each financial quarter in a year (starting from 30 June 2023) until the scheduled redemption date.
- c) The Coupon shall be increased by 25 bps for every notch downgrade in the rating by the Credit Rating Agency. In case rating is upgraded after any rating downgrade, the Coupon shall be decreased by 25 bps for each upgrade.
- d) Upon occurrence of a mandatory redemption event, the Debenture Trustee may, by issuing not less than 30 (thirty) business days' notice to the Issuer require the Issuer to redeem in full, all the debentures then outstanding by paying an amount equal to the total mandatory redemption amount in respect of each debenture.
- 21 B(x) In September 2023, Mindspace Business Park REIT issued 50,000 listed, rated, secured, non-cumulative, taxable, transferrable, redeemable, non-convertible debentures of face value of INR 1,00,000 (Indian Rupees One Lakh only) per Debenture for aggregate principal amount of upto INR 5,000,000,000/- (Rupees Five Thousand Million Only) with a coupon rate of 8.03% p.a. payable quarterly. Coupon on the outstanding Nominal value of each debenture shall be applicable and computed from day to day, be prorated on an actual/ actual basis for the actual number of days in the Coupon Period and be payable in arrears on the relevant Coupon Payment date to the Debenture Holder whose name is appearing on the Register of Beneficial Owners as on the Record Date. The first Coupon Payment Date is 30 September 2023, with last coupon payment on the scheduled redemption date i.e. 10 December 2026. The tenure of the said NCD Series 7 is 3 years and 3 months

This NCD Series 7 was listed on BSE Limited on September 13, 2023.

Security terms

NCD Series 7 are secured by each of the following security in favour of the Debenture Trustee (holding for the benefit of the NCD Holders):

- a) first ranking sole and exclusive security interest, by way of an equitable mortgage on identified units in buildings 2A, 2B and 10 of Mindspace Madhapur adding to a cumulative carpet area of approximately 0.73 msf across these 3 buildings in buildings 2A, 2B and 10 as mentioned in the trust deed, situated on a notionally demarcated land admeasuring approximately 36,258 square metres, being and situated at Mindspace Madhapur, Madhapur Village, Serilingampally Mandal, Ranga Reddy District, Hyderabad.
- b) first ranking sole and exclusive security interest by way of a hypothecation over Collection Account and Escrow Account and all amounts standing to the credit of or accrued or accruing on, receivables, movable assets pertaining to Mortgaged Immovable Properties as further specified in transaction documents.
- c) Corporate guarantee executed by KRIT.

Redemption terms:

- a) NCD Series 7 are redeemable by way of bullet repayment at the end of 3 year and 3 months from the date of allotment i.e. 10 December 2026.
- b) Interest is payable on the last day of each financial quarter in a year (starting from 30 September 2023) until the scheduled redemption date with last payment falling on the scheduled redemption date.
- c) The Coupon shall be increased by 25 bps for every notch downgrade in the rating by the Credit Rating Agency. In case rating is upgraded after any rating downgrade, the Coupon shall be decreased by 25 bps for each upgrade.
- d) Upon occurrence of a mandatory redemption event, the Debenture Trustee may, by issuing not less than 30 (thirty) business days' notice to the Issuer require the Issuer to redeem in full, all the debentures then outstanding by paying an amount equal to the total mandatory redemption amount in respect of each debenture.
- In March 2024, Mindspace Business Park REIT issued 34,000 listed, rated, secured, non-cumulative, taxable, transferrable, redeemable, non-convertible debentures of face value of INR 1,00,000 (Indian Rupees One Lakh only) per Debenture for aggregate principal amount of upto INR 3,400,000,000/- (Rupees Three Thousand Four Hundred Million Only) with a coupon rate of 7.93% p.a. payable quarterly. Coupon on the outstanding Nominal value of each debenture shall be applicable and computed from day to day, be prorated on an actual/ actual basis for the actual number of days in the Coupon Period and be payable in arrears on the relevant Coupon Payment date to the Debenture Holder whose name is appearing on the Register of Beneficial Owners as on the Record Date. The first Coupon Payment Date is 31 March 2024, with last coupon payment on the scheduled redemption date i.e. 20 March 2027. The tenure of the said NCD Series 8 is 3 years.

This NCD Series 8 was listed on BSE Limited on March 22, 2024.

Security terms

NCD Series 8 are secured by each of the following security in favour of the Debenture Trustee (holding for the benefit of the NCD Holders):

- a) first ranking sole and exclusive security interest, by way of an equitable mortgage on identified units in buildings 1, 4, 5 and Amenity building of Commerzone Yerwada adding to a cumulative leasable area of approximately 0.55 msf and carpet area of c.0.43 msf across these 4 buildings in buildings as mentioned in the trust deed, situated on a notionally demarcated land admeasuring approximately 27,826 square metres, being and situated at Village Yerawada, Taluka Haveli, District Pune and within the limits of Pune Municipal Corporation, and bounded as follows:.
- b) first ranking sole and exclusive security interest by way of a simple mortgage over Collection Account and Escrow Account and all amounts standing to the credit of or accrued or accruing on, receivables, movable assets pertaining to Mortgaged Immovable Properties as further specified in transaction documents.
- c) Corporate guarantee executed by MBPPL.

Redemption terms:

- a) NCD Series 8 are redeemable by way of bullet repayment at the end of 3 year from the date of allotment i.e. 21 March 2024.
- b) Interest is payable on the last day of each financial quarter in a year (starting from 31 March 2024) until the scheduled redemption date with last payment falling on the scheduled redemption date.
- c) The Coupon shall be increased by 25 bps for every notch downgrade in the rating by the Credit Rating Agency. In case rating is upgraded after any rating downgrade, the Coupon shall be decreased by 25 bps for each upgrade.
- d) Upon occurrence of a mandatory redemption event, the Debenture Trustee may, by issuing not less than 30 (thirty) business days' notice to the Issuer require the Issuer to redeem in full, all the debentures then outstanding by paying an amount equal to the total mandatory redemption amount in respect of each debenture.

Refer Note 47 for Ratio disclosure



22 Other non-current financial liabilities

Particulars	As at 31 March 2024	As at 31 March 2023
Security deposits	3,234	3,445
Retention money payable - due to micro and small enterprises - others	37 21	31 111
Capital creditors		
- Due to micro and small enterprises	-	-
- Others	63	31
Interest accrued but not due on debentures		535
	3,355	4,153

23 Provisions (Non current)

Particulars	As at	As at
	31 March 2024	31 March 2023
Provision for employee benefits		
- gratuity	23	26
- compensated absences	11	14
Other Provision (Refer Note 40 (7)(c))	27	27
	61	67

24 Deferred tax liabilities (net)

Particulars	As at	As at
	31 March 2024	31 March 2023
Deferred tax liabilities (net)	3,732	2,494
	3,732	2,494

25 Other non-current liabilities

26

Particulars	As at 31 March 2024	As at 31 March 2023
Unearned rent	431	482
	431	482

Short term borrowings		
Particulars	As at 31 March 2024	As at 31 March 2023
Secured:		
Loans repayable on demand		
- overdraft from banks (refer Note 21 A)	1,364	1,219
Unsecured:		
- Commercial Paper (Refer note 26(i)) (31 March 2023 : Nil)	1,446	14
Current maturities of long-term debt (Secured) 10 year G-Sec linked secured, listed, senior, taxable, non-cumulative, rated, principal protected – market linked, redeemable, non-convertible debentures ("Market Linked Debentures / MLD Series 2") (net of issue expenses, at amortised cost) (refer Note 21 B(ii))	3,749	
Secured, listed, senior, taxable, non-cumulative, rated, redeemable non-convertible debentures (NCD Series 2) (net of issue expenses, at amortised cost) (refer Note 21 B(iii))	750	8
- Secured, listed, senior, taxable, non-cumulative, rated, redeemable non-convertible debentures (NCD Series 1) (net of issue expenses, at amortised cost) (Refer Note 21 B(i))	9 2 9	1,996
Secured, listed, senior, taxable, non-cumulative, rated, redeemable non-convertible debentures (NCD Series 3) (net of issue expenses, at amortised cost) (refer Note 21 B(v))	4,986	:=
Senior, Listed, Rated, Secured, Non-Cumulative, Taxable, Transferable, Redeemable Non-Convertible Debentures (Sundew NCD 1) (refer Note 21 B(iv))	3,998	3
Bonds - Senior, Listed, Rated, Secured, Non-Cummulative, Taxable, Fransferable, Redeemable Non-Convertible Bonds (MBPPL NCB 1) (Refer note 21 B(vi))	120	98
- from banks (refer Note 21 A)	4,475	5,357
- from other parties (refer Note 21 A)	106	13
- Flexi term loan (refer Note 21 A(vi)-Note 2))	18	10
de la companya del la companya de la	20,892	8,693





- 26(i) (a) On 20 December 2022, Mindspace Business Parks REIT issued 2,000 Commercial Papers with a face value of Rs. 5,00,000 (Rupees five lakhs only) each, at a discount of 7.2% per annum to the face value. The discounted amount raised by the REIT through MREIT CP/I was Rs. 982,556,000 (Rupees nine hundred eighty two million five lakhs fifty six thousands only) and the value payable on maturity is Rs. 1000.000,000 (Rupees one thousand million only). Discount on Commercial papers is amortized over the tenor of the underlying instrument. The commercial papers were listed on BSE and matured and repaid on 20 March 2023.
 - (b) On 19 December 2023, Mindspace Business Parks REIT issued 3,000 Commercial Papers with a face value of Rs. 5,00,000 (Rupees five lakhs only) each, at a discount of 8.0% per annum to the face value. The discounted amount raised by the REIT through MREIT CP/Series-2/2023-24 was Rs. 1,446,117,000 (Rupees one thousand four hundred forty six million one hundred and seventeen thousands only) and the value payable on maturity is Rs. 1,500,000,000 (Rupees one thousand five hundred million only). Discount on Commercial papers is amortized over the tenor of the underlying instrument. The commercial papers were listed on BSE and will mature on 6 June 2024

Trade payables		1 1
Particulars	As at	As at
	31 March 2024	31 March 2023
Trade Payables		
stotal outstanding dues of micro enterprises and small enterprises	224	133
total outstanding dues of creditors other than micro enterprises		
and small enterprises *	864	576
	1,088	709

^{*} Refer note 46 for related party disclosure.

Particulars	As at	As at
	31 March 2024	31 March 2023
Employees dues payable	10	13
Interest accrued but not due on loans from		
- banks / financial institutions	60	44
- debenture/bonds	830	3
Interest accrued and due on others	40	21
Security deposits	5,892	5,162
Retention dues payable		
- due to micro and small enterprises	146	193
- others	246	250
Unpaid Distributions	0	0
Capital creditors		
- Due to micro and small enterprises	814	380
- Others	1,341	1,560
Other liabilities*	32	70
	9,411	7,696

^{*} Refer note 46 for related party disclosure.

29 Provisions (Current)

As at	As at
31 March 2024	31 March 2023
4	4
3	3
	27
7	34

30 Other current liabilities

Particulars	As at 31 March 2024	As at 31 March 2023
Unearned rent	334	365
Advances received from customers	17	46
Statutory dues	375	308
Other advances	14	54
Other payable*	445	354
	1,185	1,127

^{*}This includes Unspent Corporate Social Responsibility amount.

31 Current tax liabilities (net)

Particulars	As at 31 March 2024	As at 31 March 2023
Provision for income-tax, net of advance tax	35	25
	35	25





(All amounts in Rs. million unless otherwise stated) MINDSPACE BUSINESS PARKS REIT RN:IN/REIT/19-20/003 Condensed Consolidated Financial Statements Notes to Accounts

32 Revenue from operations

				The same and	The second secon			
Particulars	For the quarter ended For the 31 March 2024 31 D (Unaudited)	For the quarter ended 31 December 2023 (Unaudited)	For the quarter ended 31 March 2023 (Unaudited)	For the half year enced 31 March 2024 (Unaudited)	For the half year ended 30 September 2023 (Unaudited)	For the half year ended 31 March 2023 (Unaudited)	For the year ended 31 March 2024 (Audited)	For the year ended 31 March 2023 (Audited)
Sale of services Facility rentals	4,564	4,536	4,171	9,100	8,895	8,311	17,995	16,047
Maintenance services	1,144	1,131	1,022	2,275	2,117	1,874	4,392	3,478
Sale of Equipment	7	\$	15	12	42	80	54	459
Less: Cost of Equipment sold	(7)	(5)	(15)	(13)	(42)	(80)	(54)	(459)
Revenue from nower cumbly	189	195	134	384	380	277	764	290
Revenue from works contract services (Refer Note 6(a))	131	0	279	131	524	441	929	2,277
Other operating income	.,	69	37	129	66	76	228	091
Interest income from mance lease Sale of curring construction material and seran	o v	21	24	26	66	09	125	83
Compensation*		56	.85	99	77	981	133	981
	001'9	100'9	2,667	12,101	12,191	11,225	24,292	22,821

^{*} it mannly includes one time compensation received from tenants for termination of letter of intent/lease deed during the lock in period

Particulars	For the quarter ended For the quarter ended	For the quarter ended	For the quarter ended	For the half year ended	For the half year ended	For the half year ended	For the year ended	For the year ended
	31 March 2024 (Unaudited)	31 December 2023 (Unaudited)	31 March 2023 (Unaudited)	31 March 2024 (Unaudited)	30 September 2023 (Unaudited)	31 March 2023 (Unaudited)	31 March 2024 (Audited)	31 March 2023 (Audited)
Interest income								
- on fixed deposits	77	75	∞	152	06	11	242	33
- on electricity deposits	4	3	3	7	=	7	18	14
- on Income-tax refunds	11	•	13	11	18	26	29	96
- others	2	-	9	60	\$0	11	8	14
CTOTO	94	79	30	173	124	19	297	157
34 Other income	7	2000	Cor the amount and a	For the helf weer ended For the half were ended	For the half year ended	For the half year ended	For the year ended	For the year ended
Particulars	31 March 2024 31 December 2023	31 December 2023	31 March 2023	31 March 2024	30 September 2023	31 March 2023	31 March 2024	31 March 2023
	(Unaudited)	(Unaudited)	(Unaudited)	(Unaudited)	(Unaudited)	(Unaudited)	(Audited)	(Audited)
Gain on redemption of investments	***	6	13	71	81	21	35	38
Liabilities no longer required written back	30	10	13	40	84	16	124	11
Miscellaneous income	6	6	0	18	3	4	21	∞
	47	28	26	75	105	14	180	63





35 Employee benefits expense*								
Particulars	For the quarter ended 31 March 2024 (Unaudited)	For the quarter ended 31 December 2023 (Unaudited)	For the quarter ended 31 March 2023 (Unaudited)	For the quarter ended For the quarter ended For the quarter ended For the quarter ended For the platf year ended For the half	For the half year ended 30 September 2023 (Unaudited)	For the half year ended 31 March 2023 (Unaudited)	For the year ended For the year ended 31 March 2024 31 March 2023 (Audited)	For the year ended 31 March 2023 (Audited)
Salaries and wages	89	65	19	133	134	128	267	254
Contribution to provident and other funds	S	4	5	6	6	6	18	17
Gratuity expenses	(8)	3	(2)	(5)	9	1	1	4
Compensated absences	(1)	1	(1)	(0)	I	800	1	2
Staff welfare expenses	4	2	3	9	5	œ	11	10
	89	75	99	143	155	146	298	287

* Employee benefits expenses majorly refers to employees of facilities maintenance services.

Particulars	For the quarter ended	For the quarter ended	For the quarter ended	For the half year ended	For the half year ended	For the half year ended	For the year ended	For the year ended
	31 March 2024	31 December 2023	31 March 2023	31 March 2024	30 September 2023	31 March 2023	31 March 2024	31 March 2023
	(Unaudited)	(Unaudited)	(Unaudited)	(Unaudited)	(Unaudited)	(Unaudited)	(Audited)	(Audited)
Rent	m	4	\$	7	7	000	14	
Property tax	166	141	144	343	326	290	699	999
Repairs and maintenance	481	424	437	905	735	728	1,640	1,276
Electricity, water and diesel charges	183	197	150	380	454	313	834	641
Travelling and conveyance	16	2	9	18	6	12	27	15
Rates and taxes	7	3	5	10	11	12	21	21
Donation	1	-	-	2	1	-	3	4
Provision for Unbilled revenue	1		•	•	57	((•	57	•
Business support fees	22	21	18	43	55	43	86	98
Assets written off/ Demolished	25	•	8	25	11	77	36	187
Filing fees and stamping charges	7	18	18	25	37	28	62	55
Business promotion expenses/advertising expense	63	53	11	116	50	38	166	64
Bank Charges	5	2	2	7	3	2	10	9
Bad debts written off	1		1	1	1		2	1
Corporate Social Responsibility expenses	46	47	44	93	93	68	186	174
Revenue share	90	49		66	57	•	156	
Provision for Doubtful Debts (expected credit	9	(2)	15	5	5	20	10	50
loss allowance)								
Foreign exchange loss (net)	0	0	•	-	0	•	1	_
Miscellaneous expenses	42	21	5	63	23	93	98	121
	1994	210.1	310	0.143	1 036	1.754	4.070	0000





37 Finance costs								
Particulars	For the quarter ended 31 March 2024 (Unaudited)	For the quarter ended 31 December 2023 (Unaudited)	For the quarter ended 31 March 2023 (Unaudited)	For the half year ended 31 March 2024 (Unaudited)	For the half year ended 30 September 2023 (Unaudited)	For the half year ended 31 March 2023 (Unaudited)	For the year ended 31 March 2024 (Audited)	For the year ended 31 March 2023 (Audited)
Interest expense - on borrowings from banks and financial institutions	959	592	486	1.248	1.031	944	2.279	1.842
- on dehentures and bonds	629	629	767	1 358	1 240	990	2 509	1,0,1
- on lease liability	, m	33	8,5	9	7	90	13	13
- on others	9	2	•	- 00	-	2	6	12
Unwinding of interest expenses on security deposits	76	601	95	206	161	061	403	380
Other finance charges	ı		4		97	4	1	4
Less: Finance costs capitalised to investment property under construction	(250)	(224)	(107)	(474)	(262)	(230)	(736)	(507)
	161,1	1,161	7176	2,352	2,214	1.882	4,566	3,431
Particulars	For the quarter ended 31 March 2024 (Unaudited)	For the quarter ended 31 December 2023 (Unaudited)	For the quarter ended 31 March 2023 (Unaudited)	For the half year ended 31 March 2024 (Unaudited)	For the half year ended 30 September 2023 (Unaudited)	For the half year ended 31 March 2023 (Unaudited)	For the year ended 31 March 2024 (Audited)	For the year ended 31 March 2023 (Audited)
Depreciation of property, plant and	34	34	33	89	62	65	130	124
Depreciation of investment property Amortisation of intangible assets	906	945	887	1,851	1,846	1,780	3,697	3,430
	940	616	920	1,919	1,908	1,845	3,827	3,554
39 Tax expense								
Particulars	For the quarter ended 31 March 2024 (Unaudited)	For the quarter ended 31 December 2023 (Unaudited)	For the quarter ended 31 March 2023 (Unaudited)	For the half year ended 31 March 2024 (Unaudited)	For the half year ended 30 September 2023 (Unaudited)	For the half year ended 31 March 2023 (Unaudited)	For the year ended 31 March 2024 (Audited)	For the year ended 31 March 2023 (Audited)
Current tax	577	492	481	1,069	1,015	979	2,084	1,895
Deferred tax charge	114	391	899	202	905	1,197	1,410	2,404
	691	883	1,149	1,574	1,920	2,176	3,494	4,299





MINDSPACE BUSINESS PARKS REIT

RN:IN/REIT/19-20/003

Condensed Consolidated Financial Statements

Notes to Accounts

(All amounts in Rs. million unless otherwise stated)

40 Contingent liabilities and Capital commitments

Contingent habilities and Capital commitments		A4
Particulars	As at	As at
	31 March 2024	31 March 2023
Contingent liabilities		
4		
Claims not acknowledged as debt in respect of		20
- Income-Tax matters (Refer note 1 below) excluding interest	963	966
- Service-Tax matters (Refer note 2 below)	368	368
- Customs duty matters (Refer note 3 below)	34	34
- Stamp duty	65	65
- Stamp duty and registration fees (Refer note 11 below)	221	-
Capital commitments		
Estimated amount of contracts remaining to be executed on capital account (net of advances) and not provided for (Refer	9,681	5,173
Note 4 below)		

Notes:

- (a) Gigaplex- An appeal has been filed for A.Y. 2010-11 before CIT(A) against the penalty order raising demand of Rs.3 million and the appeal is pending. Gigaplex has paid 20% (Rs.1 million) with a request to keep the demand in abeyance. As per Income tax website, there is no demand outstanding. Subsequent to period end, Order of CIT(A) has been received and this penalty has now been deleted.
 - (b) KRIT Contingent liability of Rs. 933 million relate to AY 2012-13 to AY 2018-19 for which it has filed appeals before CIT(A) against orders under section 143(3) / 143(3) read with section 153A of the Act contesting the disallowance of deduction under section 80IA of the Income Tax Act 1961. KRIT is hopeful of a favourable outcome for these Assessment Years. In case of unfavourable decisions in appeal for AY 2012-13 to AY 2018-19, the tax would be payable under normal tax and hence, MA' modit currently available with KRIT will no longer be available. As a result, in addition to above contingent liability, KRIT would require to pay additional tax of Rs. 326 million w.r.t. AY 2019-20 and AY 2020-21 (These years are not under litigation) because during these years KRIT has utilised the MAT credit availed during AY 2012-13 to AY 2018-19. The disallowance of deduction under section 80IA for AYs 2012-13 to 2018-19 by the Income Tax department was based on the order for earlier AY 2011-12 wherein similar disallowance was made. KRIT had challenged the said order of AY 2011-12 before the ITAT. The Hon'ble ITAT vide its order dated 06.05.2021 allowed the appeal in favour of KRIT by quashing the disallowance made by the income-tax authority. The Income Tax department has further filed an appeal before the High Court against the said order for AY 2011-12 of the Hon'ble ITAT
 - (c) Avacado- Contingent liability of Rs. 30.55 million relates to AY 2015-16 and AY 2016-17. For AY 2015-16 and AY 2016-17, the Company had filed appeals against order under section 143(3) read with 153A of the Income Tax Act, 1961 on account of disallowances u/s 14A and u/s 80IA which were disposed-off in favour of the Company in earlier year. The department has filed an appeal before the Hon'ble High Court against the same.

SPVs	As at	As at
	31 March 2024	31 March 2023
MBPPL	92	92
Sundew	2	2
Intime	57	57
KRIT	209	209
Avacado	8	8
	368	368

MBPPL: The SPV has received show cause and demand notices for inclusion in taxable value amounts received as reimbursement of electricity and allied charges and demand service tax there on of Rs. 92 million excluding applicable interest and penalty. SPV has filled appropriate replies to the show cause and demand notices.

Sundew: Demand for Non Payment of service tax on renting of fitouts and equipments Rs.2 Million and Demand for Interest and Penalty on account of wrong availment of credit of service tax paid on input services Rs.0 million. SPV has filed an appeals with CESTAT and matter is pending.

Intime: (a) Intime has filed an appeal with CESTAT against demand of Rs. 21 million for Non Payment of service tax on renting of fitouts and equipment for the period April 2010 to March 2015 and Department filed an appeal with CESTAT against the order of Commissioner (Appeals) deleting the demand of Rs 15 million for Non Payment of service tax on renting of fitouts and equipment for the period April 2015 to June 2017 and these matters are pending adjudication Intime received favourable order w.r.t demand of Rs. 21 million for service tax on recovery of electricity and water and irregular availment of credit of service tax paid on input services.

(b) Intime received favourable order w.r.t demand of Rs. 21 million for service tax on recovery of electricity and water and irregular availment of credit of service tax paid on input services.

KRIT: KRIT has filed an appeal with CESTAT against demand of Rs. 96 million for Non Payment of service tax on renting of fitouts and equipment for the period April 2010 to March 2015 and Department filed an appeal with CESTAT against the order of Commissioner (Appeals) deleting the demand of Rs.20 million for Non Payment of service tax on renting of fitouts and equipment for the period April 2015 to June 2017 and these matters are pending adjudication.

KRIT received favourable order w.r.t demand of Rs. 93 million for service tax on recovery of electricity and water and irregular availment of security of electricity and water and irregular availment of security of electricity and water and irregular availment of security of electricity and water and irregular availment of security of electricity and water and irregular availment of security of electricity and water and irregular availment of security of electricity and water and irregular availment of security of electricity and water and irregular availment of security of electricity and water and irregular availment of security of electricity and water and irregular availment of security of electricity and water and irregular availment of security of electricity and water and irregular availment of security of electricity and water and irregular availment of security of electricity and water and irregular availment of security of electricity and water and irregular availment of security of electricity and security of electricity and el

on input services

Avacado: (a) The SPV has received an order dated 31 January 2018 pronounced by the Commissioner (Appeals), confirming the service tax demand of Rs. 7 million (excluding applicable interest and penalty thereon) on renting of immovable property services provided to tenants during the period April 2008 to March 2011. It has filed an Appeal before the Customs, Central Excise & Service Tax Appellate Tribunal. The matter is pending adjudication.

(b) For the period April 2011 to September 2011, Avacado had received a Show Cause cum Demand Notice dated 22 October 2012 alleging non-payment of service tax of Rs. 1 million (excluding applicable interest and penalty thereon) on renting of immovable property services provided to tenants. Avacado had filed its detailed reply on 24 December 2012. No further correspondence has been received in this case.

For both the above matters, Avacado had filed applications in Form SVLDRS-1 under the Sabka Vishwas (Legacy Dispute Resolution) Scheme, 2019. Avacado had received SVLDRS-3 with service tax demand in respect of above matters. Avacado had not accepted the demand and therefore the matter remains under dispute.

- 3 Customs duty demand at the time of debonding of assets from the Software Technology Parks of India scheme (STPI) for Intime Rs. 16 million and KRIT Rs. 9 million.
 - Future Cash outflow in respect of above, if any, is determinable only on receipt of judgement / decision pending with relevant authorities.
 - KRIT Bank guarantees to Deputy Commissioner of Customs, Export Promotion Division for Rs.9 million
- The SPV wise details of capital commitments are as follows:

SPVs	As at	As at
	31 March 2024	31 March 2023
MBPPL	650	891
Gigaplex	743	770
Sundew	302	438
KRC Infra	1,970	1,513
Horizonview	113	328
KRIT	5,681	988
Avacado	68	141
Intime	154	104
	9,681	5,173

5 Avacado

a) A Suit has been filed in the year 2008 by Nusli Neville Wadia (Plaintiff) against Ivory Properties and Hotels Private Limited (Ivory) & Others which includes Avacado as one of the Defendants inter alia in respect of the land and the 'Paradigm' Industrial Park building of Avacado. The Plaintiff has prayed against Avacado and the said Ivory restraining them from carrying out further construction or any other activity on the land (on which the building Paradigm is constructed), demolition and removal of the structures on the said land, appointment of a Court Receiver in respect of the said land and Paradigm building, declaring the MOUs / Agreements entered into by Avacado with Ivory and the Plaintiff as voidable and having been avoided and rescinded by the Plaintiff and to be delivered up and cancelled, restraining from alienating, encumbering or parting with possession of structures and restraining from dealing with, creating fresh leases / licenses or renewing lease / license in respect of the said Paradigm building and from receiving or recovering any rent / license fee / compensation in respect of the said leases / licenses, depositing all the rents in the Court, etc. The Court has not granted any ad-interim relief to the Plaintiff. Avacado has filed its reply to the said Suit denying the allegations and praying that no interim relief be granted to the Plaintiff. The notice of motion for interim relief and the Suit are pending for the final hearing before the High Court.

Based on an advice obtained from an independent legal counsel, the management is confident that Avacado will be able to suitably defend and the impact, if any, on the Ind AS financial statements can be determined on disposal of the above Petition and accordingly, Ind AS Financial statements of Avacado have been prepared on a going concern basis. Further, the Plaintiff, through his advocates & solicitors, had addressed letter dated 13 February 2020 including to Mindspace REIT, the Manager, the Trustee, the Sponsors, Avacado, Mr. Ravi C. Raheja, Mr. Neel C. Raheja, Mr. Chandru L. Raheja, Ivory Properties and K Raheja Corp Pvt.Ltd., expressing his objection to the proposed Offer and any actions concerning the building Paradigm located at Mindspace Malad project. The allegations and averments made by the Plaintiff have been responded and denied by the addressees, through their advocates & solicitors. No further correspondence has been received.

b) Pursuant to the levy of service tax on renting of immovable properties given for commercial use, retrospectively with effect from 1 June 2007 by the Finance Act, 2010 some of the lessees to whom Avacado has let out its premises, have based on a legal advice, challenged the said levy and, inter-alia, its retrospective application and withheld payment of service tax to Avacado, based on certain judicial pronouncements and stay orders granted by appropriate High Courts from time to time. Further in this regard the Hon'ble Supreme Court has passed an interim order dated 14th October, 2011 in Civil appeal nos. 8390, 8391-8393 of 2011 and in compliance of which, such lessees have deposited with appropriate authority in 3 instalments, 50% of the amount such service tax not so paid by them upto 30 September 2011 and have furnished surety for the balance 50% of the amount of service tax and which amount has also been deposited by them with the authorities. Further as per Hon'ble Supreme Court's Order dated 5th April 2018 in Civil Appeal No. (s) 4487/2010, the matter is deferred until disposal of the issues pending before the nine judges Bench in Mineral Area Development Authority and others.

In view of the above and subject to the final orders being passed by the Hon'ble Supreme Court in the aforesaid appeals, there may be a contingent liability on Avacado in respect of interest payable on account of the delayed payment of service tax, which amount would be recoverable from the respective lessees by Avacado.





KRC Infra

- In respect of KRC Infra's project at Village Kharadi, Pune, a special civil suit is filed by Ashok Phulchand Bhandari against Balasaheb Laxman Shivale and 29 others in respect of inter alia an undivided share admeasuring 44.15 Ares out of the land bearing S. No 65 Hissa No. 3 for declaration, specific performance, injunction and other reliefs. Neither Gera Developments Private Limited nor KRC Infrastructure and Projects Private Limited is a party to the aforementioned suit and neither of them have been joined as parties to the civil suit or Gera Developments Private Limited nor KRC Infrastructure and Projects Private Limited have filed any intervention application. There are no orders passed in the matter affecting the suit lands or the development thereof or restraining the transfer or development of the aforesaid land in any manner whatsoever. Next date is July 15, 2024. The matter is currently pending.
- Saraswatibai Malhari Gaikwad (deceased) ("Plaintiff") through her heir Sangita Shivaji Kate through her constituted attorney Mr. Amit Jeevan Pathare has filed special civil suit no. 2040 of 2021 ("2021 Suit") against Yashwant Punaji Pathare & 65 others ("Defendants") before the Civil Judge, Senior Division, Pune ("Court") seeking inter alia preliminary decree of partition for 1/5th undivided share of the Plaintiff in the suit lands including inter alia portion of land bearing Survey No. 65/3 on which Gera Commerzone Kharadi is situated, cancellation of sale deeds, declaration permanent injunction and several other reliefs. KRC Infrastructure & Projects Private Limited is not a party to the 2021 Suit and further, no summons from the Court have been received by KRC Infrastructure & Projects Private Limited till date. Gera Developments Private Limited and Gera Resorts Private Limited i.e. Defendant No. 15 & 16 in the said suit have filed their written statement and an Application for rejection of plaint on the grounds mentioned therein. The matter is currently pending. Gera Developments Private Limited ("Gera Developments") and Gera Resorts Private Limited ("Gera Resorts"), two of the defendants in the matter have filed an application for rejection of plaint under Order VII Rule 11 of Code of Civil Procedure, which application was rejected by the Court by way of an order passed on May, 05, 2022. Thereafter, on June 22, 2022 Gera Developments and Gera Resorts have filed a written statement in the matter. On June 22, 2022 the Plaintiff has filed an application under section 151 of Code of Civil Procedure seeking injunction against certain Defendants from creating third party rights by way of sale, not to carry out construction or development activities. On June 27, 2022, the defendants. Gera Developments and Gera Resorts filed their reply to the temporary mjunction application. An application to recall the order dated May 5, 2022 was filed by defendants 1 to 15. The matter was heard on July 16, 2022, wherein the Court rejected the application filed by the defendants 1 and 15. On August 29, 2022 KRC fiftra filed an application for intervention as third party for being impleaded in the suit. The hearing was concluded on September 27, 2022 on the intervention application and the matter has been posted to October 01, 2022 for passing of an order on the Application for intervention filed by KRC Infra. On October 1, 2022 the matter was further adjourned to October 6, 2022 and further to October 7, 2022. On October 7, 2022 additional arguments were advanced on the intervention application and the matter has been posted for order on the intervention application By an order dated November 18, 2022, the Court allowed the intervention application filed by KRC Infra and directed the Plaintiff to implead the intervener i.e. KRC Infra as Defendant No. 66 in the suit within one month of the order. On December 3, 2022 the Plaintiff filed applications for amendment of the plaint and for injunction. On December 13, 2022, KRC Infra filed its say to the application for amendment By an order dated December 13, 2022, the Court allowed the application of the Plaintiff to amend the plaint in Exhibit 5. Further, by the said Order the Court has directed the Plaintiff to serve the amended compilation upon KRC Infra and KRC Infra to file its written statement along with its say to the application for temperary injunction filed by the Plaintiff. The matter was posted to January 5, 2023 for compliance. On January 5, 2023, Defendant no.66 (i.e., KRC Infrastructure and Project Private Limited) has filed ou record the written Statement and say to Application for Temporary Injunction along with affidavit in support of Say, and Application for production of documents along with List of documents. Thereafter, Defendant no. 1 to 14 filed two applications:
 - (1) an Application seeking an adjournment to file Additional Written Statement; and, (2) an Application seeking direction from the Hon'ble Court to the Plaintiff to provide documents referred to in the amended plaint filed by the Plaintiff, to the said Defendants and the matter was posted to January 11, 2023, for arguments on behalf of the Plaintiff and the Defendant no 66 on the Application for Temporary Injunction filed at Exhibit 5. On January 11, 2023, the Plaintiff advanced oral arguments before the Court on the application for temporary injunction. Thereafter, the Court adjourned the matter and the same was posted to January 24, 2023, for arguments on behalf of Defendant no.66 on the application for temporary injunction. On January 24, 2023, Defendant No. 66 filed an application for production of documents along with a separate list of documents and filed photographs on record and the matter was adjourned to February 07, 2023 for arguments on behalf of Defendant no 66 on the application for temporary injunction. On February 07, 2023 and February 21, 2023 the Defendant No. 66 advanced arguments before the Court on the Application for injunction. The matter was further posted to March 2, 2023 for concluding the arguments on Application for injunction by the Plaintiff. The Plaintiff concluded her arguments in reply to the arguments made by Defendant no.66. Defendant No. 66 filed the written notes of arguments. The Plaintiff has filed copy of the Order dated January 13, 2023, thereby granting status quo to the order dated December 05, 2022, passed in RTS Appeal No. 429 of 2022 rejecting the Appeal on merits till the final disposal of the Appeal RTS/2/A/1554/2022 filed before the Hon'ble Additional Collector, Pune. Thereafter the captioned matter has been adjourned to March 15, 2023, for filing of written arguments, if any, by the Plaintiff and other Defendants. On March 15, 2023 the matter was adjourned till March 23, 2023. On March 23, 2023 Defendant Nos. 62 and 63 filed an application for amendment of the WS filed by them and the Plaintiff has filed its say to the said application. Thereafter, the Plaintiff and the Defendant Nos. 62 and 63 argued on the aforesaid application and the Hon'ble Court was pleased to allow the aforesaid amendment application. The Defendant Nos. 16, 17, 18, 19, 51, 52 and 53 filed their written notes of arguments and the Defendant No. 16 and 17 have filed their written notes of arguments. The 2021 Suit matter has been adjourned till July 10, 2023 for passing order on Application for injunction filed by the Plaintiff. On July 19, 2023, the Court partly allowed the Application for injunction, restraining Defendant 1 and 2 from alienating and creating third party rights in any manner over suit properties 1 (a), 1 (b) and 1 (f) till disposal of the suit. On September 11, 2023 the Advocate for the Plaintiff filed an application for amendment of the suit, inter alia, seeking (a) rectification of boundaries in respect of suit property 1(e) of Defendant No. 66 i.e. KRC Infra (viz. Survey No. 65/3), (b) addition/amendment in para No. 8 and 12 stating that Defendant No. 1 to 19, 51 to 54, 63 to 67 and other defendants have refused for partition and undivided share of the Plaintiff, Thereafter, pursuant to Defendants No. 1 to 14 filing their say and matter has been adjourned to November 3, 2023 for say of other Defendants. Further, A notice of lis pendens dated February 1, 2022 has been registered at the office of Sub Registrar, Haveli no. 11, Pune. On November 3, 2023, the Plaintiff carried out the amendment and filed the amended plaint, adjourned to November 22, 2023 for filing additional written statement by Defendant No. 66 and other defendants and appearance by the Defendant No. 67. On November 22, 2023 the matter was adjourned to December 13, 2023. On December 13, 2023 the Defendant No. 66 sought time to file additional written statement and the Plaintiff filed an Application for amendment. Some Defendants filed additional Written Statements. Plaintiff filed further amendment application. Defendant Nos. 16, 17 and 66 (KRC Infra) filed say to amendment application along with application for production of documents. Matter is kept for arguments on amendment application on April 2, 2024 Being aggrieved by the Impugned Order, (i) the Plaintiff filed Appeal from Order No. 753 of 2023 along with IA No. 5246/2023, and (ii) Respondent Nos. I and 2 filed an Appeal from Order No. 32 of 2024, both before the High Court. At the request of Respondent Nos. 1 and 2, the court was pleased to tag the appeals together. The appeals are posted for hearing on May 03.2024. The matter is currently pending.





Saraswati Malhari Gaikwad (deceased) through her heir ("Appellant") filed an RTS Appeal No. 2/A/1554/2022 on June 6, 2022 before the Additional Collector, Pune ("Additional Collector") against Gera Resorts Private Limited through Mr. Ashish Jangda ("Respondents") seeking to quash and set aside the order passed on December 5, 2022 by the Sub Division Officer, Haveli ("Impugned Order") in respect of the Mutation Entry No. 27115 On January 13, 2023, pursuant to the hearing, the Additional Collector granted a stay on the Impugned Order till the final order disposing of the Appeal.On October 16, 2023, the Appellant filed an Amendment Application for impleading 13 new respondents ("Amendment Application") and the same was allowed and notices were issued to the newly added Respondents on October 16, 2023. However, the copies of the aforesaid were not served on KRC Infra and the matter was posted on December 5, 2023 for receipt of records and proceedings of i) Complaint Case no.6 of 2020 before the Ld. Circle Inspector, Kalas; ii) RTS Appeal No. 429 of 2022 before the Ld. Sub-Divisional Officer. On December 5, 2023 KRC Infra filed its say to the Amendment Application and the Appellant filed on record the R.P.A.D slips and Track Consignment Report of the said notices as the notices issued to the proposed Respondents were unserved. Appellant filed an application to issue notices to the proposed Respondents through the Talathi. KRC Infra objected to it and requested for hearing on the Amendment Application before issuing such notices. The Respondent Nos. 1 and 2 objected to the Amendment Application, filed an application, filed an application. The Court noted that no notices will be issued to the proposed Respondent Nos.1 and 2 were directed to file their reply to the Amendment Application. The Court noted that no notices will be issued to the proposed Respondent Nos.1 and 2 were directed to file their reply to the Amendment Application. The Court noted that no notices will be issued to the proposed Respondents through th

MBPPL

- Pursuant to the demerger and vesting of the Commerzone Undertaking of K Raheja Corp Pvt Ltd. (KRCPL), in MBPPL, MBPPL is the owner to the extent of 88.16 % undivided right title and interest in the land bearing S. No 144, 145 Yerawada, Pune which is comprised in the said Undertaking. "Shrimant Chhatrapati Udayan Raje Bhosale ("the Plaintiff") has filed a Special Civil Suit bearing No.133 of 2009 in the Court of Civil Judge, Senior Division Pune against the erstwhile land Owner Shri Mukund Bhavan Trust (who had entrusted development rights to MBPPL) and the State of Maharashtra, claiming to be the owner of the said land. The Hon'ble Court was pleased to reject the Application for amendment of plaint filed by the Plaintiff and allow the Third Party Applications on 14.11.2016. The Plaintiff has filed two writ petitions bearing Nos. 4415/2017 and 4268/2017 in the Bombay High Court challenging the aforesaid orders passed on 14.11.2016. The matter was transferred to another Court for administrative reasons and adjourned on several occasions for compliance of the order by the Plaintiff. On 5th March 2018 the Advocate for the Plaintiff filed a purshis on record stating that since he does not have any instructions in the matter from the Plaintiff, the Vakalatnama is being withdrawn by him and the matter was posted on 20th March 2018. On 20th March 2018 the Hon'ble Court was pleased to adjourn the matter till 22nd June 2018 since the Advocate for the Flaintiff had withdrawn the Vakalatnama and the Plaintiff was not represented by any Advocate. Writ Petition Nos. 4415/2017 and 4268/2017 filed in the Hon'ble Bombay High Court challenging the orders dated 14th November 2016 by Shrimant Chatrapati Udayanraje Bhosale against Shri. Mukund Bhavan Trust and others came up for hearing on 28 November 2017 wherein the Advocate for the Petitioner undertook to serve the copy of the petition on the Respondent No. 2 i.e. State of Licharashtra and the Hon'ble High Court was pleased to adjourn the same till 16.01.2018, 26.02.2018, 22.06.2018. On 22.06.2018 the Advocate for the Defendant No. 1 filed a purshis stating that the Defendant No. 1 (a) expired matter was further adjourned till 24.10.18, 26.11.18, 21.12.18, 01.02.2019, 25.03.2019 and 15.04.2019, 18.06.2019, 27.08.2019, 19.09.2019. On 19.09.2019 the matter has been stayed by the Hon'ble Court and further posted on 11.11.2019 for compliance of the order dated 14.11.2016 by the Plaintiff. The matter has been stayed under Sec 10 of Code of Civil Procedure. Next date 16.09.23 for steps. Both the Writ Petitions were posted on 21.09.18, 11.10.18, 22.10.18 and further posted on 10.06.19 for Admission. The matters came on board on 20.06.2019, 14.11.2019, 15.01.2019 and 21.02.2019. As per the CMIS Writ Petition No. 4415/2017 was last posted on 27.03.2020 and is yet not listed. As per the CMIS Writ Petition No. 4268/2017 was last posted on 27.03.2020 and thereafter on 23.07.20 for Admission and is yet not listed. In the management's view, as per legal advice, considering the matter and the facts, no provision for any loss / liability is presently required to be made.
- b) MBPPL is subject to other legal proceedings and claims, which have arisen in the ordinary course of business. MBPPL's management does not reasonably expect that these legal actions, when ultimately concluded and determined, will have a material and adverse effect on MBPPL's results of operations or financial condition.
- MBPPL received a communication (alleged reminder) from Pune Municipal Corporation (PMC) demanding an amount of Rs.157 million allegedly due from MBPPL based on objections by internal audit report of Pune Municipal Corporation. MBPPL, has submitted a letter denying all allegation of PMC, as MBPPL has not been served with any document referred to the said PMC letter. Subsequently MBPPL addressed one more communication stating that MBPPL would be in a position to submit their reply upon receipt of the details of amount demanded as per their reply submitted which states that if any principal outstanding is due/recoverable, MBPPL agrees to make the said payment and sought detailed clarification on the interest amount. By letter dated 20.07.2019 to MBPPL, PMC provided the copy of the audit report to MBPPL and requested MBPPL to provide its clarifications in respect of objectionable issues and furnish the challans in lieu of payment of the recoverable amount. By letter dated 17.08.2021 to the architect firm and another, PMC stated that it has not received any clarifications and provided the challans of amounts by assessing interest thereon and required submission of challan/receipt towards payment of an amount of ₹ 183.60 million recoverable against all objectionable issues. By its reply letter dated 06.09.2021 to PMC, MBPPL has again reiterated that the earlier PMC letter dated 04.02.2019 and the PMC letter dated 17.08.2021 are addressed to the wrong persons and informed PMC of the non-receipt of relevant information and documents from PMC as requested by MBPPL earlier. By letter dated 11.10.2021 to PMC, MBPPL replied stating that the impugned challans, demands and notice are illegal, null and void and ultra vires; and likewise the act of issuing the letter dated 17.08.2021 is ultra vires and without the authority of law and called upon PMC to withdraw the impugned challans and letter forthwith. By the said letter MBPPL further stated that if the challans and letter is not withdrawn and any further action is initiated in that event the letter dated 11.10.2021 may be treated as a notice under section 487 of The Maharashtra Municipal Corporations Act, 1949 and under section 159 of The Maharashtra Regional and Town Planning Act, 1966. Further, without prejudice to the contentions raised in the reply and without admitting any liability to pay the amount as per the impugned challans, MBPPL has submitted that, in order to resolve the controversy, MBPPL is willing to offer to pay in full and final settlement on all accounts of all demands raised in the said challans, a lumpsum one-time amount of ₹ 26.64 million without any liability for interest thereon or for any other payments relating to the subject and to provide an opportunity of hearing and furnishing clarifications, if required by PMC. Subsequently, by letter dated March 10, 2022, PMC informed MBPPL that it has not accepted the cheque issued by MBPPL vide its letter dated January 25, 2022 and requested MBPPL to issue demand draft for the amount as per the Challans and make the payment to PMC at the earliest.

On April 7, 2022 MBPPL submitted a reply/ letter to PMC enclosing a demand draft as desired by the PMC, for an amount of ₹ 26.64 million towards the payment as set out in MBPPL's earlier communications. Vide letter dated July 11, 2022 PMC returned MBPPL's demand draft while demanding entire demanded payment. MBPPL vide its letter dated July 22, 2022 read with MBPPL letter dated July 21, 2022 remitted the entire demanded payment of Rs.10,13,57,239/- under protest. MBPPL on July 28, 2022 also paid an amount of Rs.60,93,225/- being Challan Late Fees and recorded this payment under MBPPL letter dated August 8, 2022.MBPPL ("Petitioner") has filed writ petition on November 14, 2022 in the Bombay High Court ("Court") against Pune Municipal Corporation and others ("Respondents") inter alia, seeking to impugn and set aside the Demand Notice dated January 5, 2022 enclosing challans for certain amounts allegedly due and payable by the Petitioner ("Impugned Demand Notice") and for refund of the amount of ₹ 107.45 million paid by the Petitioner under protest to the Respondents towards the Impugned Demand Notice. The matter is augustly and for admirision of \$107.45 million paid by the Petitioner under protest to the Respondents towards the Impugned Demand Notice.

Notice. The matter is currently pending for admission,

8 Intime, Sundew and KRIT

- a) In accordance with the Scheme of arrangement which was approved by Hon'ble Andhra Pradesh High Court on 23 March 2007, the Industrial Park II and III undertakings of K.Raheja IT Park (Hyderabad) Limited (formerly known as K.Raheja IT Park (Hyderabad) Private Limited) ("KRIT", "JV Company") have been demerged and vested in the Company with effect from the appointed date i.e. 01 September 2006.
 - Intime and Sundew had acquired the land at Madhapur, Hyderabad as part of the demerger scheme from KRIT. The said land is in lieu of the employment opportunities to be generated by KRIT and others.
 - The liability, if any, arising due to the obligation to create the job opportunities for the entire larger land of which the above property is a part, continues to be retained by KRIT as at 31 March 2024.
 - During the year ended 31 March 2016, Telangana State Industrial Infrastructure Corporation Limited ("TSIIC") has returned the original Bank Guarantees to KRIT and also confirmed to the bank that TSIIC will not claim any amount from the bank under the Bank Guarantees and the bank is relieved of its obligation. Hence, no liability is recognised towards the price of the plot of land.
- b) An unconditional obligation to pay amounts due to Andhra Pradesh Industrial Infrastructure Corporation Limited ("APIIC") in respect of APIIC's claims of losses due to any difference in values pertaining to sale transactions of the project undertaken by KRIT. Losses incurred by the Government/TSIIC in its JV Company, if any, will be paid in full by K Raheja Corp Pvt Ltd and it has furnished to the JV Company in writing agreeing and admitting liability to make such payment to Government/TSIIC. The shareholding pattern of the Government/TSIIC in the JV Company and the Company will not change as a result of conversion from Private to Public, the Government / TSIIC equity of 11% will remain the same in the Company and all the demerged companies and further in future, Government / TSIIC will not be asked to infuse further cash to maintain its 11% stake.

9 Gigaplex

- a) Regular Civil Suit had been filed before the Hon. Civil Judge (J.D) Vashi at Central Business District by an Education Society ("the Plaintiff") who is claiming rights in existing school structure, claiming its area as 500 square meters and its existence since more than 30 years, seeking an injunction not to dispossess him. Gigaplex has filed its reply opposing the Plaintiff's prayers. After hearing the parties, the Hon'ble Judge at the Vashi Court had rejected the Plaintiff's Injunction Application by Order dated 20.08.18 (Order). Thereafter the Plaintiff has filed an appeal in Thane District Court. The Plaintiff's Appeal filed in Thane District Court has been transferred to Belapur Court is still pending for Arguments in Appellant's Applications for injunction and status quo before relevant court in Belapur. Both Suit and Appeal are pending for hearing. In management view, the estimate of liability arising out of the same is remote, no provision has been taken.
- Gigaplex, one of the SPV's of Mindspace REIT, has received notice dated 11th December 2023 ("Demand Notice") issued by MIDC demanding differential premium of Rs. 528 million on account of change in shareholding pattern i.e. participation of the Gigaplex into the Mindspace REIT. In the meantime, in view of the permission for subleasing required by the Gigaplex from MIDC in respect of proposed transactions by the Gigaplex, and pending the determination as to whether the said demand is payable at all to MIDC and whether payable by the Gigaplex, the Gigaplex has obtained a bank guarantee in favour of MIDC for the said demand in order that the said permission for subleasing is obtained by the Gigaplex from MIDC. Group is of the view that the said demand is not payable by the Gigaplex. The Gigaplex had sent intimation to MIDC of the participation by the Gigaplex into Mindspace REIT ("Transaction") on 15th July 2020 (i.e. pre-Transaction) and also on 5th October 2020 (i.e. post-Transaction) and also explained in detail the rationale why the Transaction ought to be treated as a 'Formal Transfer' under the circulars issued by MIDC and only a standard transfer fee is payable which will be a nominal amount only and not such a large amount as per the Demand Notice. The Gigaplex has sent its response to the Demand Notice on 2nd January 2024 and once again reiterated its aforesaid position and thus the demand for differential premium is erroneous and unwarranted and has requested MIDC, inter alia, to withdraw/revoke the Demand Notice. In this regard, the Gigaplex has been legally advised that under the MIDC Circulars issued with respect to the change in shareholding of any lessee company of MIDC, which Circulars are also referred to in the REIT Circular issued by MIDC, as long as the natural persons belonging to the same family holding directly or indirectly in the lessee company by reckoning the shareholding within the shareholding entity does not fall below 51% post transfer of shares of the lessee company as compared to the position prior to the transfer of shares, the transfer premium payable will be a nominal sum being treated as a Formal Transfer under the MIDC Circulars. In pursuance of REIT acquiring entire shareholding of a Gigaplex, the position with respect to satisfying the said 51% holding is fully satisfied and the Gigaplex has furnished substantial evidence and documents in support of the same to MIDC. Therefore, in Group's view there is no such premium payable as demanded by MIDC except a nominal transfer premium as a Formal Transfer for which the Gigaplex has made provision of Rs. 6 million in the books of account. Considering pendency in the disposal of this matter, in management's view, no further provision is presently required to be made. The said Transaction is in pursuance of swap of shares of the Gigaplex by inter alias by the Sponsor Group i.e. K. Raheja Corp Pvt. Ltd. and Ivory Property Trust (Erstwhile Shareholders) in exchange for the units of the Mindspace Business Park REIT. The Erstwhile shareholders have agreed to provide an indemnity and also make good the differential premium or any other amount which is finally decided by MIDC in this respect and in the process of execution of a counter guarantee in favour of the Gigaplex for such demand liability, if any, and any expenditure as may be incurred by the Gigaplex for obtaining the bank guarantee or any security in respect of the bank guarantee and any other cost, whether direct or indirect, as may be incurred by the Gigaplex in relation thereto

10 KRIT

A Writ petition has been filed against the Company in the High Court of Judicature of Andhra Pradesh at Hyderabad with respect to specific use of the land admeasuring 4,500 square yards, earmarked as plot 18. Pursuant to it, the Court has passed an Order for no construction activity on the said plot of land until further orders of the Court. KRIT has filed its reply and also sought expeditious hearing. After hearing, the matter was listed on 18.12.23 for pronouncement of judgement. The Court interalia held that Petitioners in the writ petition are not entitled to any reliefs and the writ petition is dismissed. Stay got vacated. Subsequently, KRIT filed a caveat in writ appeal vide Caveat no. 8135 of 2023 on the file of the Hon'ble High Court for the State of Telangana. Based on the facts of the case, the management does not expect any liability and is of the opinion that no provision needs to be made

11 Horizonview

RPIL has executed a Deed of Conveyance dated 19th August, 2023, in favour of Horizonview for transfer of 78% undivided interest in the Land, which has been submitted for registration with the concerned SRO, Kundrathur, Chennai. Further, RPIL has also executed a Deed of Conveyance dated 2nd September, 2023 in favour of Horizonview for transfer of its units in the building along with the corresponding 22% UDI in the Land. Both documents have been submitted for registration with the Sub-Registrar of Assurances Kundrathur ("Registrar"). The Registrar has issued demand notices for deficit of stamp duty and registration fees aggregating to ₹ 221.28 million in respect of the conveyance deeds and most of the demand is with respect to the Registrar's view that there is transfer of the building besides transfer of Land under the first Conveyance. Horizonview has responded to the demand notices, objecting to the same as Horizonview has constructed the building together with plant and machinery in the building for itself, on its own account and therefore there is no transfer from RPIL. As the transaction, which is subject matter of deed of conveyance, is only for transfer of the 78% undivided right, title and interest in the land and not the building/ machinery, in view of Management the demand has been made for stamp duty and registration fees on the TDS amount deducted the demand has been made for stamp duty and registration fees on the TDS amount under the conveyance deed. The Company has the right to appeal to a higher authority.

12 Sundew

The Office of the Land Reforms Tribunal Cum Deputy Collector & Special Grade Revenue Divisional Officer, Attapur ("Tribunal") had, by letter dated 27 August 2009, sought information from Sundew under Section 8(2) of the Andhra Pradesh Land Reforms (Ceiling on Agriculture Holdings) Act, 1973 ("APLRAC") in respect of the entire land parcel at Mindspace Madhapur. The Revenue Department of the Government of Andhra Pradesh forwarded a Memo dated 5 September 2009 for furnishing of certain information to the Government of Andhra Pradesh, including information requested by the letter dated 27 August 2009. Sundew had filed a detailed response on 30 September 2009 stating that (a) the land was originally granted by the Government of Andhra Pradesh to K Raheja IT Park Hyderabad Limited (KRIT) which was a joint venture company with Andhra Pradesh Industrial Infrastructure Corporation Limited, (b) the land was vested in Sundew by way of demerger order of the Andhra Pradesh High Court, (c) the land has been declared as an SEZ and is therefore exempt from the local laws; (d) the land was shown as a non-agricultural land in the master plan of Hyderabad and is therefore not "land" covered under the APLRAC. The Tribunal issued a final notice to Sundew in January 2012 requesting to submit a declaration for full and correct particulars of the lands held. In September 2009, Sundew also submitted a copy of the order dated August 9, 2012, which was passed by the Hon'ble High Court of Andhra Pradesh ("High Court") in a similar matter (being Writ Petition No. 19300/2012 filed by Neogen Properties Pvt. Ltd.) wherein a stay was granted by the High Court until further orders. The matter is currently pending before the Tribunal. Future cash flows in respect of above matters are determinable only on receipt of judgements/decisions pending at various forums/authorities.

41 Management and Support fees

A Management Fees*

Property Management Fee

Pursuant to the Investment Management Agreement dated 29 June 2020 as amended, the Manager is entitled to fees @ 3% of the total rent (lease and fitout, car park charges or any other compensation on account of letting out) per annum of the relevant property in respect to operations, maintenance and management of the SPVs, as applicable to be reduced to the extent of employee cost directly incurred by the SPVs. The fees is charged based on the billing done to the tenants. The fees has been determined to meet the ongoing costs of the Investment Manager to undertake the services provided to the SPVs.

Property Management fees for the quarter and year ended 31 March 2024 amounts to Rs. 120 million and Rs. 439 million and for the quarter and year ended 31 March 2023 amounts to Rs 107 million and Rs 418 million respectively. There are no changes during the period in the methodology for computation of fees paid to the Manager.

Support Services Fee

Pursuant to the Investment Management Agreement dated 29 June 2020 as amended, the Manager is entitled to fees @ 0.5% of the total rent (lease and fitout, car park charges or any other compensation on account of letting out) per annum of the relevant property in respect to general administration and other support service of the SPVs, as applicable. The fees has been determined to meet the ongoing costs of the Investment Manager to undertake the services provided to the SPVs. The fees is charged based on the billing done to the tenants.

Support Management fees for the quarter and year ended 31 March 2024 amounts to Rs. 25 million and Rs. 91 million and for the quarter and year ended 31 March 2023 amounts to Rs 21 million and Rs 80 million respectively. There are no changes during the period in the methodology for computation of fees paid to the Manager.

REIT Management Fees

Pursuant to the Investment Management Agreement dated 21 November 2019, Investment Manager is entitled to fees @ 0.5% of REIT Net Distributable Cash Flows which shall be payable either in cash or in Units or a combination of both, at the discretion of the Investment Manager. The fees has been determined for undertaking management of the REIT and its investments. The REIT Management fees (including GST) accrued for the quarter and year ended 31 March 2024 amounts to Rs. 17 million and Rs. 68 million and for the quarter and year ended 31 March 2023 amounts to Rs 17 million and Rs 67 million respectively. There are no changes during the period in the methodology for computation of fees paid to the Investment Manager.

*Refer Note-46 for related party disclosure

B Business Support Services:

REIT SPVs have entered into support services agreements with K. Raheja Corporate Services Private Limited (KRCSPL) (Now K Raheja Corp Real Estate Private Limited ("KRCREPL") pursuant to the demerger of the services business from KRCSPL into KRCREPL effective September 1, 2023) under which KRCSPL had agreed to provide project related support activities to the REIT SPVs. The agreement was further amended during the previous year for reduction in the quarterly fees payable with effect from 1 April, 2022.





(All amounts in Rs. million unless otherwise stated) Condensed Consolidated Financial Statements MINDSPACE BUSINESS PARKS REIT RN:IN/REIT/19-20/003 Notes to Accounts

42 Earnings Per Unit (EPU)

Basic EPU amounts are calculated by dividing the profit/(loss) for the period attributable to Mindspace REIT by the weighted average number of units outstanding during the period. Diluted EPU amounts are calculated by dividing the profit attributable to Mindspace REIT by the weighted average number of units outstanding during the period.

	For the quarter ended 31 March 2024 31 December 2023 (Unaudited)*	For the quarter ended 31 December 2023 (Unaudited)*	For the quarter ended 31 March 2023 (Unaudited)*	For the half year ended For the half year ended 31 March 2024 30 September 2023 (Unaudited)*	For the half year ended 30 September 2023 (Unaudited)	For the half year ended 31 March 2023 (Unaudited)*	For the year ended 31 March 2024 (Audited)	For the year ended 31 March 2023 (Audited)
Profit after tax before net movement in Regulatory Deferral Balances for calculating basic and diluted EPU attributable to Mindspace REIT	1,207	1,417	(264)	2,622	2,753	852	5,375	2,695
Profit after tax after net movement in Regulatory Deferral Balances for calculating basic and diluted EPU attributable to Mindspace REIT	1,186	1,379	(292)	2,563	2,687	698	5,250	2,836
Weighted average number of units	593,018,182	593,018,182	593,018,182	593,018,182	593,018,182	593,018,182	593,018,182	593,018,182
Earnings Per Unit Before net movement in Regulatory Deferral Balances								
- Basic (Rupees/unit)	2.04	2.39	(0.45)	4.42	4.64	1,44	90.6	4.54
- Diluted (Rupees/unit) *	2.04	2.39	(0.45)	4.42	4.64	1.44	90.6	4.54
After net movement in Regulatory Deferral Balances			0 7			9		
- Basic (Rupees/unit)	2.00	2.33	(0.49)	4.32	4.53	1.47	8.85	4.78
- Diluted (Rupees/unit) *	2.00	2.33	(0.49)	4.32	4.53	1.47	8.85	4.78





MINDSPACE BUSINESS PARKS REIT RN: IN/REIT/19-20/003 **Condensed Consolidated Financial Statements**

(All amounts in Rs. million unless otherwise stated)

43 Financial instruments

Notes to Accounts

A The carrying value of financial instruments by categories are as below:

Financial assets	As at 31 March 2024	As at 31 March 2023
Fair value through Other Comprehensive Income ('FVTOCI')		
Investments in equity instruments	0	0
Amortised cost		
Investments - non-current	33	29
Trade receivables	1,092	572
Cash and cash equivalents	3,250	4,062
Other bank balances	2,850	206
Other financial assets	6,907	5,061
Total assets	14,132	9,930
Financial liabilities		
Borrowings	69,728	54,535
Lease Liabilities	128	127
Security deposits	9,126	8,607
Trade payables	1,088	709
Other financial liabilities (other than Security deposits)	3,640	3,242
Total liabilities	83,710	67,220

The Management considers that the carrying amount of the above financial assets and liabilities approximates to their fair value.

B. Measurement of fair values

The section explains the judgement and estimates made in determining the fair values of the financial instruments that are:

- a) recognised and measured at fair value
- b) measured at amortised cost and for which fair values are disclosed in the financial statements,

To provide an indication about the reliability of the inputs used in determining fair value, the Group has classified its financial instruments into the three levels prescribed under the accounting standard. An explanation of each level is mentioned below:

Fair value hierarchy

- Level 1 inputs are quoted prices (unadjusted) in active markets for identical assets or liabilities that the entity can access at the measurement date;
- Level 2 inputs are inputs, other than quoted prices included within Level 1, that are observable for the asset or liability, either directly or indirectly; and
- Level 3 inputs are unobservable inputs for the asset or liability,

The following table presents the fair value measurement hierarchy of assets and liabilities measured at fair value on recurring basis as at 31 March 2024.

Financial instruments

Quantitative disclosures fair value measurement hierarchy for assets as at 31 March 2024:

Particulars	Date of valuation	Total	Level 1	Level 2	Level 3
Financial assets measured at fair value:					
FVTOCI financial investments:	3/31/2024	0	3.0	-	0
FVTOCI financial investments:	3/31/2023	0	243		0

Transfers between Level 1, Level 2 and Level 3

There were no transfers between Level 1, Level 2 or Level 3 during the period ended 31 March 2024 and year ended 31 March 2023.

Fair values of financial assets and liabilities have been determined for measurement and/or disclosure purposes based on the following methods. When applicable, further information about the assumptions made in determining fair values is disclosed in the notes specific to that asset or liability.

- i) The fair value of mutual funds are based on price quotations at reporting date.
- ii) The fair values of other current financial assets and financial liabilities are considered to be equivalent to their carrying values.
- iii) The fair values of borrowings at fixed rates are considered to be equivalent to present value of the future contracted cashflows discounted at the current market
- iv) Security deposits accepted are measured at fair value based on the discounted cash flow method considering the discount rate determined as the average borrowing rate. kins

MINDSPACE BUSINESS PARKS REIT

RN:IN/REIT/19-20/003

Condensed Consolidated Financial Statements

Notes to Accounts

(All amounts in Rs. million unless otherwise stated)

44 Segment information

Primary segment information

The primary reportable segment is business segment.

Business Segment

The Mindspace Group is organised into the two operating divisions - 'real estate' and 'power distribution', which are determined based on the internal organisation and management structure of the Mindspace Group and its system of internal financial reporting and the nature of its risks and its returns. The Board of Directors of the manager has been identified as the chief operating decision maker (CODM). CODM evaluates the Mindspace Group's performance, allocates resources based on analysis of various performance indicators of the Group as disclosed below.

Real estate

Real estate comprises development and management of projects under Special Economic Zone (SEZ), Information Technology Parks and other commercial assets .The Group has its project/properties in Mumbai Region, Hyderabad, Pune and Chennai for development and management of commercial SEZ, IT parks and commercial assets including incidental activities.

Power distribution

The state power regulator has taken on record the SEZ developer MBPPL, Gigaplex, Sundew and KRC Infra as Deemed Distribution Licensee for Power. The approved SPVs being Deemed Distributor, supplies power to customers within the notified SEZ.

For the quarter ended 31 March 2024

Particulars	Real estate	Power distribution	Unallocable	Inter segment elimination	Total
Segment revenue	5,911	271		(82)	6,100
Segment result	3,586	(2)	(209)	*	3,376
Less: Finance cost	97	4	1,090	*	1,191
Add: Interest income / other income	32	0	109	e	141
Profit / (Loss) before exceptional items and tax	3,521	(5)	(1,191)	:=	2,325
Less: Exceptional Items (refer note 51)	(364)	*	8.5		(364)
Profit / (loss) before tax	3,157	(5)	(1,191)	=	1,962
Less: Tax	S# 5	F.,	69.1	9-	691
Profit / (Loss) after tax	3,157	(5)	(1,882)	3	1,271

For the quarter ended 31 December 2023

Particulars	Real estate	Power distribution	Unallocable	Inter segment elimination	Total
Segment revenue	5,806	297	*	(102)	6,001
Segment result	3,550	6	(152)	3	3,404
Less: Finance cost	114	0	1,047	3	1,161
Add: Interest income / other income	11	0	96	37	107.
Profit / (loss) before tax	3,447	6	(1,103)	=	2,350
Less: Tax	36.5		883	9	883
Profit / (Loss) after tax	3,447	6	(1,986)	Ē	1,467

For the quarter ended 31 March 2023

Particulars	Real estate	Power distribution	Unallocable	Inter segment elimination	Total
Segment revenue	5,533	190	~	(56)	5,667
Segment result	3,235	(26)	(108)		3,101
Finance cost	95	(4)	886	-	977
Interest income / other income	19	4	33	32	56
Profit / (Loss) before exceptional items and tax	3,159	(18)	(961)	-	2,180
Less: Exceptional Items (refer note 49A & 49B)	(1,368)	2:			(1,368)
Profit / (loss) before tax	1,791	(18)	(961)	8	812
Tax	(9)		1,149		1,149
Profit / (Loss) after tax	1,791	(18)	(2,110)		(337)





For the half year ended 31 March 2024

	Real estate	Power	Unallocable	Inter segment	Total
Particulars		distribution		elimination	
Segment revenue	11,717	568		(184)	12,101
Segment result	7,136	4	(361)	#1	6,780
Less: Finance cost	211	4	2,137		2,352
Add: Interest income / other income	43	0	205	8	248
Profit / (Loss) before exceptional items and tax	6,968	1	(2,294)		4,675
Less: Exceptional Items (refer note 51)	(364)	(**)			(364)
Profit / (loss) before tax	6,604	1	(2,294)		4,312
Less: Tax		794	1,574	+	1,574
Profit / (Loss) after tax	6,604	1	(3,868)	€	2,738

For the half year ended 30 September 2023

the half year ended 30 September 2023					
Particulars	Real estate	Power distribution	Unallocable	Inter segment elimination	Total
Segment revenue	11,811	589		(209)	12,191
Segment result	7,044	14	(278)		6,780
Finance cost	192	0	2,022	8	2,214
Interest income / other income	89	1	139	¥	229
Profit / (loss) before tax	6,941	15	(2,161)		4,795
Tax	-	- i	1,920	-	1,920
Profit / (Loss) after tax	6,941	15	(4,081)	-	2,875

For the half year ended 31 March 2023

Particulars	Real estate	Power distribution	Unallocable	Inter segment elimination	Total
Segment revenue	10,948	397	04	(120)	11,225
Segment result	6,584	(54)	(278)	= 1	6,252
Less: Finance cost	190	(4)	1,696	2	1,882
Add: Interest income / other income	27	4	71	*	102
Profit / (Loss) before exceptional items and tax	6,421	(46)	(1,903)	*	4,472
Less: Exceptional Items (refer note 49A and 49B)	(1,368)	· ·	*	*	(1,368)
Profit / (loss) before tax	5,053	(46)	(1,903)		3,104
Less: Tax	-	- 1	2,176	2	2,176
Profit / (Loss) after tax	5,053	(46)	(4,079)	-	928

For the year ended 31 March 2024

Particulars	Real estate	Power distribution	Unallocable	Inter segment elimination	Total
Segment revenue	23,528	1,157		(393)	24,292
Segment result	14,180	18	(639)		13,559
Less: Finance cost	403	4	4,159	2	4,566
Add: Interest income / other income	132	2	343		477
Profit / (Loss) before exceptional items and tax	13,909	16	(4,455)	2	9,470
Less: Exceptional Items (refer note 51)	(364)	40			(364)
Profit / (loss) before tax	13,545	16	(4,455)	8	9,106
fax	2 0	0427	3,494	9	3,494
Profit / (Loss) aïter tax	13,545	16	(7,949)		5,612

For the year ended 31 March 2023

Particulars	Real estate	Power distribution	Unallocable	Inter segment elimination	Total
Segment revenue	22,231	841	*	(251)	22,821
Segment result	12.586	(53)	(570)	8	11,963
Less: Finance cost	380	(4)	3,055	8	3,431
Add: Interest income / other income	31	5	184		220
Profit / (Loss) before exceptional items and tax	12,237	(44)	(3,441)		8,752
Less: Exceptional Items (refer note 49A and 49B)	(1,368)	DE:		* 3	(1,368
Profit / (loss) before tax	10,869	(44)	(3,441)	8 1	7.384
Тах	2	nži l	4,299		4,299
Profit / (Loss) after tax	16,869	(44)	(7,740)	= 1	3,085





For the year ended 31 March 2024

Other Information

	Real estate	Power	Unallocable	Inter segment	522	Total
Particulars		distribution		elimination		
Segment assets	227,344	1,853	9,249	-		238,446
Segment liabilities	12,530	1,491	75,140	E -		89,161
Capital expenditure	10,661	10				10,671
Depreciation & amortisation	3,736	91				3,827

For the year ended 31 March 2023

Other Information

Particulars	Real estate	Power distribution	Unallocable	Inter segment elimination	Total
Segment assets	219,012	1.795	6,424	5 W 3 N E	227,231
Segment liabilities	11,526	1,685	58,238	-	71,449
Capital expenditure	7,263	3		-	7,266
Depreciation & amortisation	3,460	94	a		3,554

Secondary segment information

Mindspace Group's operations are based in India and therefore the Group has only one geographical segment - India.

Segment accounting policies are in line with accounting policies of the Mindspace Group. In addition, the following specific accounting policies have been followed for segment reporting:

Segment revenue includes income directly attributable to the segment.

Revenue and expenses directly attributable to segments are reported under respective reportable segment.

Revenue and expenses which are not attributable or allocable to segments have been disclosed under 'Unallocable'.

Borrowings and finance cost of the Group which are not attributable or allocable to segments have been disclosed under 'Unallocable'.





45 Non-controlling interest

	As at 31 March	2024	For the Quarter en 31 March 2024	ded
	Net assets		Share in total comprehens	ive income
Name of the entity	As a % of consolidated net assets	Amount	As a % of consolidated total comprebensive income	Amount
Parent	94.9%	141,689	93.3%	1,186
Mindspace Business Parks REIT	94,970	141,009	75.570	1,100
SPVs				
Intime Properties Limited	1.1%	1,654	1.7%	22
K. Raheja IT Park (Hyderabad) Limited	1.4%	2,048	1.0%	13
Sundew Properties Limited	2.6%	3,894	4.0%	1,271
Consolidated net assets/ Total comprehensive in	100%	149,285	100%	1,2/1
	Name and Assessment of the Control o		For the quarter en-	ded
	As at 31 Decemb	er 2023	31 December 202	
Name of the entity	Net assets		Share in total comprehens	ive income
	As a % of consolidated net	Amount	As a % of consolidated	
	assets		total comprehensive income	Amount
Parent				
Mindspace Business Parks REIT	94.9%	143,353	93.9%	1,378
SPVs	*			
Intime Proper as Limited	1.1%	1,665	1.4%	2
K. Raheja IT Pack (Hyderabad) Limited	1.4%	2,062	1.1%	16
Sundew Properties Limited	2.6%	3,937	3.6%	52
Consolidated net assets/ Total comprehensive in	100%	151,017	100%	1,467
			For the Quarter en	dad
	As at 31 March	2023	31 March 2023	
Name of the entity	Net assets		Share in total comprehens	ive income
	As a % of consolidated net assets	Amount	As a % of consolidated total comprehensive income	Amount
Parent Mindspace Business Parks REIT	94.9%	147,827	86.4%	(298)
SPVs	1 10/	1,688	(7.8%)	22
Intime Properties Limited K. Raheja IT Park (Hyderabad) Limited	1.1% 1.5%	2,271	33,6%	(116
Sundew Properties Limited	2.6%	3,996	(12.2%)	42
Consolidated net assets/ Total comprehensive in		155,782	100%	(345
	As at 31 March	2024	For the half year er	
	Net assets		31 March 2024 Share in total comprehens	
Name of the eutity	As a % of consolidated net	Amount	As a % of consolidated total comprehensive	
			income	Amount
Parent				
Mindspace Business Parks REIT	94,9%	141,689	93.6%	2,56
SPVs	107	1,654	1.6%	4
Intime Properties Limited	1.1%			2
	1 /10/.	7 049	1.1%	
K. Raheja IT Park (Hyderabad) Limited Sundew Properties Limited	1.4% 2.6%	2,048 3,894	1.1% 3.8%	10:





	As at 30 Septeml	per 2023	For the half year et	
NT	Net asset		30 September 20: Share in total comprehens	
Name of the entity	As a % of consolidated net	Amount	As a % of consolidated	Amount
X.	assets	Amount	total comprehensive	
	433013		income	
Parent				
Mindspace Business Parks REIT	94.9%	144,816	91.2%	2,687
SPVs				
Intime Properties Limited	1.1%	1,677	2.3%	44
K., Raheja IT Park (Hyderabad) Limited	1.4%	2,086	1.8%	35
Sundew Properties Limited	2.6%	3,983	4.7%	108 2,875
Consolidated net assets/ Total comprehensive in	100%	152,562	100%	2,073
9	As at 31 March	h 2023	For the half year et 31 March 2023	
	Net asset	s	Share in total comprehens	
Name of the entity			As a % of consolidated	
	As a % of consolidated net assets	Amount	total comprehensive	
	assets		income	Amount
Parent			26	
Mindspace Business Parks REIT	94.9%	147,827	93.6%	863
CONT				
SPVs	1.1%	1,688	5.7%	53
Intime Properties Limited K. Raheja IT Park (Hyderabad) Limited	1.5%	2,271	(9.7%)	(89)
Sundew Properties Limited	2.6%	3,996	10.3%	95
Consolidated net assets/ Total comprehensive in	100%	155,782	100%	922

	As at 31 Marc	h 2024	For the year end 31 March 2024	
Name of the entity			Share in total comprehens	sive income
traine of the chitty	As a % of consolidated net	Amount	As a % of consolidated	
	assets		total comprehensive	
	\$1 <u>\$</u> 0		income	Amount
Parent	- ~			
Mindspace Business Parks REIT	94.9%	141,689	93.5%	5,250
SPVs		1.654	1.60/	87
Intime Properties Limited	1.1%	1,654	1.6% 1.1%	64
K. Raheja IT Park (Hyderabad) Limited	1.4%	2,048 3,894	3.8%	211
Sundew Properties Limited Consolidated net assets/ Total comprehensive in		149,285	100%	5,612
Consolidated net assets/ Total comprehensive in	10076	145,205	10070	
TOTAL CONTRACTOR OF THE PARTY O	As at 31 Marc	h 2023	For the year end 31 March 2023	
			Share in total comprehen	
Name of the entity	As a % of consolidated net	Amount	As a % of consolidated	
	assets		total comprehensive	
			income	Amount
Parent Mindenace Buciness Parks REIT	94.9%	147,827	91.9%	2,830
Mindspace Business Parks REIT	77.770	117,027		,
SPVs		1.000	1.10/	103
Intime Properties Limited	1.1%	1,688	3.3%	
	1 = 0/	2 221	(1.60/.)	rau ·
K. Raheja IT Park (Hyderabad) Limited Sundew Properties Limited	1.5% 2.5%	2,271 3,996	(1.6%) 6.4%	(49) 196





The following table summarises the financial information relating to subsidiaries which have material Non-controlling interest.

i) Intime Properties Limited	nmarised balance sheet

Participate	Omminative united								
1,477 14,522 1,528 1,5	Particulars	As at 31 March 2024	As at 31 March 2023			ē			
14.47		THE PARTY OF THE P	OT TARROTT						
1,512 1,553	Non-current assets	14,477					-		
Comparison Com	Current assets	1.512							
Comparison Com	Cultural assets	Tracks .							
For the quarter ended For the quarter ended For the half year ended For the quarter ended For the quar	Non-current liabilities	(146)	(155)						
1,000 1,500 1,510 1,100 1,510 1,100 1,510 1,100 1,510 1,100 1,510 1,10	Organization Control of the Control	(208)	(107)						
1,1054 1,654 1,688	Current naturales	(100)	(+0/)						
1,054 1,054 1,058 1,05	Net assets	15,036	15,341						
Cash Row Light L	NCI holdings	11.0%	11.0%						
Cash flow For the quarter ended For the quarter	Carrying amount of Non-controlling interests	1,654	1,688						
For the quarter ended For the quarter ended For the quarter ended For the pull year ended For the pull year ended For the quarter ended For the pull year ended For the quarter ende	Summarised etatoment of warfit & Jace and Cash flow								
For the parameter ended For the quarter ended Fo	Destination								
11 More 3024 12 Docomber 7223 13 March 2024 13 Docomber 7223 13 March 2024 13 March 2024 14 March 2023 14 March 2024 14 Marc	rarnculars	Kor the augreer anded	For the quarter ended	For the quarter ended	For the helf year ended	For the half year ended		For the year ended	For the year ended
equivalents	10	31 March 2024 (Unaudited)	31 December 2023 (Unaudited)	31 March 2023 (Unaudited)	31 March 2024 (Unaudited)	30 September 2023 (Unaudited)		31 March 2024 (Audited)	31 March 2023 (Audited)
Controlled to Controlled t	2	961	191	241	387	402	479	789	932
11 12 13 14 15 15 16 17 11 11 11 11 11 11	Attributable to Non-controlling interest								
equivalents (16) (17) (13) (13) (13) (13) (13) (13) (13) (13	Total comprehensive income for the period	22	21	27	43	44	53	87	103
10	Cash flows from/ (used in):								
Cash flow Cash	Operating activities	35	30	30	99	41	19	107	112
131 March 2024 143	Investing activities	(16)	€	e :		17	11	9	45
11 March 2024 31 March 2023 38	rinancing activities Net increase/ (decrease) in cash and cash equivalents	(14)	(4)	(66)		2	4	(15)	5
State 22,001 2,0064 2,) K. Rabeja IT Park (Hyderabad) Limited Summarised balance sheet								
11,0% 11,0	Particulars	As at 31 March 2024	As at 31 March 2023		\e				
1,000 1,00	Non-current assets	24,174							
1,005 1,00	Current assets	555							
18.617 20.647 2.048 11.0% 11	Non-current habitities Current habilities	(4,302)							
11.0% 11.0% 2.271 2.048 2.271 2.048 2.271 2.048 2.271 2.048 2.271 2.048 2.271 2.048 2.271 2.048 2.271 2.049 2.041 2.04	Net assets	18,617							
For the quarter ended For the quarter ended For the half year ended For the year ended For	NCI holdings	11.0%							
For the quarter ended For the quarter ended For the palf year ended For the half year ended For the	Carrying amount of Non-controlling interests	2,048							
For the quarter ended 31 March 2023 For the pare ended 31 March 2023	Summarised statement of profit & loss and Cash flow								
119	Particulars	For the quarter ended 31 March 2024 (Unaudited)	For the quarter ended 31 December 2023 (Unaudited)	For the quarter ended 31 March 2023 (Unaudited)	For the half year ended 31 March 2024 (Unaudited)	For the half year ended 30 September 2023 (Unaudited)		For the year ended 31 March 2024 (Audited)	For the year ended 31 March 2023 (Audited)
-controlling interest 13 16 (116) 29 35 -89 64 (45) (45) (45) (116) 25 25 49 44 54 54 94 10) (116) 25 223 (168) (55) 290 (224) 300 (234)	Total comprehensive income for the period	119	141	(1,053)	-	320	908-	580	(449)
e income for the period 13 16 (116) 29 35 -89 64 (45) (45) (45) 25 25 25 49 44 54 54 94 10) (73) (95) 223 (168) (55) 290 (224) 300 (234)	Attributable to Non-controlling interest	70							
25 25 49 44 54 94 101 (73) (95) 223 (168) (55) 290 (224) 302 h and cash equivalents 25 25 25 49 44 54 54 101 (234) (254) (254) (35) (34) 143 (42) (24) (35) (347) 143 (42) (35) (36) 26 (15) (4) 13 (21)	Total comprehensive income for the period	13	16	(116)		35	68-	64	(49)
25 25 25 44 54 101 (73) (95) 223 (168) (55) 290 (224) 300 (88) (254) 145 (2) (37) 143 (425) h and cash equivalents (6) 26 (15) (4) 13 (2)	Cash flows from:							S.	;
(73) (95) 223 (168) (55) 290 (224) 302 57 88 (254) 145 (2) (347) 143 (425 9 (15) (4) 13 (2)	Operating activities	25		25				94	101
9/ (5) (5) (15) (4) 13 (2)	Investing activities	(73)		223				(224)	302
SKIIS III	Financing activities	/5		(467)			(4)	13	(ACC)
	Net increase in cash and cash equivalents		1	(1)		(61)	(A)		00

(iii, Sundew Properties Limited Summarised balance sheet Particulars

articulars	As at	As at
	31 March 2024	31 March 2023
Non-current assets	46,005	46,435
Surrent assets	716	405
Non-current liabilities	(5,075)	(8,555)
Current liabilities	(6,244)	(655'1)
Net assets	35,402	36,326
NCI holdings	11.0%	11:0%
Parrying amount of Non-controlling interests	3.894	3,996

Particulars	For the quarter ended 31 March 2024	For the quarter ended 31 December 2023	For the quarter ended 31 March 2023	For the half year ended 31 March 2024	For the half year ended 30 September 2023	F	For the year ended 31 March 2024	For the year ended 31 March 2023
	(Unaudited)	(Unaudited)	(Unaudited)	(Unaudited)	(Unaudited)	(Unaudited)	(Audited)	(Audited)
Total comprehensive income for the period	461	477	380	938	583	863	1,921	871,1
Attributable to Non-controlling interest Total comprehensive income for the period	15	75	42	2 103	108	95	211	961
Cash flows from/ (used in): Onersting activities	105	112	114	13 P	212	225	429	41
Investing activities	(15)	(17)	54	(32)		1 64	(65)	8
Financing activities	(72)	(9/2)	(136)	(148)		(240)		(443)
Net increase in cash and cash equivalents	18		3,	36	(35)	1 49		
Total carrying amount of NCT	7,596	7,664	7,955	5 7,596	7,746	5 7.955	7.596	7.9





MINDSPACE BUSINESS PARKS REIT RN:IN/REIT/19-20/003 Condensed Consolidated Financial Statements Notes to Accounts (All amounts in Rs. million unless otherwise stated)

- 46 Related party disclosures
- A Parties to Mindspace REIT as at 31 March 2024 (Refer Note 1)

I. No.	Particulars	Name of Entities	Promoters/Partners*	Directors
1	Trustee	Axis Trustee Services Limited	Axis Bank Limited**	Ms. Deepa Rath Mr. Rajesh Kumar Dahiya til January 15, 2024 Mr. Ganesh Sankaran till January 15, 2024 Mr. Sumit Bali w.e.f. January 16, 2024 Mr. Prashant Joshi w.e.f. January 16, 2024
2	Manager	K Raheja Corp Investment Managers Private Limited (formerly known as K Raheja Corp Investment Managers LLP)***	Mr. Ravi C. Raheja Mr. Neel C. Raheja	Mr. Ravi C. Raheja w.e.f. July 7, 2023 Mr. Neel C. Raheja w.e.f. July 7, 2023 Mr. Deepak Ghaisas w.e.f. July 11, 2023 Mr. Bobby Parikh w.e.f. July 11, 2023 Ms. Manisha Girotra w.e.f. July 11, 2023 Mr. Manish Kejriwal w.e.f. July 11, 2023 Mr. Vinod Rohira w.e.f. September 1, 2023
3	Sponsors	Anbee Constructions LLP	Mr. Ravi C. Raheja Mr. Neel C. Raheja Mr. Chandru L. Raheja Mrs. Jyoti C. Raheja Ms. Sumati Raheja	_
4	5	Cape Trading LLP	Mr. Ravi C. Raheja Mr. Neel C. Raheja Mr. Chandru L. Raheja Mrs. Jyoti C. Raheja	-
5		Mr. Chandru L. Raheja		
6	î	Mr. Ravi C. Raheja	ž.	
7		Mr. Neel C. Raheja	·	
8		Mrs. Jyoti C. Raheja		
		Ms. Sumati Raheja	:	
10	a la	Capstan Trading LLP	Mr. Ravi C. Raheja Mr. Neet C. Raheja Mr. Chandru L. Raheja Mrs. Jyoti C. Raheja	
11	Sponsors Group	Casa Maria Properties LLP	Mr. Ravi C. Raheja Mr. Neel C. Raheja Mr. Chandru L. Raheja Mrs. Jyoti C. Raheja	-
12		Raghukool Estate Developement LLP	Mr. Ravi C. Raheja Mr. Neel C. Raheja Mr. Chandru L. Raheja Mrs. Jyoti C. Raheja	
13		Palm Shelter Estate Development LLP	Mr. Ravi C. Raheja Mr. Neel C. Raheja Mr. Chandru L. Raheja Mrs. Jyoti C. Raheja	•





Mr. Chandru L. Raheja Jointly with Mrs. Jyoti C. Raheja Jointly with Mrs. Jyoti C. Raheja Jointly with Mr, Chandru L. Raheja Mr, Ravi C. Raheja Jointly with Mr, Chandru L. Raheja Jointly with Mrs. Jyoti C. Raheja Jointly with Mrs. Jyoti C. Raheja Jointly with Mrs. Jyoti C. Raheja Mr. Neel C. Raheja Jointly with Mr. Chandru L. Raheja Jointly with Mrs. Jyoti C. Raheja Anbee Constructions LLP Cape Trading LLP	Ravi C. Raheja Neel C. Raheja Ramesh Valecha
Mr. Chandru L. Raheja Mr. Ravi C. Raheja Jointly with Mr. Chandru L. Raheja Jointly with Mrs. Jyoti C. Raheja Jointly with Mr. Neel C. Raheja Jointly with Mr. Neel C. Raheja Jointly with Mr. Chandru L. Raheja Jointly with Mrs. Jyoti C. Raheja Jointly with Mrs. Jyoti C. Raheja Jointly with Mrs. Jyoti C. Raheja Anbee Constructions LLP	Neel C. Raheja
Mr. Chandru L. Raheja Jointly with Mrs. Jyoti C. Raheja Mr. Neel C. Raheja Jointly with Mr. Chandru L. Raheja Jointly with Mr. Chandru L. Raheja Jointly with Mr. Chandru L. Raheja Jointly with Mrs. Jyoti C. Raheja Anbee Constructions LLP	Neel C. Raheja
14 Sponsors Group K. Raheja Corp Private Limited Mr. Chandru L. Raheja Jointly with Mrs. Jyoti C. Raheja Anbee Constructions LLP	Neel C. Raheja
	Ramesh Ranganthan Sunil Hingorani
Cape trading LLP Captan Trading LLP Casa Maria Properties LLP Raghukool Estate Development LLP Palm Shelter Estate Development LLP Mr. Neel C. Raheja Jointly with Mr. Ramesh M. Valecha	Suin Magazani
Chandru L. Raheja Jyoti C. Raheja Ivory Property Trust Ivory Property Trust Ivory Property Trust Ravi C. Raheja Neel C. Raheja (all are trustees)	
Mr. Ravi C. Raheja Jointly with Mr. Chandru L, Raheja Jointly with Mrs. Jyoti C. Raheja	Ravi C. Raheja Neel C. Raheja Ramesh Valecha Ramesh Ranganthan
Genext Hardware & Parks Pvt. Ltd. Mr. Neel C. Raheja Jointly with Mr. Chandru L. Raheja Jointly with Mrs. Jyoti C. Raheja Chandru L. Raheja jointly with Jyoti C. Rahe for and on behalf of beneficiaries of Ivory Property Trust.	ja,
Avacado Properties and Trading (India) Private Limited	
17 Names of SPVs/subsidiarles 2. Gigaplex Estate Private Limited 3. Horizonview Properties Private Limited 4. KRC Infrastructure and Projects Private Limited 5. Intime Properties Limited 6. Sundew Properties Limited	**
7. K. Raheja IT Park (Hyderabad) Limited 8. Mindspace Business Parks Private Limited.	
Board of Directors/Governing Board Mr. Deepak Ghaisas (Independent Member) Ms. Manisha Girotra (Independent Member) Mr. Bobby Parikh (Independent Member) Mr. Manish Kejriwal (Independent Member) Mr. Manish Kejriwal (Independent Member) Mr. Ravi C. Raheja (Non Executive Non Independent Member) Mr. Ravi C. Raheja (Non Executive Non Independent Member) Mr. Vinod Rohira w.e.f. September 1, 2023 (Non Executive Non Independent Member) Independent Member)	
Raheja Corp Investment Managers Private Limited)*** Key Managerial Personnel Mr. Ramesh Nair (Chief Executive Officer) w.e.f. September 1, 2023 Mr. Vinod Rohira (Chief Executive Officer) till August 31, 2023 Ms. Preeti Chheda (Chief Financial Officer)	
Brookfields Agro & Development Private Limited Grange Hotels And Properties Private Limited Immense Properties Private Limited Novel Properties Private Limited Pact Real Estate Private Limited	
Directors/Members of Governing Board/Key Managerial Personnel of the manager Aqualine Real Estate Private Limited K Raheja Corp Real Estate Private Limited (Formerly known as "Feat Properties Private Limited") (till 8th August 2023) Carin Properties Private Limited	ω.
Asterope Properties Private Limited Content Properties Private Limited Gencoval Strategic Services Private Limited Stemade Biotech Private Limited	Busine
Hariom Infrafacilities Services Private Limited K. Raheja Corp Advisory Services (Cyprus) Private Limited Convex Properties Private Limited M/s Bobby Parikh & Associates	Our North

* 11

20	Close Member (Relatives) of Directors and Key Managerial Personnel of the Manager	Meera Rohira (Wife of Mr. Vinod Rohira)	

^{*} only when acting collectively





^{**} Axis Bank Limited, being a promoter of Axis Trustee Services Limited ("Trustee"), trustee to Mindspace Business Parks REIT, also a Debenture Trustee regulated by SEBI, is considered as a related party of Mindspace REIT in line with the SEBI REIT Regulations based on recent directions from SEBI dated 12 June 2023.

^{****} K Raheja Corp Investment Managers LLP (Manager) is converted into a private company as per Rule 5 of Companies (Authorised to Register) Rules 2014. Since the Manager has received approval for the conversion effective July 07, 2023, The Manager, therefore, stands converted into a private company i.e., K Raheja Corp Investment Managers Private Limited effective July 07, 2023.

MINDSPACE BUSINESS PARKS REIT RN:IN/REIT/19-20//03 Condensed Consolidated Financial Statements Notes to Accounts (All amounts in Rs. million unless otherwise stated)

46 Related party disclosures

B. Related parties with whom the transactions have taken place during the period / year

Particulars	For the quarter ended 31 March 2024 (Unaudited)	For the quarter ended 31 December 2023 (Unaudited)	For the quarter ended For the quarter ended 31 December 2023 31 March 2023 (Unaudited)	For the half year ended 31 March 2024 (Unaudited)	For the half year ended 30 September 2023 (Unaudited)	For the half year ended 31 March 2023 (Unaudited)	For the year ended 31 March 2024 (Audited)	For the year ended 31 March 2023 (Audited)
Property Management Fee and Support Services Fee K Raheja Corp Investment Managers Private Limited (formerly known as K Raheja Corp Investment Managers LLP)	145	113	178	258	273	261	531	498
Investment Management Fees K Raheja Corp Investment Managers Private Limited (formerly known as K Raheja Corp Investment Managers LLP)	11	17	17	34	34	33	89	29
Trustee fee expenses Axis Trustee Services Limited		(44)		2	722	:की	2	2
Legal & professional fees M/s Bobby Parikh and Associates	0		0	0	0	2	0	2
Leasing Income/related recoveries Axis Bank Limited***	72	40	48	119	107	108	225	209
Sitting Fees Neel C Raheja Ravi C Raheja Vinod N. Rohira Preeti Chheda Ramesh Nair	0000		0000	• • • •	0 0 0 0	0000		0001
Reimbursement of Expenses K. Raheja Corp. Investment Managers Private Limited (formerly known as K. Raheja Corp. Investment Managers LLP)*		<i>≅</i>	₩.	7	0	\$	2	23
Maintenance Services Meera Rohira	0	0	0	-	0	0	0	0
Security Deposits Received Axis Bank Limited	•6	15	LIKE	15	(19)	1000	51	(0
Repayment of Security Deposits K. Raheja Corp Private Limited Axis Bank Limited	(* (14))	12	36 - D€	12	K A	*: #	12	~;







K. Raheja Corp Private Limited	*	0	(9)2		0	(*)	0	0	0
Material purchase Ivory Properties & Hotels Pvt Ltd Genext Hardware & Parks Pvt, Ltd.	60	0 (1900 - 10		- ∞	a g	× , ,	• ∞	12 Ū
Overdraft Drawn** Axis Bank Limited	9,652	12,102	8,323		21,754	25,685	13,477	47,439	28,669
Overdraft Repaid** Axis Bank Limited	10,440	12,378	7,308		22,818	24,502	14,353	47,320	28,966
Fixed Deposit Placed Axis Bank Limited	123	128	363	¥:	251	398	777	649	1,686
Fixed Deposit Redeemed Axis Bank Limited	118	11	250	B	129	578	641	707	1,677
Interest Income on Fixed Deposit Axis Bank Limited	2	1	4		en	3	4	9	11
Tern Loan Drawn Axis Bank Limited	750	989	(v):		750	S	94	750	,
T erm Loan Repaid Axis Bank Limited	812	1,076	102		1,887	2,555	222	4,442	431
Interest Expense (Including capitalised) Axis Bank Limited	29	94	138		162	621	282	340	898
Bank Charges and Commission Axis Bank Limited	12	14	2		14	2	4	17	∞
*Invindes seemed to Mis Boches Barith & Associates amounting to Rs. 0 million for the number 2012, Rs. 0 million for the plat very form the plat very sear ended 31 March 2023, Rs. 0 million for the plat very sear ended 31 March 2023, Rs. 0 million for the plat very sear ended 31 March 2023. Rs. 0 million for the plat very sear ended 31 March 2023.	s 0 million for the	usarter ended 31 Ma	rch 2024 Rs Nil for the	quarter ended 31 De	cember 2023, Rs. () million for the quarter e	anded 31 March 2023. Rs	. 0 million for the half	vear ended 31

Sale of Asset

*Includes fees paid to M/s Bobby Parikh & Associates amounting to Rs. 0 million for the quarter ended 31 March 2024, Rs. Nil for the quarter ended 31 December 2023, Rs. 0 million for the half year ended 31 March 2023, Rs. 2 million for the half year ended 31 March 2023, Rs. 2 million for the half year ended 30 September 2023, Rs. 2 million for the half year ended 31 March 2023, Rs. 2 million for the half year ended 30 September 2023, Rs. 2 million for the half year ended 31 March 2023. **Considering constant movements in the overdraft balances during the period, to ascertain the incremental borrowing for compliance under SEBI REIT Regulations, the maximum overdraft balance during the period reduced by balance of overdraft at the beginning of the relevant period is being considered. However, for disclosure in the financial statements, the disclosure is done based on the cumulative transactions during the reporting periods and accordingly, gross numbers of overdraft facility availed and

repaid are presented.





^{***} Includes ind as adjustments

MINDSPACE BUSINESS PARKS REIT RN: IN/REIT/19-20/003

Condensed Consolidated Financial Statements

Notes to Accounts (All amounts in Rs. million unless otherwise stated)

46 Related party disclosures

B. Related parties with whom the transactions have taken place during the period / year

Particulars	For the quarter ended For the quarter ended For the quarter 31 March 2024 31 December 2023 31 March 20 (Unaudited) (Unaudited)	For the quarter ended 31 December 2023 (Unaudited)	For the quarter ended 31 March 2023 (Unaudited)	For the half year ended 31 March 2024 (Unaudited)	For the half year ended 30 September 2023 (Unaudited)	For the half year ended 31 March 2023 (Unaudited)	For the year ended 31 March 2024 (Audited)	For the year ended 31 March 2023 (Audited)
Distribution poid to Spansore Spansore Group Board of directors and Key Managerial Personnel	Sponsors Croun Board	of directors and Key M	Janagerial Personnel					
Anhee Constructions LLP	170	170	170	340	340	338	089	699
Cane Trading LLP	170	170	170	340	340	338	089	699
Mr. Ravi C. Raheia	16	91	13	33	29	26	62	51
Mr. Neel C. Raheia	57	57	53	114	111	106	224	211
Mr. Chandru L. Raheia	157	156	157	313	314	312	627	617
Mr. Chandru L. Raheja	19	61	19	37	37	37	74	73
(Trustee for and on behalf of								
beneficiaries of Ivory Property								
Trust)								
Mrs. Jyoti C. Raheja	71	71	71	143	143	142	285	281
Capstan Trading LLP	197	161	197	394	395	392	189	777
Casa Maria Properties LLP	225	224	225	449	450	447	668	885
Palm Shelter Estate	197	197	197	394	395	392	789	777
Development LLP								
Raghukool Estate Developement	202	201	201	403	403	400	908	793
Genext Hardware And Parks	110	110	110	219	220	219	439	433
Private Limited								• •
K Raheja Corp Private Limited	116	175	176	351	352	349	703	692
Mrs. Sumati R. Raheja	40	40	40	81	81	81	162	159
Mr. Bobby Parikh	0	0	0	0	0	0	-	_
Mr. Manish Kejriwal	1	1	0	1		I	2	_
Mr. Vinod Rohira	0	0	0	1	-	_	-	-
Mr. Ramesh Nair	0	0	9	0	7	*	0	¥
Total distribution	1,808	1,804	1,799	3,613	3,612	3,582	7,223	7,089



MINDSPACE BUSINESS PARKS REIT

RN:IN/REIT/19-20/003

Condensed Consolidated Financial Statements

Notes to Accounts

(All amounts in Rs. million unless otherwise stated)

46 Related party disclosures

C. Balances as at the year end

Particulars	As on 31 March 2024	As on 31 March 2023
Other Receivable/ Advance to vendors K Raheja Corp Investment Managers Private Limited (formerly known as K Raheja Corp Investment Managers LLP)	10	4
Trade Payables Meera Rohira M/s Bobby Parikh and Associates Axis Bank Limited Sitting Fees Payable	0 0 1	0 0 0
Neel C.Raheja Ravi C.Raheja Preeti Chheda Ramesh Nair Vinod N Rohira	0 0 0 0	0 0 0 = 0
Other Financial Liabilities K Raheja Corp Investment Managers Private Limited (formerly known as K Raheja Corp Investment Managers LLP) Genext Hardware & Parks Pvt. Ltd.	17 8	18
Security Deposit Axis Bank Limited	77	74
Co-Sponsor Initial Corpus Anbee Constructions LLP Cape Trading LLP	0	0
Bank Balance (Including Escrow and Dividend Account)** Axis Bank Limited	3,368	3,276
Overdraft Balance Axis Bank Limited	534	425
Fixed Deposit Balance Axis Bank Limited	160	218
Interest Receivable on Fixed Deposit Axis Bank Limited	3	ī
Term Loan Axis Bank Limited*	2,597	6,285
Trade Receivable Axis Bank Limited K Raheja Corp Investment Managers Private Limited (formerly known as K Raheja Corp Investment Managers LLP)	22 23	53
Non-Fund Based Facilities Axis Bank Limited	701	392

^{*} Includes ind as adjustments







^{**} Includes Book overdraft balances

MINDSPACE BUSINESS PARKS REIT RN:IN/REIT/19-20/003 Condensed Consolidated Financial Statements Notes to Accounts

(All amounts in Rs. million unless otherwise stated)

47 In accordance with SEBI (LISTING OBLIGATIONS AND DISCLOSURE REQUIREMENTS) REGULATIONS, 2021 and Other requirements as per SEBI circular (No. SEBI/HO/DDHS/DDHS/DDHS/CIR/P/2018/71 dated 13 April 2018) for issuance of debt securities by Real Estate Investment Trusts (REITs) and Infrastructure Investment Trusts (InvITs), REIT has disclosed the following ratios:

At owner (NCD Series 1) (refer note 4(1)) At Alfare 2, al 31-Mar 2, a	Stower (NCD Series I) (refer note 4(i)) 31 Amer 24 31 - Amer 34				Quarter ended			Half year ended		Year ended	pa
Street Note	Concerning Concerning (Section 1997) NA NA 2.55 NA 2.57 2.59 NA st cover (NLD Series 2) (refer note 4(ii)) 2.27 2.28 2.28 2.27 2.29 2.24 2.58 2.27 st cover (NLD Series 2) (refer note 4(ii)) 2.55 2.24 2.24 2.58 2.24 2.58 2.24 2.58 2.24 2.58 2.27 2.58 2.27 2.58 2.27 2.58 2.59		Ratios	31-Mar-24	31-Dec-23	31-Mar-23	31-Mar-24	30-Sep-23	31-Mar-23	31-Mar-24	31-Mar-23
State Control (Febrer 2) (refer note 40)) 2.25 2.24 2.24 2.25 2.25 2.26 2.24 2.25 2.2	State Control (NO) Series (Series	63	Security / Asset cover (NCD Series 1) (refer note a(i))	NA	ΥN	2.56	NA	2.57	2.56	AN	2.56
ta cover (NCIO Series 2) (refer note off)) 2.24 2.25 2.26 2.27 2.27 2.29 2.27 2.29 2.27 2.29 2.29 2.27 2.29	st cover (NCD Series 2) (refer note a(iii)) 2.55 2.41 2.51 2.52 2.47 2.55 st cover (NCD Series 2) (refer note a(iv)) 2.52 2.17 2.16 2.12 2.19 2.15 2.19 2.19 2.19 2.11 2.15 2.15 2.24 2.25 2.47 2.52 2.59 2.57 2.52 2.59		Security / Asset cover (MLD Series 2) (refer note a(ii))	2.27	2.27	2.28	2.27	2.27	2.28	2.27	2.28
Stock (NCD Series) () (refer note e(w)) 2.51 2.17 2.16 2.20 2.21 2.24 <td>te cover (NCD Series 2) (refer note e(v)) 12.13 12.14 12.15 1</td> <td>10</td> <td>Security / Asset cover (NCD Series 2) (refer note a(iii))</td> <td>2.55</td> <td>2.34</td> <td>2.41</td> <td>2.55</td> <td>2.42</td> <td>2.41</td> <td>2.55</td> <td>2.41</td>	te cover (NCD Series 2) (refer note e(v)) 12.13 12.14 12.15 1	10	Security / Asset cover (NCD Series 2) (refer note a(iii))	2.55	2.34	2.41	2.55	2.42	2.41	2.55	2.41
State Control (State Control (Stat	State Control Cont	-	Security / Asset cover (NCD Series 3) (refer note a(iv))	2.22	2.17	2.16	27.22	2.16	2.16	2.22	2.16
A control (Figure 1) NA NA 2.59 NA NA 2.59 NA at cover (Altridageer REIT) (Crean band 1) (refer note e(viii)) 2.57 2.28 2.57 2.59 2.57 2.59 2.57 2.59 2.57 2.59 2.57 2.59 2.57 2.59 2.51 2.59 2.51 2.59 2.51 2.59 2.51 2.59 2.51 2.59 2.51 2.59 2.51 2.59 2.51 2.5	Lance Long (MagNet) Long		Security / Asset cover (Sundew 1) (refer note a(v))	2.51	2.50	2.47	2.51	2.49	2,47	2.51	2.47
state of cover (Mindsystex 8d) (refer note 4(viii)) 2.55 2.57	State Control Contro	ے ا	Security / Asset cover (MBPPL 1) (refer note a(vi))	AN	NA	2.59	NA	NA	2.59	NA	2.59
te cover (NCIO Series EIPT Geter note a (viii)) 2.19 2.10 2.10 2.11 2.11 2.12 2.12 2.13 2.14 2.14 2.14 2.15	Exercise (Notingage RET) Green (Bord I) (refer note a(viii)) 2.19 2.15 2.19 2.18 2.19 2.18 2.19 2.18	1	Security / Asset cover (NCD Series 4) (refer note a(vii))	2.57	2.52	2.50	2.57	2.52	2.50	2.57	2.50
1.219 2.17	te cover (ACD) Series 5) (refer note 4(b)) 2.19 2.10	1 -	Security / Asset cover (Mindspace REIT Green Bond 1) (refer note a(viii))	2.19	2.15	2,15	2.19	2.15	2.15	2.19	2.15
te control (CL) Series (CL) (Cleres (Cleres (CL) (Cleres (Cleres (CL) (Cleres (CL) (Cleres (Cleres (CL) (Cleres (Cleres (Cleres (CL) (Cleres (CL) (Cleres (CL) (Cleres (Cleres (CL) (Cleres	tic tower (NCD Serties 7) (refer note a(s)) 1.83 1.84 1.8	1	Security / Asset cover (NCD Series 6) (refer note a(ix))	2.19	2,17	NA	2.19	2.17	NA	2.19	NA
te cover (VCD Service 8) (refer note e(xi))	trong the control of	1	Security / Asset cover (NCD Series 7) (refer note a(x))	2.28	2.16	NA	2.28	2.16	NA	2.28	NA
io (in times) (refer note b) 647 645 653 647 645 653 647 voerage atio (in times) (refer note c) 259 4,17 4,53 4,07 4,24 2,34 4,14 voerage atio (in times) (refer note c) 359 4,17 4,53 4,07 4,23 4,74 4,14 decembel perference shares (quantity and value) NA NA NA NA NA NA NA discursace (Amount in Rs. millions) 149,285 15,17 140,285 15,18 2,84 4,00 140,285 140,285 140,285 140,285 140,285 145,282 15,28 140,285 140,285 140,285 140,285 15,28 15,28 140,285	io (in times) (refer note c) 6,47 0,45 0,47 0,47 0,47 0,47 0,47 0,47 0,47 0,47 0,47 0,47 0,47 0,47 0,47 0,47 0,47 0,44 <	1	Security / Asset cover (NCD Series 8) (refer note a(xi))	1.83	NA	NA	1.83	AN	NA	1.83	NA
verzige ratio (in times) (refer note c) 2.95 3.10 1.64 3.02 2.04 2.94 4.19 A.19 A.19 <td> Section Sect</td> <td>1_</td> <td>Debt-equity ratio (in times) (refer note b)</td> <td>0.47</td> <td>0.45</td> <td>0.35</td> <td>0.47</td> <td>0.42</td> <td>0.35</td> <td>0.47</td> <td>0.35</td>	Section Sect	1_	Debt-equity ratio (in times) (refer note b)	0.47	0.45	0.35	0.47	0.42	0.35	0.47	0.35
covorage ratio (in times) (refer note d) 3.99 4.17 4.53 4.97 4.22 4.74 NA	coverage ratio (in times) (refer note d) 3.99 4.17 4.53 4.07 A 4.0 A	le	-	2.95	3.10	1.64	3.02	2.04	2.30	2,44	2,28
Na Na Na Na Na Na Na Na	Second black Seco	18		3.99	4.17	4.53	4.07	4.32	4.74	4,19	5.04
tich reserve NA NA NA NA NA NA NA tich reserve tich reserve tich reserve tich reserve NA NA NA NA NA tich reserve tick reserve tich reserve tick	title Basic (Rupees/unit) (after net movement in Regulatory NA NA <td>1 -</td> <td>$\overline{}$</td> <td>NA</td> <td>NA</td> <td>NA</td> <td>NA</td> <td>NA</td> <td>NA</td> <td>NA</td> <td>NA</td>	1 -	$\overline{}$	NA	NA	NA	NA	NA	NA	NA	NA
140	outditions) 400 400 534 400 534 400 400 534 400 400 534 400 400 534 400 400 515.782 152.582 152.582 152.582 152.582 152.582 152.582 152.582 152.582 152.582 152.582 152.582 152.582 152.582 152.582 152.782 149.288 152.582<	10	Capital redemption reserve	NA	NA	NA	NA	NA	NA	NA	NA
tay,285 151,017 155,782 149,285 152,562 155,782 149,285 155,782 149,285 155,782 149,285 155,782 159,284 155,782 159,285 155,782 159,285 155,782 <t< td=""><td> 149,286 151,017 155,782 149,286 155,782 149,286 151,017 14,69 14,928 151,017 14,69 14,928 151,017 14,69 14,39 14,32 14,33 14,7 14,69 15,318 14,7 14,69 14,32 1</td><td>lΞ</td><td>П</td><td>400</td><td>400</td><td>534</td><td>400</td><td>400</td><td>534</td><td>400</td><td>534</td></t<>	149,286 151,017 155,782 149,286 155,782 149,286 151,017 14,69 14,928 151,017 14,69 14,928 151,017 14,69 14,39 14,32 14,33 14,7 14,69 15,318 14,7 14,69 14,32 1	lΞ	П	400	400	534	400	400	534	400	534
tex (Amount in Rs, millions) 1,271 1,469 (339) 2,738 2,874 998 5,612 3 tite Pasic (Rupees/unit) (after net movement in Regulatory nees) 2,00 2,33 (0,49) 4,32 4,53 1,47 8.85 nees) mir- Diluted (Rupees/unit) (after net movement in Regulatory 2,00 2,33 (0,49) 4,32 4,53 1,47 8.85 nice Diluted (Rupees/unit) (after net movement in Regulatory 0,35 0,37 0,49 4,32 4,53 1,47 8.85 nice Diluted (Rupees/unit) (after note th) 0,35 0,37 0,44 0,35 0,42 0,44 0,35 0,42 0,44 0,35 0,42 0,44 0,35 0,42 0,44 0,35 0,42 0,44 0,35 0,42 0,44 0,35 0,42 0,44 0,35 0,42 0,44 0,35 0,42 0,44 0,35 0,42 0,44 0,35 0,42 0,44 0,35 0,42 0,44 0,35 0,43 0,43 0,43	tex (Amount in Rs, millions) 1,271 1,469 (339) 2,738 2,874 928 5,612 nces) nces) and 4,32 4,53 4,53 1,47 8,65 nces) nces) nces) 2,00 2,33 (0,49) 4,32 4,53 1,47 8,85 nces) nces) nces 2,00 2,33 0,42 4,53 1,47 8,85 in times) (refer note th) 0,35 0,37 0,44 0,35 0,42 0,44 0,35 to working capital (in times) (refer note th) 0,37 0,241 0,43 0,23 0,42 0,44 0,35 count receivable ratio (in times) (refer note th) 0,37 0,24 0,37 0,37 0,37 0,37 0,37 0,37 0,37 0,37 0,37 0,37 0,37 0,37 0,37 0,37 0,38 0,37 0,34 0,37 0,34 0,37 0,34 0,37 0,34 0,37 0,34 0,37 0,34	1:3	T	149,285	151,017	155,782	149,285	152,562	155,782	149,285	155,782
nit- Basic (Rupees/unit) (after net movement in Regulatory nites) 2.00 2.33 (0.49) 4.32 4.53 1.47 8.85 nices) nit- Basic (Rupees/unit) (after net movement in Regulatory and initions) (refer note in the cere) 2.00 2.33 (0.49) 4.32 4.53 1.47 8.85 nices) nices) nices	nit- Basic (Rupees/unit) (after net movement in Regulatory) 2.33 (0.49) 4.32 4.53 1.47 8.85 nit- Basic (Rupees/unit) (after net movement in Regulatory) 2.00 2.33 (0.49) 4.32 4.53 1.47 8.85 nees) nees) 6.35 0.35 0.35 0.37 0.44 0.35 0.42 0.44 0.35 in times) (refer note f) 0.35 0.37 0.37 0.43 0.42 0.44 0.35 count receivable ratio (in times) (refer note t) 0.01 0.02 0.01 0.01 0.02 0.01 0.01 0.02 no vorking capital (in times) (refer note t) 0.03 0.02 0.01 0.02 0.01 0.02 0.01 0.02 0.03 0.02 0.03 0.02 0.03 0.02 0.03 0.02 0.03 0.02 0.03 0.02 0.03 0.04 0.03 0.04 0.03 0.03 0.04 0.03 0.04 0.03 0.02 0.03 0.02 0.03	1 -	1	1,271	1,469	(339)	2,738	2,874	928	5.612	3,085
nier Diluted (Rupees/unit) (after net movement in Regulatory 2.33 (0.49) 4.32 4.53 4.53 1.47 8.85 nees) nier Diluted (Rupees/unit) (after net movement in Regulatory) 0.35 0.37 0.44 0.35 0.42 0.44 0.35 0.44 0.35 0.44 0.35 0.44 0.35 0.44 0.35 0.44 0.35 0.44 0.35 0.45 0.44 0.35 0.44 0.35 0.44 0.35 0.44 0.35 0.44 0.35 0.44 0.35 0.44 0.35 0.44 0.35 0.44 0.35 0.44 0.35 0.44 0.35 0.44 0.35 0.44 0.35 0.44 0.35 0.44 0.35 0.44 0.35 0.44 0.35 0.44 0.35 0.41 0.44 0.35 0.44 0.35 0.44 0.35 0.44 0.35 0.44 0.35 0.44 0.35 0.44 0.35 0.44 0.35 0.44 0.35 0.44	nie- Diluted (Rupees/unit) (after net movement in Regulatory 2.00 2.33 (0.49) 4.32 4.53 1.47 8.85 nees) nees) nit Diluted (Rupees/unit) (after net movement in Regulatory 0.35 0.24 0.42 0.42 0.44 0.35 in times) (refer note th) (2.32) (2.41) (4.53) (2.32) (3.05) (4.53) (2.32) coount receivable ratio (in times) (refer note th) 0.01 0.01 0.02 0.01 0.01 0.02 0.01 0.02 0.01 0.02 0.01 0.02 0.01 0.02 0.03 0.02 0.03 0.02 0.03 0.02 0.03 0.02 0.03 0.02 0.03 0.03 0.04 0.03 0.04 0.03 0.03 0.03 0.04 0.03 0.04 0.03	L	Earnings per unit- Basic (Rupees/unit) (after net movement in Regulatory Deferral Balances)	2.00	2.33	(0.49)	4.32	4.53	1.47	8.65	4.78
(in times) (refer note f) (2.32) (0.34) (0.44) (0.35) (0.42) (0.42) (0.44) (0.35) (0.44) (0.35) (0.44) (0.35) (0.44) (0.37) (0.44) (0.37) (0.44) (0.37) (0.44) (0.23) (0.44) (0.01) (0.02) (0.01) (0.02) (0.01) (0.02) (0.01) (0.02) (0.01) (0.02) (0.01) (0.02) (0.01) (0.02) (0.01) (0.02) (0.01) (0.02) (0.01) (0.02) (0.01) (0.02) (0.01) (0.02) (0.01) (0.02) (0.01) (0.02) (0.01) (0.02) (0.01) (0.02) (0.01) (0.02) (0.01) (0.02) (0.01) (0.02)	(in times) (refer note f) (2.32) 0.35 0.44 0.35 0.42 0.44 0.35 to working capital (in times) (refer note h) (2.32) (2.32) (2.32) (3.05) (4.53) (2.32) (3.05) (4.53) (2.32) to working capital (in times) (refer note h) 0.01 (0.00) 0.02 0.01 0.01 0.02 0.02 0.02 0.02 0.02 0.02 0.02 0.02 0.02 0.02 0.02 0.02 0.02 0.02 0.02 0.02 0.02	100	Earnings per unit- Diluted (Rupees/unit) (after net movement in Regulatory Deferral Balances)	2.00	2.33	(0,49)	4.32	4,53	1.47	8.85	4.78
to working capital (in times) (refer note h) y ratio (in times) (refer note i) to working capital (in times) (refer note i) y ratio (in times) (refer note ii) y ratio (in times) (refer	t to working capital (in times) (refer note h) y ratio (in times) (refer note i) but assets (in times) (refer note i) ver (in times) (refer note i) but assets (in times) (refer note i) ver (in times) (refer note i) ver (in times) (refer note i) but assets (in times) (refer note i) ver (i		Current Ratio (in times) (refer note f)	0.35	0.37	0.44	0.35	0.42	0.44	0.35	0.44
ccount receivable ratio (in times) (refer note 1) 0.01 0.02 0.01 0.02 0.01 0.02 0.01 0.02 0.01 0.02 0.01 0.02 0.01 0.02 0.01 0.02 0.01 0.02 0.01 0.02 0.01 0.02 0.01 0.02 0.01 0.02 0.02 0.02 0.03 0.02 0.03 0.02 0.03 0.02 0.03 0.02 0.03 0.02 0.03 0.02 0.03 0.02 0.03 0.02 0.03 0.02 0.03 0.03 0.03 0.02 0.03 0.02 0.03 <t< td=""><td>ccount receivable ratio (in times) (refer note 1) 0.01 (0.00) 0.02 0.01 0.01 0.02 0.01 0.02 0.02 0.01 0.02 0.03 0.02 0.03</td><td>۱.</td><td>Long term debt to working capital (in times) (refer note h)</td><td>(2.32)</td><td>(2.41)</td><td>(4.53)</td><td>(2.32)</td><td>(3.05)</td><td>(4.53)</td><td>(2:32)</td><td>(4.53)</td></t<>	ccount receivable ratio (in times) (refer note 1) 0.01 (0.00) 0.02 0.01 0.01 0.02 0.01 0.02 0.02 0.01 0.02 0.03 0.02 0.03	۱.	Long term debt to working capital (in times) (refer note h)	(2.32)	(2.41)	(4.53)	(2.32)	(3.05)	(4.53)	(2:32)	(4.53)
y ratio (in times) (refer note i) 0.37 0.36 0.26 0.37 0.39 0.26 0.37 0.30 0.37 0.30 0.37 0.30 0.37 0.30 0.34 0.26 0.37 0.39 0.34 0.30 0.34 0.30 0.34 0.30 0.34 0.30 0.34 0.30	y ratio (in times) (refer note i) 0.36 0.26 0.37 0.36 0.26 0.27 0.30 0.26 0.0	>	Bad debts to account receivable ratio (in times) (refer note 1)	10.0	(00:00)	0.02	0.01	0.01	0.02	0.01	0.13
obal assets (in times) (refer note i)) 0.30 0.29 0.24 0.30 0.28 0.30	bial assets (in times) (refer note i) 0.30 0.24 0.30 0.24 0.24 0.24 0.24 0.24 0.24 0.02 0.24	3	Current liability ratio (in times) (refer note i)	0.37	0.36	0.26	0.37	0.33	0.26	0.37	0.26
ver (in times) (refer note k) 28.26 28.63 31.70 22.68 30.21 19.09 29.20 55 nover* NA	ver (in times) (refer note k) 28.26 28.63 31.70 22.68 30.21 19.09 29 rover* NA NA NA NA NA NA NA gin (in %) (refer note m) 69% 71% 69% 70% 70% 70% 7 gin (in %) (refer note m) 20% 24% -6% 22% 23% 8% 2 c equivalent ratio* NA NA NA NA NA NA	l ×	Total debt to total assets (in times) (refer note j)	0.30	0.29	0.24	0.30	0.28	0.24	0.30	0.24
nover* NA NA <th< td=""><td>nover* NA <th< td=""><td> ></td><td>Debtors Turnover (in times) (refer note k)</td><td>28.26</td><td>28.63</td><td>31.70</td><td>22.68</td><td>30,21</td><td>60.61</td><td>29.20</td><td>58.37</td></th<></td></th<>	nover* NA NA <th< td=""><td> ></td><td>Debtors Turnover (in times) (refer note k)</td><td>28.26</td><td>28.63</td><td>31.70</td><td>22.68</td><td>30,21</td><td>60.61</td><td>29.20</td><td>58.37</td></th<>	>	Debtors Turnover (in times) (refer note k)	28.26	28.63	31.70	22.68	30,21	60.61	29.20	58.37
gin (in %) (refer note m) 69% 71% 69% 70% <td>gin (in %) (refer note m) 69% 71% 69% 70% 70% 70% gin (in %) (refer note n) 20% 24% -6% 22% 23% 8% c equivalent ratio* NA NA NA NA NA</td> <td>N</td> <td>Inventory Turnover*</td> <td>NA</td> <td>NA</td> <td>NA</td> <td>NA</td> <td>NA</td> <td>NA</td> <td>NA</td> <td>NA</td>	gin (in %) (refer note m) 69% 71% 69% 70% 70% 70% gin (in %) (refer note n) 20% 24% -6% 22% 23% 8% c equivalent ratio* NA NA NA NA NA	N	Inventory Turnover*	NA	NA	NA	NA	NA	NA	NA	NA
gin (in %) (refer note n) 20 % 24 % -6 % 22 % 23 % 8 % 23 % 13 % 13 % 13 % 13 % 13 % 13 % 13 % 13 % 13 % 13 % 13 % 13 % 13 % 13 % 14 % 1	gin (in %) (refer note n) 20% 24% -6% 22% 23% 8% : equivalent ratio* NA NA <td< td=""><td>182</td><td></td><td>%69</td><td>71%</td><td>%69</td><td>%02</td><td>%0<i>L</i></td><td>%02</td><td>%02</td><td>%99</td></td<>	182		%69	71%	%69	%02	%0 <i>L</i>	%02	%02	%99
c equivalent ratio* NA	c equivalent ratio* NA NA NA NA NA NA NA NA	ap	$\overline{}$	20%	24%	%9-	22%	23%	%8	23%	13%
*Not Applicable (NA)	lot Applicable (NA)	ခြ		NA	NA	NA	NA	NA	NA	NA	AN
		<u>5</u>	Applicable (NA)								





Formulae for computation of ratios are as follows basis condensed consolidated financial statements (including non-controlling interest) --

- Security / Asset cover ratio (NCD Series 1) = Lower of Fair value of the secured asset: as computed by two independent valuers / (Outstanding principal amount of NCD Series 1 + Interest accrued thereon)
 - Security / Asset cover ratio (MLD Series 2) = Fair value of the secured assets as computed by independent valuer / (Outstanding principal amount of MLD Series 2 + interest accrued thereon)
 - a(ii) a(iii) a(ix)
- Security / Asser cover ratio (NCD Series 2) Fair value of the secured assets as compured by independent valuers / (Outstanding principal amount of NCD Series 2 Interest accrued thereon)
- Security / Asset cover ratio (NCD Series 3) Fair value of the secured assets as computed by independent valuers? (Outstanding principal amount of NCD Series 3 + interest accrued thereon)
- Security / Asset cover ratio (NCD MBPPL i) = Fair value of the secured assets as computed by independent valuers / (Ouistanding principal amount of NCD MBPPL i + Interest accrued thereon) Security / Asset cover ratio (NCD Sundew 1) = Fair value of the secured assets as computed by inde-bendent valuers / (Outstanding principal annount of NCD Sundew 1 + Interest accrued thereon)

a(v) a(vi) a(vii)

- Security / Asset cover ratio (NCD Series 4) = Fair value of the secured assets as computed by independent valuers / (Outstanding principal amount of NCD Series 4 + Interest accrued thereon). (This ratio has been calcular-d basis
- valuation report)
- Security / Asset cover ratio (Mindspace REIT Green Bond 1) = Fair value of the secured assets as computed by independent valuers / (Outstanding principal amount of Mindspace REIT Green Bond 1 + Interest accrued thereon) Security / Asset cover ratio (NCD Series 6) = Fair value of the secured assets as computed by independent valuers / (Outstanding principal amount of NCD Series 5 - Interest accrued thereon) Security / Asset cover ratio (NCD Series 7) = Fair value of the secured assets as computed by independent valuers / (Outstanding principal amount of NCD Series 7 + Interest accrued thereon) a(viii)

 - Security / Asset cover ratio (NCD Series 8) = Fair value of the secured assets as computed by independent valuers / (Outstanding principal amount of NCD Series 8 + Interest accrued thereon) Total Debt = Long term borrowings (Non-current) + Short term borrowings (current) + Lease liabilities (current and non-current) + Interest accrued on debts (current and non-current)
- Debt Service Coverage Ratio = Earnings before interest {net of capitalization}, depreciation, exceptional items and tax / (Interest expenses {net of capitalization} + Principal repayments made during the period which excludes bullet Debt Equity Ratio - Total Debt/Total Equity (including non-controlling interest) and full repayment of external borrowings) a(x) a(x) b(i) b(ii)
 - Interest Service Coverage Ratio = Earnings before interest (net of capitalization), depreciation, exceptional items and tax / (Interest expense {net of capitalisation})
- Net worth = Corpus + Unit capital + Other equity (including non-controlling interest)
 - Current ratio = Current assets/ Current liabilities
- Long term Debt = Long term borrowings (excluding current maturities of long term debt) + Lease liabilities (Non-current) + Interest accrued on debts (Non-current)
 - Long term debt to working capital ratio = Long term debt (Non-current) / working capital (i.e., Current assets less current liabilities)
 - Current liability ratio = Current liabilities/ Total liabilities including regulatory liabilities

 - Total debt to total assets = Total debt/ Total assets including regulatory assets
- Bad debts to account receivable ratio = Bad debts (including provision for doubtful debts) / Average trade receivable Debtors Turnover = Revenue from operations (Annualised): Average trade receivable
- Operating margin = (Farmings before interest {net of capitalization}; depreciation, exceptional items and tax Other income Interest insome) revenue from operations
 - Net profit margin = Profit after exceptional items and tax/ Total Income

ells

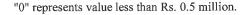


MINDSPACE BUSINESS PARKS REIT RN:IN/REIT/19-20/003 Condensed Consolidated Financial Statements Notes to Accounts (All amounts in Rs. million unless otherwise stated)

- a) The figures for the quarter and half year ended 31 March 2024 are the derived figures between the audited figures in respect of the year ended 31 March 2024 and the published year-to-date figures upto period ended 31 December 2023 and 30 September 2023, respectively which were subjected to limited review.
 - b) The figures for the quarter and half year ended 31 March 2023 are the derived figures between the audited figures in respect of the year ended 31 March 2023 and the published year-to-date figures upto period ended 31 December 2022 and 30 September 2022, respectively which were subjected to limited review.
 - c) The figures for the quarter ended 31 December 2023 are the derived figures between the figures in respect of the nine months ended 31 December 2023 and the figures for the half year ended 30 September 2023, respectively which are subjected to limited review.
- During the previous year, KRIT had proposed to redevelop Buildings 7 and 8 at Mindspace, Madhapur, Hyderabad (forming part of Group's "Real estate" segment) as these were expected to be vacated by the tenant by March 2023. Vacation of these buildings provides the Company an opportunity to evaluate the possibility of redevelopment which would potentially increase the area of the building, help incorporating new upgraded facilities, enhance the marketability of the buildings and also offer future consolidation opportunities to existing tenants in the Park with continuity and growth. Basis the assessment by the SPV of the opportunity and concurrence from the Telangana State Industrial Infrastructure Corporation Ltd. (TSIIC) vide its letter dated March 13, 2023, the SPV proposed to redevelop the said buildings subject to the receipt of statutory approvals & clearances as may be required for the proposed redevelopment. Accordingly, the Group has charged the written down value of the said buildings, infrastructure plant and machinery as at March 31, 2023 amounting to Rs. 1,297 million to the Condensed Consolidated Statement of Profit and Loss and considered the same as an Exceptional Item for the year ended March 31, 2023.
- During the previous year, An impairment loss of Rs. 72 million related to GIS substation asset at Gigaplex Airoli forming part of Group's "Real estate" segment. The impairment charge arose due to technological obsolescence of asset and therefore, impairment loss has been considered for the carrying value of the asset and considered the same as an Exceptional Item for the year ended March 31, 2023.
- Intime has received show cause notice during the previous year from the Jurisdictional GST Authority for the periods beginning July 2017 to March 2020 for not considering charging of GST, on the recovery of utilities being electricity, water and DG back-up power provided to tenants, amounting to Rs. 100 million. The Management, after due consultation with the Consultant, is of the view that the charges towards electricity and DG back-up power are incurred in the capacity of a 'pure agent' as covered under Rule 33 of CGST Rules, 2017 and also such supplies are exempt as per the Exemption Notification and hence to be excluded from the value of taxable supply. The Management had filed its detailed response to the show cause notice. Based on the facts of the case and the provisions of the GST law, no provision has been made w.r.t. recovery of electricity and DG back-up power.
- Considering the weak micro market dynamics and no immediate demand visibility and also this being a non-core asset, the Board of Directors of the Manager, at its meeting held on January 29, 2024 approved initiation of the process of sale of Mindspace Pocharam, comprising all piece and parcel of land admeasuring approximately 26 acres along with the structures thereon located at Mindspace Pocharam, Telangana. This investment property is part of "Real Estate" segment of the Group. An active program for sale will be in place. On conclusion of the process, a detailed proposal shall be placed before the Board for its consideration and approval. The asset, which is expected to be sold within 12 months, has been classified as a held for sale and presented separately in the balance sheet. The Group has estimated the fair value less costs of disposal of this asset based on the external fair valuation, which is less than the carrying value as on March 31, 2024. Accordingly, the asset has been recognised at the lower of carrying value and fair value less cost of disposal resulting into impairment loss of Rs 364 million, which has been recognised in the statement of profit and loss and considered the same as an Exceptional Item for the year ended March 31, 2024

Assets classified as held for sale are as follows

Asset class	Amount	
Investment property		1,372
Property, plant and equipment		4
Investment property under construction	ì	445
Deposits		8
- Less - Impairment		(364)
Total		1,465



52





Chartered Accountants Lotus Corporate Park 1st Floor, Wing A- G CTS No.185/A, Jay Coach Off Western Express Highway Goregaon (East) Mumbai - 400 063 Maharashtra. India

Tel: +91 22 6245 1000 Fax: +91 22 6245 1001

REF: NVS/2023-24/057

Independent Auditor's Certificate on "Statement of Security Cover and Compliance Status of Financial Covenants" ("the Statement") in respect of Market Linked Debentures Series 2 of the Trust for the year ended and as at 31 March 2024

To,

The Board of Directors,

K. Raheja Corp Investment Managers Private Limited (formerly known as K Raheja Corp Investment Managers LLP) (The "Investment Manager")

(Acting in capacity as the Investment Manager of Mindspace Business Parks REIT)

Plot No. C -30, Block 'G',

Opp. SIDBI, Bandra Kurla Complex,

Bandra (East), Mumbai 400051

- 1. This certificate is issued in accordance with the terms of our engagement letter dated July 18,2023.
- 2. We, Deloitte Haskins & Sells LLP, Chartered Accountants, the Statutory Auditors of Mindspace Business Parks REIT ("the Trust"/ "REIT"), have been requested by the Management of the Trust to certify the Statement in respect of Market Linked Debentures Series 2 of the Trust for the year ended and as at 31 March 2024.

The Statement is prepared by the Management of Investment Manager from the audited books of account and other relevant records and documents maintained by the Trust and its subsidiaries (REIT SPVs) as at 31 December 2023 pursuant to requirements of Circular no. SEBI / HO / MIRSD / MIRSD _ CRADT / CIR / P / 2022 / 67 dated May 19, 2022 issued by Securities and Exchange Board of India in terms of Regulation 54 read with Regulation 56(1)(d) of Securities and Exchange Board of India (Listing Obligations and Disclosure Requirements) Regulations, 2015 and Regulation 15(1)(t) of Securities and Exchange Board of India (Debenture Trustees) Regulations, 1993 (hereinafter referred together as "the SEBI Regulations"), as amended, for the purpose of submission to IDBI Trusteeship Services Limited, Debenture Trustee of the above mentioned Market Linked Debentures Series 2 (hereinafter referred to as "the Debenture Trustee")/Stock exchanges. The responsibility for compiling the information contained in the Statement is of the Management of the Investment Manager and the same is initialed by us for identification purposes only.

Management's Responsibility

- 3. The preparation of the Statement is the responsibility of the Management of the Investment Manager, including the preparation and maintenance of all accounting and other relevant supporting records and documents. This responsibility includes collecting, collating, validating data and design, implementation and maintenance of internal control relevant to the preparation and presentation of the Statement and applying an appropriate basis of preparation; and making estimates that are reasonable in the circumstances. The management is solely and entirely responsible for determining the fair value of the assets included in the statement.
- 4. The Management of the Investment Manager is also responsible for ensuring that the Trust complies with all the relevant requirements of the SEBI Regulations and Debenture Trust Deed for providing all relevant information to the Debenture Trustees and for complying with all the covenants as prescribed in the Debenture Trust Deed.

Auditor's Responsibility

- 5. Pursuant to the requirements of Circular no. SEBI / HO / MIRSD / MIRSD _ CRADT / CIR / P / 2022 / 67 dated May 19, 2022 issued by Securities and Exchange Board of India, our responsibility for the purpose of this certificate is to provide a limited assurance on whether the details included in the Statement related to the Trust in respect of the Market Linked Debentures Series 2 for the year ended and as at 31 March 2024 have been accurately extracted from the audited books of account and other relevant records and documents maintained by the Trust and REIT SPVs. This did not include the evaluation of adherence by the Trust and REIT SPVs with all the applicable guidelines of the SEBI Regulations.
- 6. The engagement involves performing procedures to obtain sufficient appropriate evidence to provide limited assurance on the Statement as mentioned in paragraph 5 above. The procedures performed vary in nature and timing from, and are less in extent than for, a reasonable assurance engagement. Consequently, the level of assurance obtained in a limited assurance engagement is substantially lower than the assurance that would have been obtained had a reasonable assurance engagement been performed.

Accordingly, we have performed the following procedures in relation to the Statement:

- a) Read the Statement received from the management of Investment manager.
- b) Traced the book value of assets from the audited books of account of the Trust as at 31 March 2024 and other relevant records and documents maintained by the Trust, in the normal course of its business.
- c) Reviewed the Debenture Trust Deed to understand the nature of charge (viz. exclusive charge or pari-passu charge) on assets.
- d) Obtained Register of Charges filed by the REIT SPVs as per the requirements of the Companies Act, 2013 to confirm the disclosure of the secured assets.
- e) Obtained a confirmation provided by management of Sundew Properties Limited ("REIT SPV") for the book value of assets against which Market Linked Debentures Series 2 are mortgaged and traced to the book value of assets included in the Statement of security cover.
- f) Obtained a confirmation provided by management of Mindspace Business Parks Private Limited, Intime Properties Limited, Gigaplex Estate Private Limited and K. Raheja IT Park (Hyderabad) Limited ("REIT SPVs") for the book value of assets against which other Debt Securities are mortgaged and traced to the book value of assets included in Table II – Security cover on consolidated basis for the listed entity.
- g) Performed necessary inquiries with the management and obtained necessary representations.
- h) Tested the arithmetical accuracy of the information included in the Statement.
- i) Traced the fair value of the assets from the Valuation report issued by valuers provided to us by the Management on which we have placed reliance.
- j) Obtained the working prepared by the Management for compliance with the relevant ratios related to the Trust and REIT SPVs and recomputed the ratios.

The audited financial statements for the year ended 31 March 2024, have been audited by us, on which we have issued unmodified opinion vide our report dated 30th April 2024. Our audit of these financial statements was conducted in accordance with the Standard on Auditing("SAs") and other applicable authoritative pronouncements, issued by the Institute of Chartered Accountants of India ("ICAI"). This Standard requires that we plan and perform the audit to obtain reasonable assurance about whether the financial statements are free from material misstatement.

- 7. We conducted our examination and obtained the explanations in accordance with the Guidance Note on Reports or Certificates for Special Purposes issued by the ICAI. This Guidance Note requires that we comply with the ethical requirements of the Code of Ethics issued by the ICAI.
- 8. We have complied with the relevant applicable requirements of the Standard on Quality Control (SQC) 1, Quality Control for Firms that Perform Audits and Review Historical Financial Information, and Other Assurance and Related Services Engagements.

Conclusion

9. Based on the procedures performed as referred to in paragraph 6 above and according to the information, explanations and representation provided to us by the Management of the Investment Manager, nothing has come to our attention that causes us to believe that the details included in the Statement read with the notes related to the Trust have not been accurately extracted from audited books of account of the Trust and REIT SPVs for the year ended and as at 31 March 2024 and other relevant records and documents maintained by the Trust and REIT SPVs.

Restriction on Use and Distribution

10. This certificate is addressed and provided to the Board of Directors of the Investment Manager solely for the purpose of submission to the Stock exchanges/Debenture Trustee and should not be used by any other person or for any other purposes without our prior consent in writing. Accordingly, we do not accept or assume any liability or any duty of care for any other purpose or to any other person to whom this certificate is shown or into whose hands it may come without our prior consent in writing.

For **DELOITTE HASKINS & SELLS LLP**

Chartered Accountants (Firm's Registration No.117366W / W-100018)

Nilesh Digitally signed by Nilesh Vasant Shah
Vasant Shah Date: 2024.04.30
13:40:09 +05'30'

Nilesh Shah

Partner Membership No. 49660 UDIN: 24049660BKFROK1291

Place: Mumbai Date: 30 April 2024

Statement of Security Cover and Compliance Status of Financial Covenants for the year ended and as at 31 March 2024

a. The listed entity viz. Mindspace Business Parks REIT ("Mindspace REIT" / "REIT") through its manager K Raheja Corp Investment Managers LLP), ("Manager"), has vide its Executive Committee Meeting dated 9 March 2021, has issued the following listed debt securities:

ISIN	Private Placement/Public Issue	Secured/Unsecured	Sanctioned amount (Rs. in Million)
INE0CCU07041	Private Placement	Secured	3,750

b. Security Cover on Standalone basis for listed debt securities:

The financial information as at 31 March 2024 has been extracted from the audited books of account for the year ended 31 March 2024 and other records of the REIT and Sundew Properties Limited ("Sundew/ REIT SPV") (the "books of account and other records of REIT and Sundew").

Table I - Security cover on standalone basis for the listed entity

Cotumn A	Column B	Column C	Column D	Column E	Column F	Column G	Column H	Column I	Column J	Column K	Column L	Column M	Column N	Column O
		Exclusive Charge	Exclusive Charge	Pari- Passu Charge	Pari- Passu Charge	Pari- Passu Charge	Assets not offered as Security	Eliminati on (amount in negative)	(Total C to I)		Related to only	those items cove	red by this certificate	
Particulars	Description of asset for which this certificate relate	Debt for which this certificate being issued	Other Secured Debt	Debt for which this certifica te being issued	Assets shared by pari passu debt holder (includes debt for which this certificate is issued & other debt with pari-passu charge)	charge (excluding)		debt amount considere d more than once (due to exclusive plus pari passu charge)		Market Value for Assets charged on Exclusive basis	Carrying /book value for exclusive charge assets where market value is not ascertainable or applicable (For Eg. Bank Balance, DSRA market value is no applicable)	Market Value for Pari passu charge Assetsviii Relating to Column F	Carrying value/book value for pari passu charge assets where market value is not ascertainable or applicable (For Eg. Bank Balance, DSRA market value is not applicable)	Total Value(=K+L+M- N)
(Rs. In Million)		Book Value	Book Value	Yes/No	Book Value	Book Value								
ASSETS														
Property, Plant and Equipment/ Investment Property	NA	NA	NA	No	NA	NA		NA		NA	NA	NA	NA	
Capital Work-in- Progress	NA	NA	NA	No	NA	NA		NA		NA	NA	NA	NA	
Right of Use Assets	NA	NA	NA	No	NA	NA		NA	-	NA	NA	NA	NA	
Goodwill	NA	NA	NA	No	NA	NA	_9	NA NA		NA	NA	NA	NA	-
Intangible Assets	NA	NA	NA	No	NA	NA		NA		NA	NA	NA	NA	
Intangible Assets under Development	NA	NA	NA	No	NA	NA		NA		NA	NA	NA	NA	
Investment	NA	NA	NA	No	NA	NA	1,54,103	NA	1,54,103	NA	NA	NA	NA	-
Investment Property (Note 6, 7, 2 and 10)	Note 8	1,591	NA	No	NA	NA		(1.591)	1	10,270	NA	NA	NA	10,270
Investment Property under Construction (Note 10)	Note 8	10	NA	No	NA	NA		(10)		10,270	NA	NA	NA	10,27
Loans	NA	NA	NA	No	NA	NA	43,818	NA	43,818	NA	NA	NA	NA -	
Inventories	NA		NA	No	NA	NA		3		NA		NA	NA	
Trade Receivables (Note 4, 5 and 2)	Note 8	22	NA	No	NA	NA		(22)	-	NA	22	NA NA	NA	2
Cash and Cash Equivalents (Note 11)	NA	NA	NA	No	NA	NA	3.038	NA	3.038	NA	NA	NA	NA	
Bank Balances other than Cash and	NA	NA NA	NA	No	NA	NA		NA		NA	NA	NA	NA	1
Cash Equivalents (Note 11)									8					
Others (Note 9)	NA	NA	NA	No	NA	NA	952		952		NA	NA	NA	
Total	-	1,622		= ==		3	2,01,911	(1,622)	2,01,911	10,270	22	2 -		10,292
LIABILITIES														
Debt securities to which this certificate pertains (Note 1)	10 year G-Sec linked secured, listed, senior taxable, non-cumulative, rated, principal protected – market linked, redeemable, non-convertible debentures ("Market Linked Debentures / MLD Series 2")	3,750	NA	No	NA	NA	NA	(1)	3.749	NA	NA	NA	NA	
Other debt sharing pari-passu charge withabove debt	NA		NA	No	NA	NA	NA	NA	-	NA	NA	NA	NA	
Other Debt (Note 3 and 10A)	NA		29,541		NA	4.986	1.446	1	30,987		NA	NA	NA	
Subordinated debt	NA NA	1 1	NA	No	NA	NA NA	NA	NA NA	30,507		NA NA	NA	NA	
Borrowings	NA NA	1	NA	No	NA	NA NA	NA	NA		NA	NA	NA	NA	
Bank	NA	not to be filled	NA	No	NA	NA NA	NA	NA	1	NA.	NA	NA	NA	
Debt Securities	NA NA	† 1	NA	No	NA	NA NA	NA	NA		NA	NA	NA	NA	
Others	NA NA	1 1	NA	No	NA	NA NA	NA	NA			NA NA	NA	NA	
Trade payables	NA	1 1	NA	No	NA	NA	15		15		NA	NA	NA	
Lease Liabilities	NA NA		NA	No	NA	NA NA	NA	NA		NA	NA	NA	NA	
Provisions	NA	1 1	NA	No	NA	NA	NA	NA		NA	NA	NA	NA	
Accrued Interest on Debt	NA	791	5	No	NA	9	34		830		NA NA	NA	NA	
Others	NA NA	NA I	NA	No	NA	NA I	62		62		NA NA	NA	NA	
Total	17.	4,541	29,546			4,995	1,557		35,643					-
Cover on Book Value		0.36	27,540		NA NA	1,75	1,007	(40)1)	55,045					
Cover on Market Value (Note 7)		2.27			NA.								1	
		Exclusive Security Cover Ratio			Pari-Passu Security Cover Ratio									

Note 1: Ind AS adjustment amounting to Rs. 1 million is disclosed in Column 1 to reconcile the balance of MLD with financial statements.

Note 2: For the purpose of the preparation of the table above, we have considered book value of assets Secured which are in the books of Sundew Properties Limited (Subsidiary/ REIT SPV). We have eliminated the same through column I to reconcile with financials

Note 3: Other debts are secured against assets of other REIT SPVs which are disclosed in Table II - Security cover on consolidated basis.

Note 4: While determining outstanding receivables as on 31 March 2024, the balances considered are net of advances. if any Also, common area maintenance charges and other utility charges payable by the tenant with respect to the maintenance of the Mortgaged Properties are included.

Note 5: The above receivables are with respect to the mortgaged properties only. Fair value of receivable approximates its carrying value.

Note 6: Book value of Investment Property is written down value of the secured asset. The common cost which is not identifiable against secured asset is not allocated (including cost of Power Assets). Further, Ind AS adjustment are not considered on secured assets.

Note 7: Market value of secured assets has been calculated as per the requirement of the Debenture Trust Deed

Note 8: First and exclusive charge being created by way of equitable mortgage on the aggregate leasable area of approximately 13.71.442 Sq. Ft. or thereabouts in building no. 12A and Units of Building no. 12A and approx. 1.02.302 sq. ft. in building no. 12A and approx. 1.02.302 sq. ft. in building no. 12B) together with the proportionate undivided right, title and interest in the notionally demarcated land admeasuring approximately 29.842 sq. mtrs on which the said two building no. 12B, out of all those pieces and parcels of larger land that are situated. Iving and being in Madhapur Village, Serilingampally Mandal. Ranga Reddy District, Hyderabad (Sundew Properties Limited)

Note 9: Assets which are not identifiable at the building level but are mortgaged against the debt/borrowing have not been bifurcated/ disclosed separately

Note 10. The market value of the security has been considered based on the valuation reports issued by an independent valuer as at 31 March 2024

Note 10A: other debt includes commercial paper issued during Q3 FY 2023-2024.

Note 11. The monies lying to the credit of Escrow account as set out under the Mortgage Documents is excluded for computing Security cover in the above table.







Statement of Security Cover and Compliance Status of Financial Covenants for the year ended and as at 31 March 2024

b. Security Cover on Consolidated basis for listed debt securities:

Table II - Security cover on Consolidated basis for the listed entity

Column A	Column B	Column C	Column D	Column E	Column F	Column G	Column H	Column 1	Column J	Column K	Column L	Column M	Column N	Column O
		Exclusive Charge	Exclusive Charge	Pari- Passu Charge	Pari-Passu Charge	Pari- Passu Charge	Assets not offered as Security	Eliminati on (amount in negative)	(Total C to I)		Related to on	ly those items covered	by this certificate	
Particulars	Description of asset for which this certificate relate	Debt for which this certificate being issued	Other Secured Debt	Debt for which this certifica te being issued	Assets shared by pari passu debt holder (includes debt for which this certificate is issued & other debt with pari-passu charge)	Other assets on which there is pari- Passu charge (excluding items covered in column F)		debt amount considere d more than once (due to exclusive plus pari passu charge)		Market Value for Assets charged on Exclusive basis	Carrying /book value for exclusive charge assets where market value is not ascertainable or applicable (For Eg. Bank Balance, DSRA market value is not applicable)	Market Value for Pari passu charge Assetsviii Relating to Column F	Carrying value/book value for pari passu charge assets where market value is not ascertainable or applicable (For Eg Bank Balance, DSRA market value is not applicable)	Total Value(=K+L+M+
(Rs. In Million)		Book Value	Book Value	Yes/ No	Book Value	Book Value					2 - A			
ASSETS			100											
Property, Plant and Equipment/ Investment Property	NA.	NA NA	NA	No	NA	NA		NA.	-	NA	NA	NA	NA	-
Capital Work-in-Progress	NA NA	NA NA	NA	No	NA	NA	- 4	141	-	NA	NA	NA	NA	-
Right of Use Assets Goodwill	NA NA	NA NA	NA NA	No No	NA NA	NA NA		11//	-	NA	NA	NA	NA	-
Intangible Assets	NA NA	NA NA	NA NA	No No	NA NA	NA NA		NA NA	-	NA	NA NA	NA NA	NA	-
Intangible Assets under Development	NA NA	NA NA	NA NA	No	NA NA	NA NA		13/3	-	NA NA	NA NA	NA NA	NA	
Investment	NA NA	NA NA	NA NA	No	NA NA	NA NA	1.54.102	NA NA	1.54.102	NA.	NA NA	NA NA	NA NA	
Investment Property (Note 6, 7, 2 and 8)	NA Note 11	NA 15,311	NA NA				1,54,103		1,54,103	NA	NA NA	NA NA	NA	-
Investment Property under Construction	Note 11	390	NA NA	No No	1,476		*	110,1017			NA	NA	NA	76,636
Finance Lease	Note II	579	NA NA	No	NA 82	NA NA		(472)	-	76,636	NA NA	NA.	NA NA	10,030
Loans	NA NA	NA NA	NA NA	No	NA NA	NA NA	43.818		43.818	NA	NA NA	NA NA	NA NA	
Inventories	Note 11	1014	NA NA	No	NA NA	NA NA	45,616	10/4	43,010	NA NA	IVA	- 200	NA NA	1
Trade Receivables (Note 4, 5 and 2)	Note 11	120	NA	No	NA NA	NA NA				NA NA	120		NA.	120
Cash and Cash Equivalents (Note 9)	NA NA	NA NA	NA.	No	NA NA	NA NA	3,038		3.038		NA 120	NA NA	NA NA	120
Bank Balances other than Cash and							5,058		3.030					
Cash Equivalents (Note 9)	NA NA	NA NA	NA	No	NA	NA NA		NA)	-	NA	NA NA	NA	NA	
Others (Note 3)	NA NA	NA NA	NA	No	NA NA	NA	952	NA	952	NA	NA	NA	NA	
Total		16,399			1,558		2.01.911			76,636	120		1100	76,756
LIABILITIES								(67,60.7)	2.01,011	70,000	120			10,100
Debt securities to which this certificate pertains (Note 1)	Note 11	33.400	NA	No	NA	NA	NA	(110)	33.290	NA	NA	NA	NA	1
Other debt sharing pari-passu charge with	NA NA	35,400	NA NA	Yes	7,258		NA	(7,258)						
Other Debt	NA NA	<u> </u>								NA	NA	NA	NA	
Subordinated debt	NA NA		NA NA	No	NA NA	NA	1,446		1,446		NA	NA	NA	-
Borrowings	NA NA		NA NA	No No	NA NA	NA NA	NA NA	NA NA	-	NA NA	NA NA	NA	NA	
Bank	NA NA	not to be filled	NA NA	No	NA NA	NA NA	NA.	NA NA	-			NA	NA	
Debt Securities	NA NA		NA NA	No	NA NA					NA NA	NA NA	NΛ	NA NA	
Others	NA NA		NA NA	No	NA NA	NA NA	NA NA	NA NA		NA NA	NA NA	NA NA	NA NA	-
Trade payables	NA NA		NA NA	No	NA NA	NA NA	NA 15		15	NA NA	NA NA	NA NA	NA NA	-
Lease Liabilities	NA NA		NA NA	No	NA NA	NA NA	NA IS	NA NA	- 13	NA NA	NA NA	NA NA	NA NA	1
Provisions	NA NA	_	NA NA	No	NA NA	NA NA	NA NA	NA NA		NA NA	NA NA	NA NA	NA NA	1
Accrued Interest on Debt	NA NA	796	NA.	No	0	NA NA	34		830		NA NA	NA NA	NA NA	1
Others	NA NA	NA NA	NA	No	NA NA	NA NA	62		62		NA NA	NA NA	NA NA	
Total		34,196			7.267		1,557		35.643		IVA	INA	IVA	
Cover on Book Value		0.48			0.21		1,001	(1.377)	33,043			/-		
Cover on Market Value (Note 7 and 11)		2 24			Note 7									
		Exclusive Security Cover Ratio			Pari-Passu Security Cover Ratio									

Note 1: Ind AS adjustment amounting to Rs 110 million is disclosed in Column I to reconcile the balance of NCDs/MLDs/GBs with financial statements

Note 2. For the purpose of the preparation of the table above, we have considered book value of assets Secured which are in the books of REIT SPVs. We have eliminated the same through column I to reconcile with financials

Note 3: Assets which are not identifiable at the building level but are mortgaged against the debt/borrowing have not been bifurcated/ disclosed separately

Note 4: While determining outstanding receivables as on 31 March 2024, the balances considered are net of advances, if any. Also, common area maintenance charges and other utility charges payable by the tenant with respect to the maintenance of the Mortgaged Properties are included.

Note 5: The above receivables are with respect to the mortgaged properties only. Fair value of receivable approximates its carrying value.

Note 6: Book value of Investment Property is written down value of the secured asset is not allocated (including cost of Power Assets). Further, Ind AS adjustment are not considered on secured assets. Note 7: Market value of Identified Secured Assets as defined in the Debenture Trust Deed has been considered for the purpose of calculation of security cover in connection with exclusive and Pari passu charge of Non-Convertible Debenture Series 3

Note 8: The market value of the security has been considered based on the valuation reports issued by an independent valuer for the value as at 31 March 2024 except for NCD 6 and NCD 8 where valuation date is 1 April 2024 and 31 January 2024 respectively

Note 9 The monies lying to the credit of Escrow account as set out under the Mortgage Documents is excluded for computing Security cover in the above table

Note 10. There are other borrowings in the books of REIT SPV which are sharing the same Pari Passu secured assets and Hence amount of such other debts has been disclosed and then eliminated from column I to reconcile with financials Note 10A other debt includes commercial paper issued during Q3 FY 2023-2024





Mindspace Business Parks REIT
Statement of Security Cover and Compliance Status of Financial Covenants for the year ended and as at 31 March 2024
Note 11: Summary of all the debts, security, book value and Market value.

(Rs. in Million)

(Rs. In Million)												
Name of Debt (NCDs/MLDs)	Security	Debt at Face value excluding Ind AS impact	Accrued Interest	Investment Property	Investment Property under Construction	Finance Lease	Trade Receivables	Inventory	Total	Market Value	Ra Book Value	Market Value
10 year G-Sec linked secured, listed, senior, taxable, non- cumulative, rated, principal protected – market linked, redeemable, non-convertible debentures ("Market Linked Debentures / MLD Series 2") *	First and exclusive charge being created by way of equitable mortgage on the aggregate leasable area of approximately 13,71,442 Sq. Ft. or thereabouts in buildings no. 12A and Units of Building 12B of Madhapur, Hyderabad (approx. 12,69,140 sq. ft. in building no. 12A and approx. 1,02,302 sq. ft in building no. 12B) together with the proportionate undivided right, title and interest in the notionally demarcated land admeasuring approximately 29,842 sq. mits on which the said two building no. 12A and 12B, out of all those pieces and parcels of larger land that are situated, lying and being in Madhapur Village, Serilingampally Mandal, Ranga Reddy District, Hyderabad ("Mortgaged Properties"), for MLD Series 2 (Sundew Properties Limited).		791	1,591	10	*	22	•	1,622	10,270	0.36	2.27
Secured, listed, senior, taxable, non-cumulative, rated, redeemable non-convertible debentures (NCD Series 2)	a) First and exclusive charge being registered by way of simple mortgage (including receivables arising therefrom) on the aggregate leasable area of approximately 151,460 Sq. Ft or thereabouts in building no. 4 of Commerzone Yerawada together with the proportionate undivided right, title and interest in the notionally demarcated land admeasuring approximately 9,561 sq mitrs on which the said building, out of all those pieces and parcels of larger land that are situated, lying and being in Village Yerawada, Taluka Haveli, District Pune ("Mortgaged Properties") of NCD Series 2 (Mindspace Business Park Private Limited)	750	•	325	(*)	21	3		348	1,911	0.46	2.55
Secured, listed, senior, taxable, non-cumulative, rated, redeemable non-convertible debentures (NCD Series 3) (Note 10)	a) First and exclusive charge being registered by way of simple mortgage on the carpet area of approximately 5,52,974 Sq. Ft. (save and except entire 2nd floor admeasuring 11,883 Sq. Ft. carpet area in building no. 2) (the building no. 2) situated on the Mortgage land along with proportionate covered and open parking spaces, in Building 2 together with all the beneficial rights, title and interest of the Assets SPV in appurtenant to Building 2 and all erections. The Building 2 is situated on a portion of the Mortgage Land admeasuring 8.04 Hectares, which portion is notified as a Special Economic Zone & first and exclusive charge being registered by way of simple mortgage on the identified units with aggregating to carpet area of approximately 4,61,527 Sq. Ft. (identified units of building no. 3) situated on the Mortgage land along with proportionate covered and open parking			4,135	3	*	7	747	4,146	11,081	0.83	2.22
	spaces, in Building 3 together with all the beneficial rights, title and interest of the Assets SPV in appurtenant to Building 3 and all erections ("Mortgaged Properties") of NCD Series 3 as further detailed in transaction documents. A first ranking pari passu charge by way of a simple mortgage over the Mortgaged Land as further detailed in transaction documents. (Gigaplex Estate Private Limited)	7,258	9	1,476	82	:	Ş	3=0	1,558	Note 7	0 21	Note 7
Secured, listed, senior, taxable, non-cumulative, rated, redeemable non-convertible debentures (NCD Series 4)	a) First ranking sole and exclusive security interest by way of an equitable mortgage on carpet area of approximately 779,466 so ft in building 12 D (identified units in building) along with the common areas, usage and access rights appurtenant to the units mortgaged in Building 12D as mentioned in the trust deet, situated on a notionally demarcated land admeasuring approximately 17414.77 square metres (equivalent to 4.30 acres), forming part of a portion of land admeasuring 14.02 hectares equivalent to 34.64 acres or thereabout declared as 'Special Economic Zone' land from and out of the larger piece of land bearing Survey no 64(part), lying, being and situated at Madhapur Village, Serilingampally Mandal, Ranga Reddy District, Hyderabad (Sundew Properties Limited)	5,000	1.	3,305	T	335	5		3,645	12,846	0 73	2 57
Secured, listed, rated, secured, non-cumulative, taxable, transferable, redeemable non-convertible debentures ("Mindspace REIT Green Bond I") *	First and exclusive charge registered by way of equitable mortgage (including receivables arising therefrom) on the augustate teasable area of approximately 1 067 million square feet or thereabouts in buildings no 5B and 9 of Mindspace Madhapur under SPV Intime Properties Limited (approx 245,977 sq ft in building no 5B and approx 821,717 building no 9) together with the proportionate undivided right, title and interest in (i) the notionally demarcated land admeasuring approximately 7,169 90 square metres (equivalent to 1 7717 acres) on which Building 5B is situated and (ii) the notionally demarcated land admeasuring approximately 16,871 82 square metres (equivalent to 4 17 acres) on which Building 9 is situated		i	1.048	174		25	-	1,247	11,996	0.23	2 19
Secured, listed, rated, non-cumulative, taxable, transferable, redeemable non-convertible debentures (NCD Series 6)	a) first ranking sole and exclusive security interest, by way of a registered simple mortgage on identified units in buildings 6, 7 and 8 of Commerzone Yerwada adding to a cumulative carpet area of approximately 0.7msf across these 3 buildings at Commerzone Yerwada, Pune along with the common areas, usage and access rights appurtenant to the units mortgaged in Buildings 6, 7 and 8 as mentioned in the trust deed, situated on a notionally demarcated land admeasuring approximately 26,162 square metres, forming part of a portion of land larger land admeasuring 1,03,919 square metres (after deducting 21 square metres for road from total extent of 1,03,940 square metres) at Village Yerwada, Taluka Haveli, District Pune and within the limits of Pune Municipal Corporation.	1	1	2,373	11	48	13	9	2,446	10,917	0 49	2.19
Secured, listed, rated, non-cumulative, taxable, transferable, redeemable non-convertible debentures (NCD Series 7)	first ranking sole and exclusive security interest, by way of an equitable mortgage on identified units in buildings 2A, 2B and 10 of Mindspace Madhapur adding to a cumulative carpet area of approximately 0.73 msf across these 3 buildings in buildings 2A, 2B and 10 as mentioned in the trust deed, situated on a notionally demarcated land admeasuring approximately 36,258 square metres, being and situated at Mindspace Madhapur, Madhapur Village, Serilingampally Mandal, Ranga Reddy District, Hyderabad		1	865	192		42	18	1,099	11,382	0 22	2 28
Secured, listed, rated, non-cumulative, taxable, transferable, redeemable non-convertible debentures (NCD Series 8)	first ranking sole and exclusive security interest, by way of an equitable mortgage on identified units in buildings 1, 4, 5 and Amenity building of Commerzone Yerwada adding to a cumulative leasable area of approximately 0.55 msf and carpet area of c.0.43 msf across these 4 buildings in buildings as mentioned in the trust deed, situated on a notionally demarcated land admeasuring approximately 27,826 square metres, being and situated at Village Yerawada, Taluka Haveli, District Pune and within the limits of Pune Municipal Corporation, and bounded as follows		1	1,669	3	176	2	~	1,847	6,233	0.54	1 83
		40,658	805	16,787	472	579	120		17,958	76,636	0.69	2.24

 $^{^{}ullet}$ This certificate is issued for the MLD 2 and accordingly Security cover ratio for MLD 2 is 2.27







Statement of Security Cover and Compliance Status of Financial Covenants for the year ended and as at 31 March 2024

c) Compliance of all the covenants of the issue in respect of listed debt securities of the Trust

We have examined the compliances made by the listed entity in respect of the covenants of the issue of the listed debt securities (MLD's) and certify that the such covenants of the issue have been complied by the entity. Compliance with other financial covenant as per debenture trustee deed are disclosed below:

i. Other covenants at Mindspace Business Parks REIT (the "REIT") Consolidated level

Particulars	Rs. in million
Gross Debt to Net Operating Income (NOI)	RS. III IIIIIIIIII
Gross Debt (A) [Refer Note 3 & 5]	70.410
Net Operating Income for the year ended 31 March 2024 (B) [Refer Note 1 & 2]	70,618
Gross Debt / Net Operating Income (A)/(B)	19,181
Maximum Gross Debt to NOI as per Debenture Trust Deed for the aforesaid debentures	3.68
per section of the section the anoresand penetures	5.00
Loan to Value Ratio	
Gross Debt	70.010
Less: Cash & Cash Equivalents	70,618
Loan (C)	3,250
Value of asset (D) [Refer Note 6]	67,368
Loan to Value Ratio (C)/(D)	3,12,048
	22%
Maximum Loan to Value ratio as per Debenture Trust Deed for the aforesaid debentures	49%

ii. Other covenants at Sundew Properties Ltd., Asset Special Purpose Vehicle (SPV) level

Particulars	Rs. in million
Gross Debt to Net Operating Income (NOI)	Tiss in minus
Gross Debt (A) [Refer Note 4 & 5]	1661
Net Operating Income for the year ended 31 March 2024 (B) [Refer Note 1 & 2]	15,644
Gross Debt / Net Operating Income (A)/(B)	4,638
Maximum Gross Debt to NOI as per Debenture Trust Deed for the aforesaid debentures	3,37 5,00
Loan to Value Ratio	
Gross Debt	15,644
Add. Debt from Mindspace Business Parks REIT and its subsidiaries	
Less Cash & Cash Equivalents	1,059
Lone (C)	16,696
Value of asset (D) [Refer Note 7]	
Loan to Value Ratio (C)/(D)	63,634
Maximum Loan to Value ratio as per Debenture Trust Deed for the aforesaid debentures	26%
as per becenture trust beed for the atoresaid depentures	49%

- 1 Net operating income is determined on the basis of revenues from operation less direct operating expenses which includes maintenance services expense, property tax, insurance expense, cost of materials sold and cost of power purchased, if any
- 2 Net operating income is for the year from 1 April 2023 to 31 March 2021

Prenti N church

- 3 Gross debt for Asset SPV is external financial indebtedness availed including interest on the basis of its consolidated financial statements
 4 Gross debt for Asset SPV is external financial indebtedness availed including interest on the basis of its standalone financial statements
 5 Gross Debt includes amortization charges recorded as per Ind-AS in the financial statements
- 6 Value of asset at consolidated level for the purpose of this calculation is fair value of investment properties, investment properties under construction and fair value of Camplus

KINS

7 Value of asset at Asset SPV level for the purpose of this calculation is fair value of investment properties and investment properties under construction

For and on behalf of K Raheja Corp Investment Managers Private Limited (Formerly known as K Raheja Corp Investment Managers LLP)

(acting as Manager of Mindspace Business Parks REIT)

Preeti Chheda Chief Financial Officer 30 April 2024

Chartered Accountants Lotus Corporate Park 1st Floor, Wing A- G CTS No.185/A, Jay Coach Off Western Express Highway Goregaon (East) Mumbai - 400 063 Maharashtra, India

Tel: +91 22 6245 1000 Fax: +91 22 6245 1001

REF: NVS/2023-24/058

Independent Auditor's Certificate on "Statement of Security Cover and Compliance Status of Financial Covenants" ("the Statement") in respect of Non-Convertible Debentures Series 2 of the Trust for the year ended and as at 31 March 2024

To,

The Board of Directors,

K. Raheja Corp Investment Managers Private Limited (formerly known as K Raheja Corp Investment Managers LLP) (The "Investment Manager")

(Acting in capacity as the Investment Manager of Mindspace Business Parks REIT)

Plot No. C -30, Block 'G',

Opp. SIDBI, Bandra Kurla Complex,

Bandra (East), Mumbai 400051

- 1. This certificate is issued in accordance with the terms of our engagement letter dated 18 July 2023.
- 2. We, Deloitte Haskins & Sells LLP, Chartered Accountants, the Statutory Auditors of Mindspace Business Parks REIT ("the Trust"/ "REIT"), have been requested by the Management of the Trust to certify the Statement in respect of Non-Convertible Debentures Series 2 of the Trust for the year ended and as at 31 March 2024.

The Statement is prepared by the Management of Investment Manager from the audited books of account and other relevant records and documents maintained by the Trust and its subsidiaries (REIT SPVs) as at 31 December 2023 pursuant to requirements of Circular no. SEBI / HO / MIRSD / MIRSD _ CRADT / CIR / P / 2022 / 67 dated May 19, 2022 issued by Securities and Exchange Board of India in terms of Regulation 54 read with Regulation 56(1)(d) of Securities and Exchange Board of India (Listing Obligations and Disclosure Requirements) Regulations, 2015 and Regulation 15(1)(t) of Securities and Exchange Board of India (Debenture Trustees) Regulations, 1993 (hereinafter referred together as "the SEBI Regulations"), as amended, for the purpose of submission to IDBI Trusteeship Services Limited, Debenture Trustee of the above mentioned Non-Convertible Debentures Series 2 (hereinafter referred to as "the Debenture Trustee")/Stock exchanges. The responsibility for compiling the information contained in the Statement is of the Management of the Investment Manager and the same is initialed by us for identification purposes only.

Management's Responsibility

- 3. The preparation of the Statement is the responsibility of the Management of the Investment Manager, including the preparation and maintenance of all accounting and other relevant supporting records and documents. This responsibility includes collecting, collating, validating data and design, implementation and maintenance of internal control relevant to the preparation and presentation of the Statement and applying an appropriate basis of preparation; and making estimates that are reasonable in the circumstances. The management is solely and entirely responsible for determining the fair value of the assets included in the statement.
- 4. The Management of the Investment Manager is also responsible for ensuring that the Trust complies with all the relevant requirements of the SEBI Regulations and Debenture Trust Deed for providing all relevant information to the Debenture Trustees and for complying with all the covenants as prescribed in the Debenture Trust Deed.

Auditor's Responsibility

- 5. Pursuant to the requirements of Circular no. SEBI / HO / MIRSD / MIRSD _ CRADT / CIR / P / 2022 / 67 dated May 19, 2022 issued by Securities and Exchange Board of India, our responsibility for the purpose of this certificate is to provide a limited assurance on whether the details included in the Statement related to the Trust in respect of the Non-Convertible Debentures Series 2 for the year ended and as at 31 March 2024 have been accurately extracted from the audited books of account and other relevant records and documents maintained by the Trust and REIT SPVs . This did not include the evaluation of adherence by the Trust and REIT SPVs with all the applicable guidelines of the SEBI Regulations.
- 6. The engagement involves performing procedures to obtain sufficient appropriate evidence to provide limited assurance on the Statement as mentioned in paragraph 5 above. The procedures performed vary in nature and timing from, and are less in extent than for, a reasonable assurance engagement. Consequently, the level of assurance obtained in a limited assurance engagement is substantially lower than the assurance that would have been obtained had a reasonable assurance engagement been performed.

Accordingly, we have performed the following procedures in relation to verification of the Statement:

- a) Read the Statement received from the management of Investment manager.
- b) Traced the book value of assets from the audited books of account of the Trust as at 31 March 2024 and other relevant records and documents maintained by the Trust, in the normal course of its business.

- c) Reviewed the Debenture Trust Deed to understand the nature of charge (viz. exclusive charge or pari-passu charge) on assets.
- d) Obtained Register of Charges filed by the REIT SPVs as per the requirements of the Companies Act, 2013 to confirm the disclosure of the secured assets.
- e) Obtained a confirmation provided by management of Mindspace Business Parks Private Limited ("REIT SPV") for the book value of assets against which Non-Convertible Debentures Series 2 are mortgaged and traced to the book value of assets included in the Statement of security cover.
- f) Obtained a confirmation provided by management of Sundew Properties Limited, Intime Properties Limited, Gigaplex Estate Private Limited and K. Raheja IT Park (Hyderabad) Limited ("REIT SPVs") for the book value of assets against which other Debt Securities are mortgaged and traced to the book value of assets included in Table II – Security cover on consolidated basis for the listed entity.
- g) Performed necessary inquiries with the management and obtained necessary representations.
- h) Tested the arithmetical accuracy of the information included in the Statement.
- i) Traced the fair value of the assets from the Valuation report issued by valuers provided to us by the Management on which we have placed reliance.
- j) Obtained the working prepared by the Management for compliance with the relevant ratios related to the Trust and REIT SPVs and recomputed the ratios.

The audited financial statements for the year ended 31 March 2024, have been audited by us, on which we have issued unmodified opinion vide our report dated 30 April 2024. Our audit of these financial statements was conducted in accordance with the Standard on Auditing("SAs") and other applicable authoritative pronouncements, issued by the Institute of Chartered Accountants of India ("ICAI"). This Standard requires that we plan and perform the audit to obtain reasonable assurance about whether the financial statements are free from material misstatement.

- 7. We conducted our examination and obtained the explanations in accordance with the Guidance Note on Reports or Certificates for Special Purposes issued by the ICAI. This Guidance Note requires that we comply with the ethical requirements of the Code of Ethics issued by the ICAI.
- 8. We have complied with the relevant applicable requirements of the Standard on Quality Control (SQC) 1, Quality Control for Firms that Perform Audits and Review Historical Financial Information, and Other Assurance and Related Services Engagements.

Conclusion

9. Based on the procedures performed as referred to in paragraph 6 above and according to the information, explanations and representation provided to us by the Management of the Investment Manager, nothing has come to our attention that causes us to believe that the details included in the Statement read with the notes related to the Trust have not been accurately extracted from audited books of account of the Trust and REIT SPVs for the year ended and as at 31 March 2024 and other relevant records and documents maintained by the Trust and REIT SPVs.

Restriction on Use and Distribution

10. This certificate is addressed and provided to the Board of Directors of the Investment Manager solely for the purpose of submission to the Stock exchanges/Debenture Trustee and should not be used by any other person or for any other purposes without our prior consent in writing. Accordingly, we do not accept or assume any liability or any duty of care for any other purpose or to any other person to whom this certificate is shown or into whose hands it may come without our prior consent in writing.

For **DELOITTE HASKINS & SELLS LLP**

Chartered Accountants (Firm's Registration No.117366W / W-100018)

Nilesh Digitally signed by Nilesh Vasant Shah Date: 2024.04.30 13:41:16 +05'30'

Nilesh Shah

Partner Membership No. 49660 UDIN: 24049660BKFRQL6065

Place: Mumbai Date: 30 April 2024

Statement of Security Cover and Compliance Status of Financial Covenants for the year ended and as at 31 March 2024

a. The listed entity viz. Mindspace Business Parks REIT ("Mindspace REIT" / "REIT") through its manager K Raheja Corp Investment Managers LLP), ("Manager"), has vide its Executive Committee Meeting dated 9 March 2021, has issued the following listed debt securities:

ISIN	Private Placement/Public Issue	Secured/ Unsecured	Sanctioned amount (Rs. in Million)
INE0CCU07033	Private Placement	Secured	750

b. Security Cover for listed debt securities at Standalone level:

The financial information as at 31 March 2024 has been extracted from the audited books of account for the year ended 31 March 2024 and other records of the REIT and Mindspace Business Parks Private Limited ("MBPPL/REIT SPV") (the "books of account and other records of REIT and MBPPL").

Column A	Column B	Column C	Column D	Column E	Column F	Column G	Column H	Column I	Column J	Column K	Column L	Column M	Column N	Column O
		Exclusive Charge	Exclusive Charge	Pari-Passu Charge	Pari- Passu Charge	Pari- Passu Charge	Assets not offered as Security	Eliminati on (amount in negative)	(Total C to I)		Related to only	those items covere	d by this certificate	
Particulars	Description of asset for which this certificate relate	Debt for which this certificate being issued	Other Secured Debt	Debt for which this certifica te being issued	Assets shared by pari passu debt holder (includes debt for which this certificate in issued & other debt with pari- passu charge)	Other assets on which there is pari- Passu charge (excluding items covered in column F)		debt amount considere d more than once (due to exclusive plus pari passu charge)		Market Value for Assets charged on Exclusive basis	Carrying /book value for exclusive charge assets where market value is not ascertainable or applicable (For Eg. Bank Balance, DSRA market value is not applicable)	Market Value for Pari passu charge Assetsviii Relating to Column F	Carrying value/book value for pari passu charge assets where market value is not ascertainable or applicable (For Eg. Bank Balance, DSRA market value is not applicable)	
(Rs. in Million)		Book Value	Book Vatue	Yes/No	Book Value	Book Value								
ASSETS					200m Value	and take								
Property, Plant and Equipment/ Investment Property	NA	NA	NA	No	NA	NA		NA		NA	NA	NA	NA	
Capital Work-in- Progress	NA NA	NA	NA	No	NA	NA NA		NA		NA NA	NA NA	NA NA	NA NA	
Right of Use Assets	NA	NA	NA	No	NA	NA I		NA NA		NA NA	NA NA	NA NA	NA NA	
Goodwill	NA	NA	NA	No	NA	NA NA		NA NA	-	NA NA	NA NA	NA NA	NA NA	
Intangible Assets	NA	NA	NA	No	NA	NA		NA		NA NA	NA NA	NA NA	NA NA	
Intangible Assets under Development	NA	NA	NA	No	NA	NA	,•0	NA		NA NA	NA NA	NA NA	NA NA	
Investment	NA	NA	NA	No	NA	NA	1,54,103		1,54,103	NA	NA NA	NA NA	NA NA	1
Investment Property (Note 6, 7, 2 and 10)	Note 8	325	NA	No	NA	NA		(325)		1,71	NA NA	NA NA	NA NA	
Investment Property under Construction (Note 10)	Note 8		NA	No	NA	NA	160	(020	-	1,911	NA NA	NA NA	NA NA	1.91
Finance lease	Note 8	21	NA	No	NA	NA		(21)		1,000	NA NA	NA	NA NA	1
Loans	NA NA	NA	NA	No	NA	NA	43.818		43.818	NA	NA NA	NA	NA NA	
Inventories (Note 4, 5 and 8)	Note 8		NA	No	NA	NA	-		-	NA	NA	NA	NA NA	
Trade Receivables (Note 4, 5 and 8)	NA	3	NA	No	NA	NA		(3)	30	NA	3	NA	NA.	
Cash and Cash Equivalents (Note 11)	NA	NA	NA	No	NA	NA	3.038	NA	3.038		NA	NA	NA NA	
Bank Balances other than Cash and Cash Equivalents (Note 11)	NA	NA	NA	No	NA	NA	(#)	NA	;-	NA	NA	NA	NA	
Others	NA	NA	NA	No	NA	NA	952	NA	952	NA	NA	NA	NA	
Total		347	*		1)		2,01,911	(347)		1.911				1.91
LIABILITIES														100
Debt securities to which this certificate pertains (Note 1)	Secured listed, senior, taxable, non- cumulative, rated, redeemable non- convertible debentures (NCD Series 2)	750	NA	No	NA	NA	NA		750	NA	NA	NA	NA	
Other debt sharing pari-passu charge withabove debt	NA		NA	No	NA	NA	NA	NA		NA	NA	NA	NA	
Other Debt (Note 2 and 10A)	NA		32,540	No	NA	4,986	1.446		33,986	NA	NA NA	NA NA	NA NA	
Subordinated debt	NA		NA	No	NA	NA NA	NA	NA NA	55,700	NA	NA NA	NA NA	NA NA	
Borrowings (Note 3)	NA]	NA	No	NA	NA	NA	NA		NA	NA NA	NA NA	NA NA	
Bank	NA	not to be filled	NA	No	NA	NA	NA	NA		NA	NA NA	NA NA	NA NA	!
Deht Securities	NA] 1	NA	No	NA	NA	NA	NA		NA	NA NA	NA NA	NA NA	1
Others	NA] [NA	No	NA	NA	NA	NA		NA	NA NA	NA	NA NA	
Trade payables	NA		NA	No	NA	NA	15		15		NA NA	NA NA	NA NA	
Lease Liabilities	NA		NA	No	NA	NA	NA	NA	1	NA	NA	NA	NA NA	
Provisions	NA		NA	No	NA	NA	NA	NA		NA	NA NA	NA	NA NA	
Accrued Interest on Debt	NA		796	No	NA	9	34	(9)	830			1.41	101	
Others	NA	NA	NA	No	NA	NA	62	NA	62	NA	NA	NA	NA	1 5
Total		750	33,336	-		4,995	1,557							
Cover on Book Value		0.46			NA				25,010					
Cover on Market Value (Note 7)		2.55			NA									
		Exclusive Security Cover Ratio			Pari-Passu Security Cover Ratio									

Note 1: Value of NCD excludes Ind AS adjustment of Rs Nil, which is eliminated to ensure liability is reconciled with balance sheet

Note 2: For the purpose of the preparation of the table above, we have considered book value of assets Secured which are in the books of Mindspace Business Park Private Limited (Subsidiary/ REIT SPV). We have eliminated the same through column I to reconcile with financials.

Note 3: Other debts are secured against assets of other REIT SPVs which are disclosed in Table II - Security cover on consolidated basis.

Note 4: While determining outstanding receivables as on 31 March 2024, the balances considered are net of advances, if any, Also, common area maintenance charges and other utility charges payable by the tenant with respect to the maintenance of the Mortgaged Properties are included.

Note 5: The above receivables are with respect to the mortgaged properties only. Fair value of receivable approximates its carrying value.

Note 6: Book value of Investment Property is written down value of the secured asset. The common cost which is not identifiable against secured asset is not allocated (including cost of Power Assets). Further, Ind AS adjustment are not considered on secured assets.

Note 7: Market value of secured assets has been calculated as per the requirement of the Debenture Trust Deed

Note 8: First and exclusive charge being registered by way of simple mortgage (including receivables arising therefrom) on the aggregate leasable area of approximately 151.460 Sq. Ft. or thereabouts in building no. 4 of Commerzone Yerawada together with the proportionate undivided right, title and interest in the notionally demarcated land admeasuring approximately 9.561 sq. mtrs. on which the said building, out of all those pieces and parcels of larger land that are situated, lying and being in Village Yerawada. Taluka Haveli. District Pune (Mindspace Business Park Private Limited)

Note 9 Assets which are not identifiable at the building level but are mortgaged against the debt/borrowing have not been bifurcated/disclosed separately

Note 10. The market value of the security has been considered based on the valuation reports issued by an independent valuer as at 31 March 2024.

Note 10A: other debt includes commercial paper issued during Q3 FY 2023-2024

Note 11. The monies lying to the credit of Escrow account as set out under the Mortgage Documents is excluded for computing Security cover in the above table.







Statement of Security Cover and Compliance Status of Financial Covenants for the year ended and as at 31 March 2024

b. Security Cover on Consolidated basis for listed debt securities:

Column A	Column B	Column C	Column D	Column E	Column F	Column G	Column H	Column I	Column J	Column K	Column L	Column M	Column N	Column O
		Exclusive Charge	Exclusive Charge	Pari- Passu Charge	Pari-Passu Charge	Pari- Passn Charge	Assets not offered as Security	Eliminati on (amount in negative)	(Total C to I)				d by this certificate	
Particulars	Description of asset for which this certificate relate	Debt for which this certificate being issued	Other Secured Debt	Debt for which this certifica te being issued	Assets shared by pari passu debt holder (includes debt for which this certificate is issued & other debt with pari-passu charge)			debt amount considere d more than once (due to exclusive plus pari passu charge)		Market Value for Assets charged on Exclusive basis	Carrying /book value for exclusive charge assets where market value is not ascertainable or applicable (For Eg. Bank Balance, DSRA market value is not applicable)	Market Value for Pari passu charge Assessivi Relating to Column F	Carrying value/book value for pari passu charge assets where market value is not ascertainable or applicable (For Eg. Bank Balance, DSRA market value is not applicable)	Valuet=K+I+M
(Rs. In Million)		Book Value	Book Value	Yes/ No	Book Value	Book Value			_ 0 K = K	1 1 1 1 1 1 1 1 1 1 1 1 1 1 1 1 1 1 1				THE RESERVE
ASSETS														
Property, Plant and Equipment/ Investment Property	NA NA	NA.	NA	No	NA	NA		NA NA		NA	NA	NA	NA	
Capital Work-in- Progress	NA	NA.	NA	No	NA NA	NA		NA		NA	NA	NA	NA	
Right of Use Assets	NA	NA.	NA	No	NA.	NA	3	NA	-	NA	NA	NA	NA	
Goodwill	NA	NA NA	NA	No	NA	NA NA		NA		NA	NA NA	NA	NA	
Intangible Assets	NA	NA NA	NA	No	NA	NA		NA		NA	NA	NA.	NA	
Intangible Assets under Development	NA	NA NA	NA	No	NA	NA		NA NA		ÑĀ	NA	NA	NA	
Investment	NA NA	NA	NA	No	NA	NA	1,54,103	NA	1,54,103	NA	NA	NA	NA	
Investment Property (Note 6, 7, 2 and 8)	Note 11	15.311	NA	No	1,476	NA		(16,787)			NA	NA	NA	
Investment Property under Construction	Note 11	390	NA	No	82	NA	-	(472)		76,636	NA	NA	NA	76,63
Finance Lease	Note 11	579	NA	No	NA NA	NA		(579)		,	NA	NA	NA	1
Loans	NA	NA NA	NA	No	NA NA	NA	43,818		43,818	NA	NA	NA.	NA.	
Inventories	Note 11		NA	No	NA	NA	- 2	- 2	15,570	NA.	1775	NA.	NA.	
Trade Receivables (Note 4, 5 and 2)	Note 11	120	NA	No	NA.	NA NA	3	(120)	9	NA.	120		NA	12
Cash and Cash Equivalents (Note 9)	NA NA	NA.	NA	No	NA NA	NA	3.038	NA	3,038		NA	NA	NA	
Bank Balances other than Cash and														
Cash Equivalents (Note 9)	NA	NA	NA	No	NA	NA	-	NA	-	NA	NA	NA	NA	
Others (Note 3)	NA	NA.	NA	No	NA.	NA	952	NA NA	952	NA	NA	NA	NA	
Total		16.399			1.558		2.01.911		2.01.911	76,636			10/4	76.75
								1	2.01.711	7010-0	120			700.12
LIABILITIES														
Debt securities to which this certificate														
pertains (Note 1)	Note 10	33 400	NA	No	NA	NA	NA	(110)	33,290	NA	NA	NA	NA	
Other debt sharing pari-passu charge with														
above debt (Note 10)	NA		NA	Yes	7,258	NA	NA	(7,258)		NA	NA	NA	NA	
Other Debt (note 10A)	NA NA	1	NA	No	NA	NA	1,446	NA NA	1.446	NA	NA	NA.	NA	
Subordinated debt	NA	1	NA	No	NA	NA	NA	NA	1,110	NA	NA	NA	N'A	1
Borrowings	NA NA	not to be filled	N.A.	No	NA.	NA	NA	NA I	5	NA	NA	NA	NA	1
Bank	NA NA		NA	No	NA	NA	NA	NA I		NA	NA	NA	NA NA	
Debt Securities	NA		NA	No	NA	NA	NA	NA NA	2	NA	NA NA	NA	NA NA	
Others	NA		NA	No	NA	NA	NA	NA.		NA.	NA NA	NA.	NA NA	
Trade payables	NA	1	NA	No	NA	NA	15		15		NA NA	NA	NA NA	
Lease Liabilities	NA NA		NA	No	NA	NA	NA	NA NA	15	NA NA	NA NA	NA	NA NA	
Provisions	NA		NA	No	NA	NA	NA	NA.	-	NA NA	NA NA	NA	NA NA	
Accrued Interest on Deht	NA NA	796	NA	No	9	NA	34		830		NA NA	NA	NA	
Others	NA NA	NA NA	NA	No	NA	NA	62		62		NA NA	NA NA	NA.	
Total		34,196			7,267		1,557		35,643		100			
Cover on Book Value		0.48			0.21		24001	1,3,77	22,045					
Cover on Market Value (Note 7 and 11)		2 24			Note 7									
					Pari-Passu Security									
		Exclusive Security Cover Ratio			Cover Ratio									
					COVER MALIO									1

Note 1: Ind AS adjustment amounting to Rs 110 million is disclosed in Column I to reconcile the balance of NCDs/MLDs/GBs with financial statements.

Note 2: For the purpose of the preparation of the table above, we have considered book value of assets Secured which are in the books of REIT SPVs. We have eliminated the same through column I to reconcile with financials.

Note 3: Assets which are not identifiable at the building level but are mortgaged against the debt/borrowing have not been bifurcated/ disclosed separately.

Note 4: While determining outstanding receivables as on 31 March 2024, the balances considered are net of advances, if any. Also, common area maintenance charges and other utility charges payable by the tenant with respect to the maintenance of the Mortgaged Properties are included.

Note 5: The above receivables are with respect to the mortgaged properties only. Fair value of receivable approximates its carrying value.

Note 6: Book value of Investment Property is written down value of the secured asset. The common cost which is not identifiable against secured asset is not allocated (including cost of Power Assets) Further, Ind AS adjustment are not considered on secured assets. Note 7. Market value of secured assets has been calculated as per the requirement of the Debenture Trust Deed.

Note 8. The market value of the security has been considered based on the valuation reports issued by an independent valuer for the value as at 31. March 2024 except for NCD 6 and NCD 8 where valuation date is 1. April 2024 and 31. January 2024 respectively.

Note 9 The monies lying to the credit of Escrow account as set out under the Mortgage Documents is excluded for computing Security cover in the above table.

Note 10: There are other borrowings in the books of REIT SPV which are sharing the same Pari Passu secured assets and Hence amount of such other debts has been disclosed and then eliminated from column I to reconcile with financials Note 10A: other debt includes commercial paper issued during Q3 FY 2023-2024







Mindspace Business Parks REIT
Statement of Security Cover and Compliance Status of Financial Covenants for the year ended and as at 31 March 2024
Note 11: Summary of all the debts, security, book value and Market value:

(Rs. In Million)

(Rs. In Million)		www.			Sall and the		look Value	40.00			Ratio	
Name of Debt (NCDs/MLDs)	Security	Debt at Face value excluding and AS impact	Accrated Interest	Investment Property	Investment Property under	Finance Lease	Trade Receivables	Inventory	Total	Market Value	Book Value	Market Value
10 year G-Sec linked secured, listed, senior, taxable, non- pumulative, rated, principal protected – market linked, edeemable, non-convertible debentures ("Market Linked Debentures / MLD Series 2")	First and exclusive charge being created by way of equitable mortgage on the aggregate leasable area of approximately 13,71,442 Sq. Ft or thereabouts in buildings no. 12A and Units of Building 12B of Madhapur, Hyderabad (approx. 12,69,140 sq. ft. in building no. 12A and approx. 1,02,302 sq. ft. in building no. 12B) together with the proportionate undivided right, title and interest in the notionally demarcated land admeasuring approximately 29,842 sq. mits on which the said two building no. 12A and 12B, out of all those pieces and parcels of larger land that are situated, lying and being in Madhapur Village, Serilingampally Mandal, Ranga Reddy District, Hyderabad ("Mortgaged Properties"), for MLD Series 2 (Sundew Properties Limited)	3,750	791	1,591	Comtruction 10	72	22		1,622	10,270	0.36	2.2
Secured, listed, senior, taxable, non-cumulative, rated, redeemable non-convertible debentures (NCD Series 2) *	a) First and exclusive charge being registered by way of simple mortgage (including receivables arising therefrom) on the aggregate leasable area of approximately 151,460 Sq. Ft. or thereabouts in building no 4 of Commerzone Yerawada together with the proportionate undivided right, title and interest in the notionally demarcated land admeasuring approximately 9,561 sq. mtrs on which the said building, out of all those pieces and parcels of larger land that are situated, lying and being in Village Yerawada, Taluka Haveli, District Pune ("Mortgaged Properties") of NCD Series 2 (Mindspace Business Park Private Limited)		φ.	325	24	21	3	9	348	1,911	0.46	2.5
Secured, listed, senior, taxable, non-cumulative, rated, redeemable non-convertible debentures (NCD Series 3) [Note 10]	a) First and exclusive charge being registered by way of simple mortgage on the carpet area of approximately 5,52,974 Sq. Ft (save and except entire 2nd floor admeasuring 11,883 Sq. Ft. carpet area in building no. 2) (the building no. 2) situated on the Mortgage land along with proportionate covered and open parking spaces, in Building 2 together with all the beneficial rights, title and interest of the Assets SPV in appurtenant to Building 2 and all erections. The Building 2 is situated on a portion of the Mortgage Land admeasuring 8.04 Hectares, which portion is notified as a Special Economic Zone & first and exclusive charge being registered by way of simple mortgage on the identified units with aggregating to carpet area of approximately 4,61,527 Sq. Ft. (identified units of building no. 3) situated on the Mortgage land along with proportionate covered and open parking spaces, in Building 3 together with			4,135	3	2	7	12	4,146	11,081	0 83	2 2
	all the beneficial rights, title and interest of the Assets SPV in appurtenant to Building 3 and all erections ("Mortgaged Properties") of NCD Series 3 as further detailed in transaction documents A first ranking pari passu charge by way of a simple mortgage over the Mortgaged Land as further detailed in transaction documents (Gigaplex Estate Private Limited)	7,258	9	1,476	82				1,558	Note 7	021	Note 7
Secured, listed, senior, taxable, non-cumulative, rated, redeemable non-convertible debentures (NCD Series 4)	a) First ranking sole and exclusive security interest by way of an equitable mortgage on carpet area of approximately 779,466 sq ft in Building 12 D (identified units in building) along with the common areas, usage and access rights appurtenant to the units mortgaged in Building 12D as mentioned in the trust deet, situated on a notionally demarcated land admeasuring approximately 17414 77 square metres (equivalent to 4.30 acres), forming part of a portion of land admeasuring 14.02 hectares equivalent to 34.64 acres or thereabout declared as 'Special Economic Zone' land from and out of the larger piece of land bearing Survey no 64(part), lying being and situated at Madhapur Village, Serilingampally Mandal, Ranga Reddy District, Hyderabad (Sundew Properties Limited)		1	3,305	-1	335	5	(E)	3,645	12,846	0.73	2.5
Secured, listed, rated, secured, non-cumulative, taxable, ransferable, redeemable non-convertible debentures "Mindspace REIT Green Bond I")	First and exclusive charge registered by way of equitable mortgage (including receivables arising therefrom) on the aggregate leasable area of approximately 1 067 million square feet or thereabouts in buildings no 5B and 9 of Mindspace Madhapur under SPV Intime Properties Limited (approx. 245,977 sq. ft. in building no 5B and approx. 821,717 building no 9) together with the proportionate undivided right, title and interest in (i) the notionally demarcated land admeasuring approximately 7,169.90 square metres (equivalent to 1 7717 acres) on which Building 5B is situated, and (ii) the notionally demarcated land admeasuring approximately 16,871.82 square metres (equivalent to 4 17 acres) on which Building 9 is situated		1	1,048	174		25	2	1,247	11,996	0 23	2.1
Secured, listed, rated, non-cumulative, taxable, transferable, edeemable non-convertible debentures (NCD Series 6)	a) first ranking sole and exclusive security interest, by way of a registered simple mortgage on identified units in buildings 6, 7 and 8 of Commerzone Yerwada adding to a cumulative carpet area of approximately 0.7msf across these 3 buildings at Commerzone Yerwada, Pune along with the common areas, usage and access rights appurtenant to the units mortgaged in Buildings 6, 7 and 8 as mentioned in the trust deed, situated on a notionally demarcated land admeasuring approximately 26,162 square metres, forming part of a portion of land larger land admeasuring 1,03,919 square metres (after deducting 21 square metres for road from total extent of 1,03,940 square metres) at Village Yerwada, Taluka Haveli, District Pune and within the limits of Pune Municipal Corporation		1	2,373	n	48	13		2,446	5 10,917	0.45	2.1
Secured, listed, rated, non-cumulative, taxable, transferable, edeemable non-convertible debentures (NCD Series 7)	first ranking sole and exclusive security interest, by way of an equitable mortgage on identified units in buildings 2A, 2B and 10 of Mindspace Madhapur adding to a cumulative carpet area of approximately 0.73 msf across these 3 buildings in buildings 2A, 2B and 10 as mentioned in the trust deed, situated on a notionally demarcated land admeasuring approximately 36,258 square metres, being and situated at Mindspace Madhapur, Madhapur Village, Serilingampally Mandal, Ranga Reddy District, Hyderabad		1	865	192		42		1,099	11,382	0 22	2.2
secured, listed, rated, non-cumulative, taxable, transferable, edeemable non-convertible debentures (NCD Series 8)	first ranking sole and exclusive security interest, by way of an equitable mortgage on identified units in buildings 1, 4, 5 and Amenity building of Commerzone Yerwada adding to a cumulative leasable area of approximately 0.55 msf and carpet area of c.0.43 msf across these 4 buildings in buildings as mentioned in the trust deed, situated on a notionally demarcated land admeasuring approximately 27,826 square metres, being and situated at Village Yerawada, Taluka Haveli, District Pune and within the limits of Pune Municipal Corporation, and bounded as follows	5	1	1,669		176	2	95	1,847	7 6,233	0.54	1.8
		40,658	805	16,787	472	579	120		17,958	8 76,636	0.69	2.3

^{*} This certificate is issued for the NCD 2 and accordingly Security cover ratio for NCD 2 is 2.55







Statement of Security Cover and Compliance Status of Financial Covenants for the year ended and as at 31 March 2024

c) Compliance of all the covenants of the issue in respect of listed debt securities of the Trust:

We have examined the compliances made by the listed entity in respect of the covenants of the issue of the listed debt securities (NCD's) and certify that the such covenants of the issue have been complied by the entity. Compliance with other financial covenant as per debenture trustee deed are disclosed below:

i. Other covenants at Mindspace Business Parks REIT (the "REIT") Consolidated leve

Particulars	Rs. in million
Gross Debt to Net Operating Income (NOI)	
Gross Debt (A) [Refer Note 3 & 5]	70,618
Net Operating Income for the year ended 31 March 2024 (B) [Refer Note I & 2]	19,181
Gross Debt / Net Operating Income (A)/(B)	3.68
Maximum Gross Debt to NOI as per Debenture Trust Deed for the aforesaid debentures	5.00
Loan to Value Ratio	
Gross Debt	70,618
Less: Cash & Cash Equivalents	3,250
Loan (C)	67,368
Value of asset (D) [Refer Note 6]	3,12,048
Loan to Value Ratio (C)/(D)	22%
Maximum Loan to Value ratio as per Debenture Trust Deed for the aforesaid debentures	49%

ii. Other covenants at Mindspace Business Parks Pvt. Ltd., Asset Special Purpose Vehicle (SPV) leve

Particulars	Rs. in million
Gross Debt to Net Operating Income (NO1)	
Gross Debt (A) [Refer Note 4 & 5]	18,656
Net Operating Income for the year ended 31 March 2024 (B) [Refer Note 1 & 2]	5,325
Gross Debt / Net Operating Income (A)/(B)	3.50
Maximum Gross Debt to NOI as per Debenture Trust Deed for the aforesaid debentures	5,00
Loan to Value Ratio	
Gross Debt	18,656
Add: Debt from Mindspace Business Parks REIT and its subsidiaries	5,052
Less: Cash & Cash Equivalents	131
Loan (C)	23,577
Value of asset (D) [Refer Note 7]	76,501
Loan to Value Ratio (C)/(D)	31%
Maximum Loan to Value ratio as per Debenture Trust Deed for the aforesaid debentures	49%

- 1 Net operating income is determined on the basis of revenues from operation less, direct operating expenses which includes maintenance services expense, properly tax, insurance

fuel a cheer

- expense, cost of materials sold and cost of power purchased, if any
 2 Net operating income is for the year ended from 1 April 2023 to 31 March 2024
 3 Gross debt for REIT is external financial indebiedness availed including interest on the basis of its consolidated financial statements
- 4 Gross debt for Asset SPV is external financial indebtedness availed including interest on the basis of its standalone financial statements
- 5 Gross Debt includes amortization charges recorded as per Ind-AS in the financial statements 6 Value of asset at consolidated level for the purpose of this calculation is fair value of investment properties, investment properties under construction and fair value of Camplus
- 7 Value of asset at Asset SPV level for the purpose of this calculation is fair value of investment properties and investment properties under construction

Preeti Chheda Chief Financial Officer 30 April 2024 Place Mumbai

Chartered Accountants
Lotus Corporate Park
1st Floor, Wing A- G
CTS No.185/A, Jay Coach
Off Western Express Highway
Goregaon (East)
Mumbai - 400 063
Maharashtra, India

Tel: +91 22 6245 1000 Fax: +91 22 6245 1001

REF: NVS/2023-24/059

Independent Auditor's Certificate on "Statement of Security Cover and Compliance Status of Financial Covenants" ("the Statement") in respect of Non-Convertible Debentures Series 3 of the Trust for the year ended and as at 31 March 2024

To,

The Board of Directors,

K. Raheja Corp Investment Managers Private Limited (formerly known as K Raheja Corp Investment Managers LLP) (The "Investment Manager")

(Acting in capacity as the Investment Manager of Mindspace Business Parks REIT)

Plot No. C -30, Block 'G',

Opp. SIDBI, Bandra Kurla Complex,

Bandra (East), Mumbai 400051

- 1. This certificate is issued in accordance with the terms of our engagement letter dated 18 July 2023.
- 2. We, Deloitte Haskins & Sells LLP, Chartered Accountants, the Statutory Auditors of Mindspace Business Parks REIT ("the Trust"/ "REIT"), have been requested by the Management of the Trust to certify the Statement in respect of Non-Convertible Debentures Series 3 of the Trust for the year ended and as at 31 March 2023.

The Statement is prepared by the Management of Investment Manager from the audited books of account and other relevant records and documents maintained by the Trust and its subsidiaries (REIT SPVs) as at 31 December 2023 pursuant to requirements of Circular no. SEBI / HO / MIRSD / MIRSD _ CRADT / CIR / P / 2022 / 67 dated May 19, 2022 issued by Securities and Exchange Board of India in terms of Regulation 54 read with Regulation 56(1)(d) of Securities and Exchange Board of India (Listing Obligations and Disclosure Requirements) Regulations, 2015 and Regulation 15(1)(t) of Securities and Exchange Board of India (Debenture Trustees) Regulations, 1993 (hereinafter referred together as "the SEBI Regulations"), as amended, for the purpose of submission to IDBI Trusteeship Services Limited, Debenture Trustee of the above mentioned Non-Convertible Debentures Series 3 (hereinafter referred to as "the Debenture Trustee")/Stock exchanges. The responsibility for compiling the information contained in the Statement is of the Management of the Investment Manager and the same is initialed by us for identification purposes only.

Management's Responsibility

- 3. The preparation of the Statement is the responsibility of the Management of the Investment Manager, including the preparation and maintenance of all accounting and other relevant supporting records and documents. This responsibility includes collecting, collating, validating data and design, implementation and maintenance of internal control relevant to the preparation and presentation of the Statement and applying an appropriate basis of preparation; and making estimates that are reasonable in the circumstances. The management is solely and entirely responsible for determining the fair value of the assets included in the statement.
- 4. The Management of the Investment Manager is also responsible for ensuring that the Trust complies with all the relevant requirements of the SEBI Regulations and Debenture Trust Deed for providing all relevant information to the Debenture Trustees and for complying with all the covenants as prescribed in the Debenture Trust Deed.

Auditor's Responsibility

- 5. Pursuant to the requirements of Circular no. SEBI / HO / MIRSD / MIRSD _ CRADT / CIR / P / 2022 / 67 dated May 19, 2022 issued by Securities and Exchange Board of India, our responsibility for the purpose of this certificate is to provide a limited assurance on whether the details included in the Statement related to the Trust in respect of the Non-Convertible Debentures Series 3 for the year ended and as at 31 March 2024 have been accurately extracted from the audited books of account and other relevant records and documents maintained by the Trust and REIT SPVs . This did not include the evaluation of adherence by the Trust and REIT SPVs with all the applicable guidelines of the SEBI Regulations.
- 6. The engagement involves performing procedures to obtain sufficient appropriate evidence to provide limited assurance on the Statement as mentioned in paragraph 5 above. The procedures performed vary in nature and timing from, and are less in extent than for, a reasonable assurance engagement. Consequently, the level of assurance obtained in a limited assurance engagement is substantially lower than the assurance that would have been obtained had a reasonable assurance engagement been performed.

Accordingly, we have performed the following procedures in relation to verification of the Statement:

- a) Read the Statement received from the management of Investment manager.
- b) Traced the book value of assets from the audited books of account of the Trust as at 31 March2024 and other relevant records and documents maintained by the Trust, in the normal course of its business.
- c) Reviewed the Debenture Trust Deed to understand the nature of charge (viz. exclusive charge or pari-passu charge) on assets.
- d) Obtained Register of Charges filed by the REIT SPVs as per the requirements of the Companies Act, 2013 to confirm the disclosure of the secured assets.
- e) Obtained a confirmation provided by management of Gigaplex Estate Private Limited ("REIT SPV") for the book value of assets against which Non-Convertible Debentures Series 3 are mortgaged and other debts by Gigaplex Estate Private Limited against which entity has Pari Passu charge for same assets and traced to the book value of assets and securities included in the Statement of security cover.
- f) Obtained a confirmation provided by management of Sundew Properties Limited, Intime Properties Limited, Mindspace Business Parks Private Limited and K. Raheja IT Park (Hyderabad) Limited ("REIT SPVs") for the book value of assets against which other Debt Securities are mortgaged and traced to the book value of assets included in Table II Security cover on consolidated basis for the listed entity.
- g) Performed necessary inquiries with the management and obtained necessary representations.
- h) Tested the arithmetical accuracy of the information included in the Statement.
- i) Traced the fair value of the assets from the Valuation report issued by valuers provided to us by the Management on which we have placed reliance.
- j) Obtained the working prepared by the Management for compliance with the relevant ratios related to the Trust and REIT SPVs and recomputed the ratios.

The audited financial statements for the year ended 31 March 2024, have been audited by us, on which we have issued unmodified opinion vide our report dated 30 April 2024. Our audit of these financial statements was conducted in accordance with the Standard on Auditing("SAs") and other applicable authoritative pronouncements, issued by the Institute of Chartered Accountants of India ("ICAI"). This Standard requires that we plan and perform the audit to obtain reasonable assurance about whether the financial statements are free from material misstatement.

- 7. We conducted our examination and obtained the explanations in accordance with the Guidance Note on Reports or Certificates for Special Purposes issued by the ICAI. This Guidance Note requires that we comply with the ethical requirements of the Code of Ethics issued by the ICAI.
- 8. We have complied with the relevant applicable requirements of the Standard on Quality Control (SQC) 1, Quality Control for Firms that Perform Audits and Review Historical Financial Information, and Other Assurance and Related Services Engagements.

Conclusion

9. Based on the procedures performed as referred to in paragraph 6 above and according to the information, explanations and representation provided to us by the Management of the Investment Manager, nothing has come to our attention that causes us to believe that the details included in the Statement read with the notes related to the Trust have not been accurately extracted from audited books of account of the Trust and REIT SPVs for the year ended and as at 31 March 2024 and other relevant records and documents maintained by the Trust and REIT SPVs.

Restriction on Use and Distribution

10. This certificate is addressed and provided to the Board of Directors of the Investment Manager solely for the purpose of submission to the Stock exchanges/Debenture Trustee and should not be used by any other person or for any other purposes without our prior consent in writing. Accordingly, we do not accept or assume any liability or any duty of care for any other purpose or to any other person to whom this certificate is shown or into whose hands it may come without our prior consent in writing.

For **DELOITTE HASKINS & SELLS LLP**

Chartered Accountants (Firm's Registration No.117366W / W-100018)

Nilesh Digitally signed by Nilesh Vasant Shah
Vasant Shah Date: 2024.04.30
13:42:06 +05'30'

Nilesh Shah

Partner Membership No. 49660 UDIN: 24049660BKFROM7453

Place: Mumbai Date: 30 April 2024

Statement of Security Cover and Compliance Status of Financial Covenants for the year ended and as at 31 March 2024

a. The listed entity viz. Mindspace Business Parks REIT ("Mindspace REIT" / "REIT") through its manager K Raheja Corp Investment Managers LLP), ("Manager"), has vide its Executive Committee Meeting dated 26 January 2022, has issued the following listed debt securities: Private Placement/Public Issue Secured/ Unsecured Sanctioned amount (Rs. in Million) INE0CCU07058 Private Placement Secured 5 000

b. Security Cover for listed debt securities at standalone level:

The financial information as at 31 March 2024 has been extracted from the audited books of account for the year ended 31 March 2024 and other records of the REIT and Gigaplex Estate Private Limited ("Gigaplex/ REIT SPV") (the "books of account and other records of REIT and Gigaplex"). Table I - Security cover on standalone basis for the listed antibu

Column A	Column B	Column C	Column D	Column E	Column F	Column G	Column H	Column I	Column J	Column K	Column L	Column M	Column N	Column O
		Exclusive Charge	Exclusive Charge	Pari-Passu Charge	Pari- Passu Charge	Pari-Passu Charge	Assets not offered as Security	Eliminati on (amount in negative)	(Total C to I)		TERRITORIA TOLE		l by this certificate	- Column O
Particulars	Description of asset for which this certificate relate	Debt for which this certificate being issued	Other Secured Debt	Debt for which this certifica te being issued	Assets shared by pari passu debt holder (includes debt for which this certificate is issued & other debt with pari- passu charge)	which there is pari- Passu charge (excluding		debt amount considere d more than once (due to exclusive plus pari passu charge)		Market Value for Assets charged on Exclusive basis	Carrying /book value for exclusive charge assets where market value is not ascertainable or applicable (For Eg. Bank Balance, DSRA market value is not applicable)	Market Value for Pari passu	Carrying value/book value for pari passu charge assets where market value is not ascertainable or applicable (For Eg. Bank Balance, DSRA market value is not applicable)	The state of the s
(Rs. In Million)		Book Value	Book Value	Yes/No	Book Value	Book Value								
ASSETS														
Property, Plant and Equipment/ Investment Property	NA	NA	NA	No	NA	NA		NA	2	NA	NA	NA	NA NA	
Capital Work-in- Progress	NA NA	NA	NA	No	NA	NA		NA		NA NA	NA NA	NA NA		
Right of Use Assets	NA	NA	NA	No	NA	NA	183	NA		NA NA	NA NA	NA	NA NA	
Goodwill	NA	NA	NA	No	NA	NA		NA NA		NA NA	NA NA	NA NA	NA NA	
Intangible Assets	NA	NA	NA	No	NA	NA	-	NA		NA	NA NA	NA NA	NA NA	
Intangible Assets under Development	NA NA	NA	NA	No	NA	NA.		NA NA		NA NA	NA NA	NA NA	NA NA	
Investment	NA	NA	NA	No	NA	NA	1.54.103		1.54.103	NA	NA NA	NA NA	THE STATE OF THE S	
Investment Property (Note 6, 7, 2 and 10)	Note 8	4,135	NA	No	1.476			(5,612)	1,54,105		NA NA		NA	
Investment Property under Construction (Note 10)	Note 8	3	NA	No	82		-	(85)		11,081	NA NA	NA	NA	11,08
Loans	NA	NA NA	NA	No	NA	NA NA	43,818		43.818	NA	NA NA	NA	NA	
Inventories	Note 8		NA	No	NA	NA			45,010	NA NA	NA NA	NA NA	NA	
Trade Receivables (Note 4, 5 and 2)	Note 8	7	NA	No	NA	NA		(7)		NA NA	NA NA		NA	
Cash and Cash Equivalents (Note 11)	NA:	NA	NA	No	NA	NA NA	3,038		3.038		NA NA	NA	NA	
Bank Balances other than Cash and Cash Equivalents (Note !!)	N.A.	NA	NA	No	NA	NA		NA	*	NA NA	NA NA	NA NA	NA NA	
Others (Note 9)	NA	NA	NA	No	NA	NA NA	952	NA	952	NA	N14			
Total		4,146	-		1,558		2,01,911	(5,705)	2,01,911	11,081	NA NA	NA NA	NA	
LIABILITIES							21031233	(5)/(05)	21931731	11,001			-	11,08
Debt securities to which this certificate	6 13 1													
pertains (Note 1)	Secured, listed, senior, taxable, non-cumulative, rated, redeemable non-convertible debentures (NCD Series 3)	5,000	NA	Yes	5,000	NA	NA	(14)	9,986	NA	NA	NA	NA	
Other debt sharing pari-passu charge withabove debt	NA		NA.	No	2,258	NA.	NA	(2.258)		NA	NA	NA	214	
Other Debt (Note 3)	NA.		23,304	No	NA	NA.	1,446		24,750	NA NA	NA NA	NA NA	NA NA	· · · · · ·
Subordinated debt	NA	1	NA	No	NA	NA	NA	NA I	24.750	NA NA	NA NA		NA NA	
Borrowings	NA		NA	No	NA	NA	NA.	NA I		NA NA	NA NA	NA	NA.	
Bank	NA	not to be filled	NA	No	NA	NA	NA	NA		NA NA	NA NA	NA	NA NA	-
Debt Securities	NA		NA	No	NA	NA	NA.	NA NA		NA NA	NA NA	NA NA	NA NA	-
Others	NA] [NA	No	NA	NA NA	NA	NA		NA.	NA NA		NA NA	
Trade payables	NA NA	1	NA	No	NA	NA	15		15	NA NA		NA	NA	
Lease Liabilities	NA		NA	No	NA	NA NA	NA I	NA	13	NA NA	NA NA	NA	NA NA	
Provisions	NA	1	NA	No	NA	NA NA	NA NA	NA NA		NA NA	NA NA	NA	NA	
Accrued Interest on Deht	NA NA	-	796		9	NA NA	34		830	NA NA	NA NA	NA NA	NA NA	
Others	NA	NA	NA	No	NA	NA NA	62	NA (9)	62	NA NA	NA NA	NA	NA NA	-
Total		5,000	24,100		7,267		1,557	(2,281)	35,643	N/A	NA	NA	NA	
Cover on Book Value		0.83	21,100		0.21		1,007	(2,201)	35,043		390			
Cover on Market Value (Note 7)		2.22			Note 7									
		Exclusive Security Cover Ratio			Pari-Passu Security Cover Ratio									

Note 1: Value of NCD excludes Ind AS adjustment amounting to Rs. 14 million, which is eliminated to ensure liability is reconciled with balance sheet

Note 2: For the purpose of the preparation of the table above, we have considered book value of assets Secured which are in the books of Gigaplex Estate Private Limited (Subsidiary/ REIT SPV). We have eliminated the same through column I to reconcile with financials.

Note 3: Other debts are secured against assets of other REIT SPVs which are disclosed in Table II - Security cover on consolidated basis.

Note 4: While determining outstanding receivables as on 31 March 2024, the balances considered are net of advances, if any Also, common area maintenance charges and other utility charges payable by the tenant with respect to the maintenance of the Mortgaged Properties are included

Note 5: The above receivables are with respect to the mortgaged properties only. Fair value of receivable approximates its carrying value.

Note 6: Book value of Investment Property is written down value of the secured asset. The common cost which is not identifiable against secured assets. Further. Ind AS adjustment are not considered on secured assets.

Note 7: Market value of Identified Secured Assets as defined in the Debenture Trust Deed has been considered for the purpose of calculation of security cover in connection with exclusive and Pari passu charge of Non-Convertible Debenture Series 3.

Note 8: First and exclusive charge on the carpet area of approximately 5,52,974 Sq. Ft. (save and except entire 2nd floor admeasuring 11.883 Sq. Ft. carpet area in building no. 2) (the building no. 3) of Mindspace Airoli West together with the proportionate covered and open parking spaces, along with all the beneficial rights in title (Gigaplex Estate Private Limited)

Note 9: Assets which are not identifiable at the building level but are mortgaged against the debt/borrowing have not been bifurcated/ disclosed separately.

Note 10. The market value of the security has been considered based on the valuation reports issued by an independent valuer as at 31 March 2024.

Note 10A: other debt includes commercial paper issued during Q3 FY 2023-2024

Note 11. The monies lying to the credit of Escrow account as set out under the Mortgage Documents is excluded for computing Security cover in the above table

Note 12: There are other borrowings in the books of REIT SPV which are sharing the same Pari Passu secured assets and Hence amount of such other debts has been disclosed and then eliminated from column I to reconcile with financials







Statement of Security Cover and Compliance Status of Financial Covenants for the year ended and as at 31 March 2024

b. Security Cover on Consolidated basis for listed debt securities:

Column A	Column B	Column C	Column D	Column E	Column F	Column G	Column B	Column I	Column J	Column K	Column L	Column M	Column N	Column O
		Exclusive Charge	Exclusive Charge	Pari-Passu Charge	Pari-Passu Charge	Pari-Passa Charge	Assets not offered as Security	Eliminati on (amount in negative)	(Total C to I)		Related to only	those items covered	d by this certificate	
Particulars	Description of asset for which this certificate relate	Debt for which this certificate being issued	Other Secured Debt	Debt for which this certifica te being issued	Assets shared by pari passu debt holder (includes debt for which this certificate is issued & other debt with pari-passu charge)	Other assets on which there is pari- Passu charge (excluding items covered in column F)		debt amount considere d more than once (due to exclusive plus pari passu charge)		Market Value for Assets charged on Exclusive basis	Carrying /book value for exclusive charge assets where market value is not ascertainable or applicable (For Eg. Bank Balance, DSRA market value is not applicable)	Market Value for Pari passu charge Assetsviii Relating to Column F	Carrying value/book value for pari passu charge assets where market value is not ascertainable or applicable (For Eg. Bank Balance, DSRA market value is not applicable)	Value(=K+L+N N)
(Rs. In Million)		Book Value	Book Value	Yes/No	Book Value	Book Value								
ASSETS												1		
Property, Plant and Equipment/ Investment Property	NA	NA NA	NA	No	NA	NA		NA	-	ÑA	NA.	NA.	NA.	
Capital Work-in- Progress	NA	NA.	NA	No	NA	NA	*	NA		NA	NA NA	NA.	NA NA	
Right of Use Assets	NA	NA.	NA	No	NA	NA		NA		NA.	NA NA	NA.	NA NA	
Goodwill	NA NA	NA.	NA	No	NA	NA	3	NA	-	NA	NA NA	NA	NA.	
Intangible Assets	NA	NA NA	NA	No	NA	NA		NA		NA	NA.	NA.	NA NA	
Intangible Assets under Development	NA	NA NA	NA	No	NA	NA NA		NA.		NA	NA.	NA	NA.	
Investment	NA	NA NA	NA	No	NA.	NA	1,54,103		1,54,103		NA.	NA.	NA NA	
Investment Property (Note 6, 7, 2 and 8)	Note 11	15,311	NA	No	1,476			(16,787)	1,51,105	142	NA NA	NA NA	NA NA	
Investment Property under Construction	Note 11	390	NA	No	82			(472)		76,636		NA NA	NA NA	76,6
Finance Lease	Note 11	579	NA	No	NA NA	NA		(579)		70,050	NA NA	NA NA	NA NA	70,0.
Loans	NA	NA NA	NA	No	NA NA	NA	43,818	NA NA	43.818	NA	NA NA	NA NA	NA NA	
Inventories	Note 11		NA	No	NA	NA NA	13,010	101	43,010	NA.	IVA.	NA.	NA NA	
Trade Receivables (Note 4, 5 and 2)	Note 11	120	NA	No	NA NA	NA NA		(120)		NA NA	120		NA NA	1:
Cash and Cash Equivalents (Note 9)	NA	NA	NA	No	NA NA	NA NA	3,038		3,038		NA 120	NA NA	NA NA	·
Bank Balances other than Cash and							5,030		5,050					
ash Equivalents (Note 9)	NA	NA	NA	No	NA	NA		NA		NA NA	NA NA	NA	l NA	1
Others (Note 3)	NA	NA.	NA	No	NA	NA	952	NA	952	NA	NA	NA	NA NA	
Total	2	16,399			1,558		2.01.911	(17,957)	2,01,911	76,636			INA NA	7/ 7/
					Takeo		2.01.711	(17,937)	2,01,911	70,030	120	-	-	76.7
LIABILITIES					1									-
Debt securities to which this certificate														
ertains (Note 1)	Note 10	33.400	NA	No	NA	NA	NA	(110)	33.290	NA	NA	NA	NA	
Other debt sharing part-passu charge with	0													
bove debt (Note 10)	NA NA		NA	Yes	7,258	NA	NA	(7,258)		NA	NA	NA	NA	1
					l									
Other Debt Subordinated debt	NA NA	-	NA	No	NA	NA	1,446	NA	1,446	NA	NA NA	N.A.	NA	
	NA	not to be filled	NA NA	No	NA NA	NA	NA NA	NA NA	-	NA.	NA.	NA NA	NΑ	
Borrowings	NA NA	not to be fined	NA NA	No	NA NA	NA	NA	NA		NA	NA	NA	NA	
Bank	NA NA	-	NA NA	No	NA NA	NA	NA	NA		NA	NA	NA	NA	
Debt Securities Others	NA NA	-	NA NA	No	NA NA	NA	NA	NA NA		NA	NA	NA	NA	
rade pavables	NA NA		NA	No	NA	NA	NA	NA		NA	NA NA	NA	NA	
in himma had a had internative and	NA NA		NA NA	No	NA	NA	15	NA	15		NA	NA	NA	
Lease Liabilities	NA NA	-	NA NA	No	NA	NA	NA	NA		NA	NA	NA.	NA	
Provisions	NA NA	700	NA	No	NA	NA	NA	NA		NA	NA	NA	NA	
Accrued Interest on Debt	NA NA	796	NA.	No	9	NA NA	34	5.7	830		NA	NA	NA.	
Others	NA NA	NA ALLOS	NA	No	NA NA	NA	62		62	NA	NA	NA	NA	
Fotal Park No.		34.196		E	7,267	*	1,557	(7.377)	35.643	- 2	- 3	2	-	
over on Book Value		0.48			0.21									
over on Market Value (Note 7 and 11)		2.24			Note 7									
		Exclusive Security Cover Ratio			Pari-Passu Security Cover Ratio									

Note 1: Ind AS adjustment amounting to Rs 110 million is disclosed in Column I to reconcile the balance of NCDs/MLDs/GBs with financial statements.

Note 2: For the purpose of the preparation of the table above, we have considered book value of assets Secured which are in the books of REIT SPVs. We have eliminated the same through column I to reconcile with financials.

Note 3: Assets which are not identifiable at the building level but are mortgaged against the debt/borrowing have not been bifurcated/ disclosed separately.

Note 4: While determining outstanding receivables as on 31 March 2024, the balances considered are net of advances, if any. Also, common area maintenance charges and other utility charges payable by the tenant with respect to the maintenance of the Mortgaged Properties are included.

Note 5: The above receivables are with respect to the mortgaged properties only Fair value of receivable approximates its carrying value

Note 8 The market value of the security has been considered based on the valuation reports issued by an independent value for the value as at 31 March 2024 except for NCD 6 and NCD 8 where valuation date is 1 April 2024 and 31 January 2024 respectively.

Note 9 The monies lying to the credit of Escrow account as set out under the Mortgage Documents is excluded for computing Security cover in the above table.

Note 10: There are other borrowings in the books of REIT SPV which are sharing the same Pan Passu secured assets and Hence amount of such other debts has been disclosed and then eliminated from column I to reconcile with financials.

Note 10A: other debt includes commercial paper issued during Q3 FY 2023-2024.





Mindspace Business Parks REIT
Statement of Security Cover and Compliance Status of Financial Covenants for the year ended and as at 31 March 2024
Note 11: Summary of all the debts, security, book value and Market value.

(Rs. In Million)

(Rs. In Million)												
Name of Debt (NCDs/MLDs)		Debt at Face			Investment	1	Sook Value	1 300	E I SA FEEL EN		Ratio	
Name of Debt (ACLISTALDS)	Security Design Control of the Contr	Ind AS impact	Accrued Interest	Investment Property	Property under Construction	Finance Lease	Trade Receivables	Inventory	Total	Market Value	Book Value	Market Value
10 year G-Sec linked secured, listed, senior, taxable, non- cumulative, rated, principal protected – market linked, redeemable, non-convertible debentures ("Market Linked Debentures / MLD Series 2")	First and exclusive charge being created by way of equitable mortgage on the aggregate leasable area of approximately 13,71,442 Sq. Ft or thereabouts in buildings no. 12A and Units of Building 12B of Madhapur, Hyderabad (approx. 12,69,140 sq. ft. in building no. 12B and approx. 1,02,302 sq. ft in building no. 12B) together with the proportionate undivided right, title and interest in the notionally demarcated land admeasuring approximately 29,842 sq. mtrs on which the said two building no. 12A and 12B, out of all those pieces and parcels of larger land that are situated, lying and being in Madhapur Village, Serilingampally Mandal, Ranga Reddy District, Hyderabad ("Mortgaged Properties"), for MLD Series 2. (Sundew Properties Limited)	3,750	791	1,591	10		22	9	1,622	10,270	0.36	2,27
Secured, listed, senior, taxable, non-cumulative, rated, redeemable non-convertible debentures (NCD Series 2)	a) First and exclusive charge being registered by way of simple mortgage (including receivables arising therefrom) on the aggregate leasable area of approximately 151,460 Sq. Ft. or thereabouts in building no. 4 of Commerzone Yerawada together with the proportionate undivided right, title and interest in the notionally demarcated land admeasuring approximately 9,561 sq. mtrs. on which the said building, out of all those pieces and parcels of larger land that are situated, lying and being in Village Yerawada, Taluka Haveli, District Pune ("Mortgaged Properties") of NCD Series 2. (Mindspace Business Park Private Limited)	750	ti.	325	=	21	3	*	348	1,911	0.46	2.55
Secured, listed, senior, taxable, non-cumulative, rated, redeemable non-convertible debentures (NCD Series 3)* (Note 10)	a) First and exclusive charge being registered by way of simple mortgage on the carpet area of approximately 5,52,974 Sq. Ft (save and except entire 2nd floor admeasuring 11,883 Sq. Ft carpet area in building no. 2) (the building no. 2) situated on the Mortgage land along with proportionate covered and open parking spaces, in Building 2 together with all the beneficial rights, title and interest of the Assets SPV in appurtenant to Building 2 and all erections. The Building 2 is situated on a portion of the Mortgage Land admeasuring 8.04 Hectares, which portion is notified as a Special Economic Zone & first and exclusive charge being registered by way of simple mortgage on the identified units with aggregating to carpet area of approximately 4,61,527 Sq. Ft. (identified units of building no. 3) situated on the Mortgage land along with proportionate covered and open parking spaces, in Building 3 together with all the beneficial rights, title	5,000		4,135	3	3	7	*	4,146	11,081	0.83	2.22
	and interest of the Assets SPV in appurtenant to Building 3 and all erections ("Mortgaged Properties") of NCD Series 3 as further detailed in transaction documents. A first ranking pari passu charge by way of a simple mortgage over the Mortgaged Land as further detailed in transaction documents (Gigaplex Estate Private Limited)	7,258	9	1,476	82	(4)		Ÿ	1,558	Note 7	0.21	Note 7
Secured, listed, senior, taxable, non-cumulative, rated, redeemable non-convertible debentures (NCD Series 4)	a) First ranking sole and exclusive security interest by way of an equitable mortgage on carpet area of approximately 779,466 sq ft in building 12 D (identified units in building) along with the common areas, usage and access rights appurtenant to the units mortgaged in Building 12D as mentioned in the trust deet, situated on a notionally demarcated land admeasuring approximately 17414 77 square metres (equivalent to 430 acres), forming part of a portion of land admeasuring if 402 hectares equivalent to 34 64 acres or thereabout declared as 'Special Economic Zone' land from and out of the larger piece of land bearing Survey no 64(part), lying, being and situated at Madhapur Village, Serilingampally Mandal, Ranga Reddy District, Hyderabad (Sundew Properties Limited)	5,000	1	3,305	1	335	5	-	3,645	12,846	0.73	2.57
Secured_listed_rated_secured_non-cumulative_taxable_transferable, redeemable non-convertible debentures ("Mindspace REIT Green Bond 1") *	First and exclusive charge registered by way of equitable mortgage (including receivables arising therefrom) on the aggregate leasable area of approximately 1 067 million square feet or thereabouts in buildings no 5B and 9 of Mindspace Madhapur under SPV limited. Properties Limited (approx 245,977 sq. ft in building no 5B and approx 821,717 building no 9) together with the proportionate undivided right, title and interest in (i) the notionally demarcated land admeasuring approximately 7,169 90 square metres (equivalent to 1.7717 acres) on which Building 5B is situated, and (ii) the notionally demarcated land admeasuring approximately 16,871.82 square metres (equivalent to 4.17 acres) on which Building 9 is situated.	5,500	,	1.048	174	15	25	•	1,247	11,996	0.23	2 19
Secured, listed, rated, non-cumulative, taxable, transferable, redeemable non-convertible debentures (NCD Series 6)	a) first ranking sole and exclusive security interest, by way of a registered simple mortgage on identified units in buildings 6, 7 and 8 of Commerzene Yerwada adding to a cumulative carpet area of approximately 0 7msf across these 3 buildings at Commerzene Yerwada. Pune along with the common areas, usage and access rights appurtenant to the units mortgaged in Buildings 6, 7 and 8 as mentioned in the trust deed, situated on a notionally demarcated land admeasuring approximately 26,162 square metres. Forming part of a portion of land larger land admeasuring 1,03,919 square metres (after deducting 21 square metres for road from total extent of 1,03,940 square metres) at Village Yerwada, Taluka Haveli, District Pune and within the limits of Pune Municipal Corporation	5,000	1	2,373	III	48	13	-	2,446	10.917	0.49	2 19
Secured, listed, rated, non-cumulative, taxable, transferable, redeemable non-convertible debentures (NCD Series 7)	first ranking sole and exclusive security interest, by way of an equitable mortgage on identified units in buildings 2A, 2B and 10 of Mindspace Madhapur adding to a cumulative carpet area of approximately 0.73 msf across these 3 buildings in buildings 2A, 2B and 10 as mentioned in the trust deed, situated on a notionally demarcated land admeasuring approximately 36,258 square metres, being and situated at Mindspace Madhapur, Madhapur Village. Serilingampally Mandal, Ranga Reddy District, Hyderabad	5,000	3	865	192	*	42	÷	1.099	11,382	0.22	2.28
Secured, listed, rated, non-cumulative, taxable, transferable, edeemable non-convertible debentures (NCD Series 8)	first ranking sole and exclusive security interest, by way of an equitable mortgage on identified units in buildings 1, 4, 5 and Amenity building of Commerzone Yerwada adding to a cumulative leasable area of approximately 0.55 msf and carpet area of c.0.43 msf across these 4 buildings in buildings as mentioned in the trust deed, situated on a notionally demarcated land admeasuring approximately 27,826 square metres, being and situated at Village Yerawada, Taluka Haveli, District Pune and within the limits of Pune Municipal Corporation, and bounded as follows	3,400	1	1,669		176	2	2.8	1,847	6,233	0.54	1.83
This certificate is issued for the NCD 3 and accordingly Sec		40,658	805	16,787	472	579	120		17,958	76.636	0.69	2.24

^{*} This certificate is issued for the NCD 3 and accordingly Security cover ratio for NCD 3 is 2.22





Statement of Security Cover and Compliance Status of Financial Covenants for the year ended and as at 31 March 2024

c) Compliance of all the covenants of the issue in respect of listed debt securities of the Trust:

We have examined the compliances made by the listed entity in respect of the covenants of the issue of the listed debt securities (NCD's) and certify that the such covenants of the issue have been complied by the entity. Compliance with other financial covenant as per debenture trustee deed are disclosed below:

I. Other covenants at Mindspace Business Parks REIT (the "REIT") Consolidated level

Particulars	Rs. in million
Gross Debt to EBITDA before regulatory income and expenses	AS, in military
Gross Debt (A) [Refer Note 3 & 5]	70 / 10
EBITDA before regulatory income and expense for the year ended 31 March 2024 (B) [Refer Note 1 & 2]	70,618
Gross Debt to EBITDA before regulatory income and expenses (A)/(B)	17,988
Maximum Gross Debt to EBITDA before regulatory income and expenses as per Debenture Trust Deed for the aforesaid debentures	3.93
and expenses as per Debenture Trust Deed for the aforesaid debentures	5.00
Loan to Value Ratio	
Gross Debt	- All City
Cash & Cash Equivalents	70,618
Loan (C)	3,250
Value of asset (D) [Refer Note 6]	67,368
Loan to Value Ratio (C)(D)	3,12,048
	22%
Maximum Loan to Value ratio as per Debenture Trust Deed for the aforesaid debentures	49%

ii. Other covenants at Gigaplex Estate Private Limited, Asset Special Purpose Vehicle (SPV) level

Particulars.	Rs, in million
Gross Debt to EBITDA before regulatory income and expenses	As, at million
Gross Debt (A) [Refer Note 4 & 5]	W 224
EBITDA before regulatory income and expense for the year ended 31 March 2024 (B) [Refer Note & 2]	7,267
Gross Debt to EBITDA before regulatory income and expenses (A)/(B)	2,456
Maximum Gross Debt to FRITDA before regulatory income.	2.96
Maximum Gross Debt to EBITDA before regulatory income and expenses not exceeding 5,00x as per Debenture Trust Deed for the aforesaid debentures	5.00
	3.00
Loan to Value Ratio	
Gross Debt	7377
.ess : Cash & Cash Equivalents	7,267
oan (C)	
Value of asset (D) [Refer Note 7]	7,266
Loan to Value Ratio (C)/(D)	48,021
Maximum Loan to Value ratio not exceeding 49% as per Debenture Trust Deed for the aforesaid debentures	15%
court to pane the state of the partition at the 25 per penenture 1 rust Deed for the aforesaid debentures	49%

Notes

- t EBITDA is determined on the basis of earnings before interest, depreciation and amortisation and tax after extinguishing the movement in all regulatory deferral account balances from other income and expenses

- 2 EBITDA is for the year ended from 1 April 2023 to 31 March 2024
 3 Gross debt for REIT is external financial indebtedness availed including interest on the basis of its consolidated financial statements
 4 Gross debt for Asset SPV is external financial indebtedness availed including interest on the basis of its standalone financial statements
- 4 Gross debt for Asset SPV is external innancial indebtedness availed including interest on the basis of its standatione financial statements

 5 Gross Debt includes amortization charges recorded as per Ind-AS in the financial statements

 6 Value of asset at consolidated level for the purpose of this calculation is fair value of investment properties, investment properties under construction and fair value of Camplus

 7 Value of asset at Asset SPV level for the purpose of this calculation is fair value of investment properties and investment properties under construction.

For and on behalf of K Raheja Corp Investment Managers Private Limited (Formerly known as K Raheja Corp Investment Managers LLP)

(acting as Manager of Mindspace Business Parks REIT)

Preeti Chheda Chief Financial Officer 30 April 2024

Place Mumbai

Chartered Accountants Lotus Corporate Park 1st Floor, Wing A- G CTS No.185/A, Jay Coach Off Western Express Highway Goregaon (East) Mumbai - 400 063 Maharashtra. India

Tel: +91 22 6245 1000 Fax: +91 22 6245 1001

REF: NVS/2023-24/060

Independent Auditor's Certificate on "Statement of Security Cover and Compliance Status of Financial Covenants" ("the Statement") in respect of Non-Convertible Debentures Series 4 of the Trust for the year ended and as at 31 March 2024

To,

The Board of Directors,

K. Raheja Corp Investment Managers Private Limited (formerly known as K Raheja Corp Investment Managers LLP) (The "Investment Manager")

(Acting in capacity as the Investment Manager of Mindspace Business Parks REIT)

Plot No. C -30, Block 'G',

Opp. SIDBI, Bandra Kurla Complex,

Bandra (East), Mumbai 400051

- 1. This certificate is issued in accordance with the terms of our engagement letter dated 18 July 2023.
- 2. We, Deloitte Haskins & Sells LLP, Chartered Accountants, the Statutory Auditors of Mindspace Business Parks REIT ("the Trust"/ "REIT"), have been requested by the Management of the Trust to certify the Statement in respect of Non-Convertible Debentures Series 4 of the Trust for the year ended and as at 31 March 2024.

The Statement is prepared by the Management of Investment Manager from the audited books of account and other relevant records and documents maintained by the Trust and its subsidiaries (REIT SPVs) as at 31 March 2024 pursuant to requirements of Circular no. SEBI / HO / MIRSD / MIRSD _ CRADT / CIR / P / 2022 / 67 dated May 19, 2022 issued by Securities and Exchange Board of India in terms of Regulation 54 read with Regulation 56(1)(d) of Securities and Exchange Board of India (Listing Obligations and Disclosure Requirements) Regulations, 2015 and Regulation 15(1)(t) of Securities and Exchange Board of India (Debenture Trustees) Regulations, 1993 (hereinafter referred together as "the SEBI Regulations"), as amended, for the purpose of submission to Catalyst Trusteeship Limited, Debenture Trustee of the above mentioned Non-Convertible Debentures Series 4 (hereinafter referred to as "the Debenture Trustee")/Stock exchanges. The responsibility for compiling the information contained in the Statement is of the Management of the Investment Manager and the same is initialed by us for identification purposes only.

Management's Responsibility

- 3. The preparation of the Statement is the responsibility of the Management of the Investment Manager, including the preparation and maintenance of all accounting and other relevant supporting records and documents. This responsibility includes collecting, collating, validating data and design, implementation and maintenance of internal control relevant to the preparation and presentation of the Statement and applying an appropriate basis of preparation; and making estimates that are reasonable in the circumstances. The management is solely and entirely responsible for determining the fair value of the assets included in the statement.
- 4. The Management of the Investment Manager is also responsible for ensuring that the Trust complies with all the relevant requirements of the SEBI Regulations and Debenture Trust Deed for providing all relevant information to the Debenture Trustees and for complying with all the covenants as prescribed in the Debenture Trust Deed.

Auditor's Responsibility

- 5. Pursuant to the requirements of Circular no. SEBI / HO / MIRSD / MIRSD _ CRADT / CIR / P / 2022 / 67 dated May 19, 2022 issued by Securities and Exchange Board of India, our responsibility for the purpose of this certificate is to provide a limited assurance on whether the details included in the Statement related to the Trust in respect of the Non Convertible Debentures Series 4 for the year ended and as at 31 March 2024 have been accurately extracted from the audited books of account and other relevant records and documents maintained by the Trust and REIT SPVs. This did not include the evaluation of adherence by the Trust and REIT SPVs with all the applicable guidelines of the SEBI Regulations.
- 6. The engagement involves performing procedures to obtain sufficient appropriate evidence to provide limited assurance on the Statement as mentioned in paragraph 5 above. The procedures performed vary in nature and timing from, and are less in extent than for, a reasonable assurance engagement. Consequently, the level of assurance obtained in a limited assurance engagement is substantially lower than the assurance that would have been obtained had a reasonable assurance engagement been performed.

Accordingly, we have performed the following procedures in relation to verification of the Statement:

- a) Read the Statement received from the management of Investment manager.
- b) Traced the book value of assets from the audited books of account of the Trust as at 31 March 2024 and other relevant records and documents maintained by the Trust, in the normal course of its business.
- c) Reviewed the Debenture Trust Deed to understand the nature of charge (viz. exclusive charge or pari-passu charge) on assets.
- d) Obtained Register of Charges filed by the REIT SPVs as per the requirements of the Companies Act, 2013 to confirm the disclosure of the secured assets.
- e) Obtained a confirmation provided by management of Sundew Properties Limited ("REIT SPV") for the book value of assets against which Non-Convertible Debentures Series 4 are mortgaged and traced to the book value of assets included in the Statement of security cover.
- f) Obtained a confirmation provided by management of Mindspace Business Private Limited, Intime Properties Limited, Gigaplex Estate Private Limited and K. Raheja IT Park (Hyderabad) Limited ("REIT SPVs") for the book value of assets against which other Debt Securities are mortgaged and traced to the book value of assets included in Table II – Security cover on consolidated basis for the listed entity.
- g) Performed necessary inquiries with the management and obtained necessary representations.
- h) Tested the arithmetical accuracy of the information included in the Statement.
- i) Traced the fair value of the assets from the Valuation report issued by valuers provided to us by the Management on which we have placed reliance.
- j) Obtained the working prepared by the Management for compliance with the relevant ratios related to the Trust and REIT SPVs and recomputed the ratios.

The audited financial statements for the year ended 31 March 2024, have been audited by us, on which we have issued unmodified opinion vide our report dated 30 April 2024. Our audit of these financial statements was conducted in accordance with the Standard on Auditing("SAs") and other applicable authoritative pronouncements, issued by the Institute of Chartered Accountants of India ("ICAI"). This Standard requires that we plan and perform the audit to obtain reasonable assurance about whether the financial statements are free from material misstatement.

- 7. We conducted our examination and obtained the explanations in accordance with the Guidance Note on Reports or Certificates for Special Purposes issued by the ICAI. This Guidance Note requires that we comply with the ethical requirements of the Code of Ethics issued by the ICAI.
- 8. We have complied with the relevant applicable requirements of the Standard on Quality Control (SQC) 1, Quality Control for Firms that Perform Audits and Review Historical Financial Information, and Other Assurance and Related Services Engagements.

Conclusion

9. Based on the procedures performed as referred to in paragraph 6 above and according to the information, explanations and representation provided to us by the Management of the Investment Manager, nothing has come to our attention that causes us to believe that the details included in the Statement read with the notes related to the Trust have not been accurately extracted from audited books of account of the Trust and REIT SPVs for the year ended and as at 31 March2024 and other relevant records and documents maintained by the Trust and REIT SPVs.

Restriction on Use and Distribution

10. This certificate is addressed and provided to the Board of Directors of the Investment Manager solely for the purpose of submission to the Stock exchanges/Debenture Trustee and should not be used by any other person or for any other purposes without our prior consent in writing. Accordingly, we do not accept or assume any liability or any duty of care for any other purpose or to any other person to whom this certificate is shown or into whose hands it may come without our prior consent in writing.

For **DELOITTE HASKINS & SELLS LLP**

Chartered Accountants (Firm's Registration No.117366W / W-100018)

> Digitally signed by Nilesh Nilesh Vasant Shah Vasant Shah Date: 2024.04.30 13:43:06 +05'30'

Nilesh Shah

Partner Membership No. 49660

UDIN: 24049660BKFRQN9074

Place: Mumbai Date: 30 April 2024

Statement of Security Cover and Compliance Status of Financial Covenants for the year ended and as at 31 March 2024

a. The listed entity viz. Mindspace Business Parks REIT ("Mindspace REIT" / "REIT") through its manager K Raheja Corp Investment Managers LLP), ("Manager"), has vide its Executive Committee Meeting dated 19 July 2022, has issued the following listed debt securities:

| Secured | Jacobs | Private | Private

ISIN	Private Placement/Public Issue	Secured/Unsecured	Sanctioned amount (Rs. in Million)
INE0CCU07066	Private Placement	Secured	5,000

b. Security Cover for listed debt securities at Stadalone level:

The financial information as at 31 March 2024 has been extracted from the audited books of account for the year ended 31 March 2024 and other records of the REIT and Sundew Properties Limited ("Sundew/ REIT SPV") (the "books of account and other records of REIT and Sundew").

Column A	Column B	Column C	Column D	Column E	Column F	Column G	Column H	Column I	Column J	Column K	Column L	Column M	Column N	Column O
		Exclusive Charge	Exclusive Charge	Pari- Passu Charge	Pari- Passu Charge	Pari- Passu Charge	Assets not offered as Security	Eliminati on (amount in negative)	(Total C to I)		Related to or	ly those items cov	vered by this certificate	
Particulars	Description of asset for which this certificate relate	Debt for which this certificate being issued	Other Secured Debt	Debt for which this certifica te being issued	Assets shared by pari passu debt holder (includes debt for which this certificate is issued & other debt with pari-passu charge)	Other assets on which there is pari- Passu charge (excluding items covered in column F)		debt amount considere d more than once (due to exclusive plus pari passu charge)		Market Value for Assets charged on Exclusive basis	Carrying /book value for exclusive charge assets where market value is not ascertainable or applicable (For Eg. Bank Balance, DSRA market value is not applicable)	Market Value for Pari passu charge Assetsviii Relating to Column F	Carrying value/book value for pari passu charge assets where market value is not ascertainable or applicable (For Eg. Bank Balance, DSRA market value is not applicable)	Total Value(=K+L+M N)
(Rs. In Million)		Book Value	Book Value	Yes/ No	Book Value	Book Value	7 - 7 - 1				The second second			
ASSETS														
Property, Plant and Equipment/ Investment Property	NA	NA	NA	No	NA	NA	2	NA		NA	NA	NA	NA NA	
Capital Work-in- Progress	NA	NA	NA	No	NA	NA		NA		NA	NA.	NA	NA	
Right of Use Assets	NA	NA	NA	No	NA	NA		NA		NA	NA	NA	NA	
Goodwill	NA	NA	NA	No	NA	NA		NA	[F	NA	NA	NA	NA	
Intangible Assets	NA	NA	NA	No	NA	NA		NA		NA	NA	NA	NA	
Intangible Assets under Development	NA	NA	NA	No	NA	NA		NA	720	NA	NA	NA	NA	
Investment	NA	NA	NA	No	NA	NA	1.54.103	NA	1.54.103	NA	NA	NA	NA	
Investment Property (Note 6, 7, 2 and 10)	Note 8	3,305	NA	No	NA	NA	15	(3,305)			NA	NA	NA	
Investment Property under Construction (Note10)	Note 8	1	NA	No	NA	NA		(1)		12,846	NA	NA	NA	12,84
Finance Lease (Note 10)	Note 8	335		No	NA	NA		(335)			NA	NA	NA	
Loans	NA	NA	NA	No	NA	NA	43,818	NA	43,818	NA	NA	NA	NA	
Inventories	NA NA	-	NA	No	NA	NA	-	NA	-	NA	15	NA	NA	
Trade Receivables (Note 4, 5 and 2)	Note 8	5	NA	No	NA	NA		(5)		NA	5	1.74	NA	
Cash and Cash Equivalents (Note 11)	NA	NA	NA	No	NA	NA	3.038		3,038	NA	NA	NA	NA	
Bank Balances other than Cash andCash Equivalents (Note 1	NA	NA	NA	No	NA	NA		NA	240	NA	NA	NA	NA	
Others (Note 9)	NA	NA NA	NA	No	NA	NA	952		952	NA	NA	NA	NA	
Total		3,645				-	2.01.911	(3.645)	2,01,911	12,846	5	1.00	-	12,85
LIABILITIES														
Debt securities to which this certificatepertains (Note 1)	Secured. listed, senior, taxable, non- cumulative, rated, redeemable non-convertible debentures (NCD Series 4)	5.000	NA	No	NA	NA	NA	(24)	4.976	NA	NA	NA	NA	
Other debt sharing pari-passu charge withabove debt	NA		NA	No	NA	NA	NA.	NA	120	NA	NA	NA	NA	
Other Debt (Note 3 and 10A)	NA		28.314	No	NA	4.986	1,446	(4.986)	29,760	NA	NA	NA	NA NA	
Subordinated debt	NA		NA	No	NA	NA	NA	NA	130	NA	NA	NA	NA	
Borrowings	NA	not to be filled	NA	No	NA	NA	NA	NA	(4)	NA	NA	NA	NA	
Bank	NA	not to be filled	NA	No	NA	NA	NA	NA	121	NA	NA	NA	NA	
Deht Securities	NA		NA	No	NA	NA	NA	NA		NA	NA	NA	NA	
Others	NA NA		NA	No	NA	NA	NA	NA		NA	NA	NA	NA	
Trade payahles	NA		NA	No	NA	NA	15	NA	15	NA	NA	NA	NA	
Lease Liabilities	NA		NA	No	NA	NA	NA	NA	(40	NA	NA	NA	NA	
Provisions	NA		NA	No	NA	NA	NA	NA	727	NA	NA	NA	NA	
Accrued Interest on Deht	NA NA	1	795	No	NA	9	34	(9)	830					
Others	NA	NA	NA	No	NA	NA	62	NA	62	NA	NA	NA	NA	
Total)÷	5,001	29,109		(*	4,995	1,557	(5,020)	35,643			-		
Cover on Book Value		0.73			NA				ļ					
Cover on Market Value (Note 7)		2.57 Exclusive Security			NA Pari-Passu Security									
		Cover Ratio			Cover Ratio									

Note 1: Value of NCD excludes Ind AS adjustment amounting to Rs. 24 million which is eliminated to ensure liability is reconciled with balance sheet

Note 2: For the purpose of the preparation of the table above, we have considered book value of assets Secured which are in the books of Sundew Properties Limited (Subsidiary/ REIT SPV). We have eliminated the same through column I to reconcile with financials

Note 3: Other debts are secured against assets of other REIT SPVs which are disclosed in Table II - Security cover on consolidated basis.

Note 4: While determining outstanding receivables as on 31 March 2024, the balances considered are net of advances, if any Also, common area maintenance charges and other utility charges payable by the tenant with respect to the maintenance of the Mortgaged Properties are included.

Note 5: The above receivables are with respect to the mortgaged properties only. Fair value of receivable approximates its carrying value.

Note 6: Book value of Investment Property is written down value of the secured asset. The common cost which is not identifiable against secured asset is not allocated (including cost of Power Assets). Further, Ind AS adjustment are not considered on secured assets.

Note 7: Market value of secured assets has been calculated as per the requirement of the Debenture Trust Deed

Note 8: First ranking sole and exclusive security interest by way of an equitable mortgage on carpet area of approximately 17414.77 square metres (equivalent to 4 30 acres), forming part of a portion of land admeasuring 14.02 hectares equivalent to 34.64 acres or thereabout declared as "Special Economic Zone" land from and out of the larger piece of land bearing Survey no. 64(part). lying, being and situated at Madhapur Village, Serilingampally Mandal, Ranga Reddy District, Hyderabad, (Sundew Properties Limited)

Note 9: Assets which are not identifiable at the building level but are mortgaged against the debt/borrowing have not been bifurcated/ disclosed separately. Note 10. The market value of the security has been considered based on the valuation reports issued by an independent valuer as at 31 March 2024.

Note 10A: other debt includes commercial paper issued during Q3 FY 2023-2024

Note 11. The monies lying to the credit of Escrow account as set out under the Mortgage Documents is excluded for computing Security cover in the above table.







Statement of Security Cover and Compliance Status of Financial Covenants for the year ended and as at 31 March 2024

b. Security Cover on Consolidated basis for listed debt securities:

Table II - Security cover on Consolidated basis for the listed entity

Column A	Column B	Column C	Column D	Column E	Column F	Column G	Column H	Column I	Column J	Column K	Column L	Column M	Column N	Column O
		Exclusive Charge	Exclusive Charge	Pari- Passu Charge	Pari-Passu Charge	Pari- Passu Charge	Assets not offered as Security	Elimination (amount in negative)	(Total C to I)		Related to only	those items covere	d by this certificate	
Particulars	Description of asset for which this certificate relate	Debt for which this certificate being issued	Other Secured Debt	Debt for which this certifica te being issued	Assets shared by pari- passu debt holder (includes debt for which this certificate is issued & other debt with pari-passu charge)			debt amount considere d more than once (due to exclusive plus pari passa charge)		Market Value for Assets charged on Exclusive basis	Carrying /book value for exclusive charge assets where market value is not ascertainable or applicable (For Eg. Bank Balance, DSRA market value is not applicable)	Market Value for Pari passu charge Assetsviii Relating to Column F	Carrying value/book value for pari passu charge assets where market value is not ascertainable or applicable (For Eg. Bank Balance, DSRA market value is not applicable)	Total Value(=K+L+N N)
(Rs. In Million)		Book Value	Book Value	Yes/No	Book Value	Book Value	1 2 7 7					100		-
ASSETS														
Property, Plant and Equipment/ Investment Property	NA	NA NA	NA	No	NA	NA	3	NA	-	NA	NA	NA	NA	
Capital Work-in- Progress	NA	NA NA	NA	No	NA	NA		NA		NA	NA NA	NA	NA NA	
Right of Use Assets	NA	NA NA	NA	No	NA	NA		NA		NA	NA	NA	NA	
Goodwill	NA NA	NA	NA	No	NA	NA	3	NA		NA	NA	NA	NA	
Intangible Assets	NA NA	NA.	NA	No	NA	NA		NA	-	NA	NA	NA	NA	
Intangible Assets under Development	NA NA	NA NA	NA NA	No	NA NA	NA		NA		NA	NA	NA	NA	
Investment	NA	NA NA	NA	No -	NA NA	NA	1,54,103	NA	1,54,103	NA	NA	NA	NA	
Investment Property (Note 6, 7, 2, 8 and 11)	Note 11	15,311	NA	No	1,476	NA .		(16,787)			NA	NA	NA	
Investment Property under Construction	Note 11	390	NA NA	No	82	NA.		(472)		76,636		NA	NA	76,63
Finance Lease	Note 11	579	NA	No	NA	NA		(579)			NA	NA	NA	1
Loans	NA NA	NA NA	NA	No	NA	NA	43,818		43,818	NA	NA	NA	NA NA	
Inventories	Note 11	3.4	NA	No	NA	NA NA				NA	*	NA	NA.	
Trade Receivables (Note 4, 5 and 2)	Note 11	120	NA	No	NA	NA NA		(120)		NA	120		NA:	I.
Cash and Cash Equivalents (Note 9)	NA NA	NA	NA	No	NA	NA	3,038		3,038		NA	NA	NA.	
Bank Balances other than Cash and	NA	NA	NA	N-	NA	NIA								
Cash Equivalents (Note 9)	na.	NA NA	NA	No	NA	NA.	-	NA		NA	NA NA	NA	NA	1
Others (Note 3)	NA	NA	NA	No	NA	NA	952	NA	952	NA	NA	NA	NA	
Total	2	16,399		4	1.558	- 2	2,01,911		2.01.911	76,636			i iii	76.75
							2,234,77		2012711	70,030	120			70.7.
LIABILITIES														
Debt securities to which this certificate	Note 10	32.400	NIA	N										
ertains (Note 1)	Note 10	33,400	NA	No	NA	NA	NA	(110)	33,290	NA	NA NA	NA	NA NA	
Other debt sharing pari-passu charge with	NA		NA	- 1										
bove debt (Note 10)	INA		NA	Yes	7,258	NA	NA	(7,258)	3	NA	NA	NA	NA	
Other Debt (Note 10A)	NA		NA	No	NA	NA	1,446	NA	1,446	NA	NA	NA	NA	
Subordinated deht	NA:		NA	No	NA	NA	NA	NA	- 5	NA	NA NA	NA	NA	
Вотоміпу	NA	not to be filled	NA	No :	NA	NA	NA	NA	2	NA	NA	NA	NA NA	
Bank	NA		NA	No	NA	NA	NA	NA NA	120	NA.	NA NA	NA NA	NA NA	
Dehr Securities	NA		NA	No	NA	NA	NA	NA NA		NA.	NA NA	NA NA	NA NA	
Others	NA		NA	No	NA NA	NA	NA	NA NA	3	NA	NA NA	NA NA	NA NA	
Trade payables	NA		NA	No	NA	NA	15		15		NA NA	NA NA	NA NA	
Lease Liabilities	NA		NA	No	NA	NA	NA I	NA I	13	NA	NA NA	NA NA	NA NA	
Provisions	NA		NA	No	NA	NA	NA	NA.	- 1	NA	NA NA	NA NA	NA NA	
Accrued Interest on Debt	NA	796	NA	No	9	NA	34	(9)	830	NA NA	NA NA	NA NA	NA NA	
Others	NA.	NA	NA	No	NA	NA	62	5.7	62		NA NA	NA NA	NA NA	
l'Otal		34,196		3 -	7,267		1,557		35,643		IVA	LVA	INA.	
Cover on Book Value		0.48			0.21		1,007	(1311)	33,043		-			
Over on Market Value (Note 7 and 11)		2 24			Note 7									-
									-					
		Exclusive Security Cover Ratio			Pari-Passu Security									1
					Cover Ratio									(

Note 1: Ind AS adjustment amounting to Rs 110 million is disclosed in Column I to reconcile the balance of NCDs/MLDs/GBs with financial statements.

Note 2: For the purpose of the preparation of the table above, we have considered book value of assets Secured which are in the books of REIT SPVs. We have eliminated the same through column I to reconcile with financials

Note 2: For the purpose of the preparation of the table above, we have considered book value of assets Secured which are in the books of REII SPYS. We have eliminated the same through column I to reconcile with financials.

Note 3: Assets which are not identifiable at the building level but are mortgaged against the debt/borrowing have not been bifurcated/ disclosed separately.

Note 4: While determining outstanding receivables as on 31 March 2024, the balances considered are net of advances, if any. Also, common area maintenance charges and other utility charges payable by the tenant with respect to the maintenance of the Mortgaged Properties are included. Note 5: The above receivables are with respect to the mortgaged properties only. Fair value of receivable approximates its carrying value.

Note 6: Book value of Investment Property is written down value of the secured asset. The common cost which is not identifiable against secured asset is not allocated (including cost of Power Assets). Further, Ind AS adjustment are not considered on secured assets.

Note 7: Market value of Identified Secured Assets as defined in the Debenture Trust Deed has been considered for the purpose of calculation of security cover in connection with exclusive and Pari passu charge of Non-Convertible Debenture Series 3.

Note 8. The market value of the security has been considered based on the valuation reports issued by an independent valuer for the value as at 31 March 2024 except for NCD 6 and NCD 8 where valuation date is 1 April 2024 and 31 January 2024 respectively. Note 9. The monies lying to the credit of Escrow account as set out under the Mortgage Documents is excluded for computing Security cover in the above table.

Note 10: There are other borrowings in the books of REIT SPV which are sharing the same Pari Passu secured assets and Hence amount of such other debts has been disclosed and then eliminated from column I to reconcile with financials

Note 10A: other debt includes commercial paper issued during Q3 FY 2023-2024.







Mindspace Business Parks REIT
Statement of Security Cover and Compliance Status of Financial Covenants for the year ended and as at 31 March 2024
Note 11: Summary of all the debts, security, book value and Market value.

(Rs. In Million)	the area for fully											
Nume of Debt (NCDs/MLDs)	Security US DIST # 2015 Fig. 1	Debt at Face value excluding	Accrued Interest	Investment	Investment Property under	Finance Lease	Trade	Inventory	Total	Market Value	Ratio Book Value	Market Value
0 year G-Sec linked secured, listed, senior, taxable, on-cumulative, rated, principal protected – market inked, redeemable, non-convertible debentures "Market Linked Debentures / MLD Series 2")	First and exclusive charge being created by way of equitable mortgage on the aggregate leasable area of approximately 13,71,442 Sq. Ft. or thereabouts in buildings no. 12A and Units of Building 12B of Madhapur, Hyderabad (approx. 12,69,140 sq. ft. in building no. 12A and approx. 1,02,302 sq. ft. in building no. 12B) together with the proportionate undivided right, title and interest in the notionally demarcated land admeasuring approximately 29,842 sq. mrs on which the said two building no. 12A and 12B, out of all those pieces and parcels of larger land that are situated, lying and being in Madhapur Village, Senlingampally Mandal, Ranga Reddy District, Hyderabad ("Mortgaged Properties"), for MLD Series 2 (Sundew Properties Limited).		791	1,591	Construction 10		Receivables 22	inventory	1,622		0.36	2.2
Secured, listed, senior, taxable, non-cumulative, ated, redeemable non-convertible debentures (NCD Series 2)	a) First and exclusive charge being registered by way of simple mortgage (including receivables arising therefrom) on the aggregate leasable area of approximately 151,460 Sq. Ft or thereabouts in building no. 4 of Commerzone Yerawada together with the proportionate undivided right, title and interest in the notionally demarcated land admeasuring approximately 9,561 sq. mtrs on which the said building out of all those pieces and parcels of larger land that are situated, lying and being in Village Yerawada, Taluka Haveli, District Pune ("Mortgaged Properties") of NCD Series 2 (Mindspace Business Park Private Limited)		٠	325	*	21	3		348	1,911	0.46	2.5
Secured, listed, senior, taxable, non-cumulative, rated, redeemable non-convertible debentures (NCD Series 3) (Note 10)	a) First and exclusive charge being registered by way of simple mortgage on the carpet area of approximately 5,52,974 Sq. Ft. (save and except entire 2nd floor admeasuring 11,883 Sq. Ft. carpet area in building no 2) (the building no 2) situated on the Mortgage land along with proportionate covered and open parking spaces, in Building 2 together with all the beneficial rights, title and interest of the Assets SFV in appurtenant to Building 2 and all erections. The Building 2 is situated on a portion of the Mortgage Land admeasuring 8.04 Heetares, which portion is notified as a Special Economic Zone & first and exclusive charge being registered by way of simple mortgage on the identified units with aggregating to carpet area of approximately 4,61,527 Sq. Ft. (identified units of building no 3) situated on the Mortgage land along with proportionate covered and open parking spaces, in Building 3 together with all the beneficial rights, title and		F	4,135	3		7	-	4,146	[80,1]	0.83	2.22
	interest of the Assets SPV in appurtenant to Building 3 and all erections ("Mortgaged Properties") of NCD Series 3 as further detailed in transaction documents. A first ranking pari passu charge by way of a simple mortgage over the Mortgaged Land as further detailed in transaction documents. (Gigaplex Estate Private Limited)	7,258	9	1,476	82	ē		-	1,558	Note 7	0 21	Note 7
Secured, listed, senior, taxable, non-cumulative, rated. redeemable non-convertible debentures (NCD Series 4)*	a) First ranking sole and exclusive security interest by way of an equitable mortgage on carpet area of approximately 779,466 sq ft in building 12 D (identified units in building) along with the common areas, usage and access rights appurenant to the units mortgaged in Building 12D as mentioned in the trust deet, situated on a notionally demarcated land admeasuring approximately 17414.77 square metres (equivalent to 4.30 acres), forming part of a portion of land admeasuring 14.02 hectares equivalent to 34.64 acres or thereabout declared as "Special Economic Zone" land from and out of the larger piece of land bearing Survey no 64(part). Iying, being and situated at Madhapur Village, Serilingampally Mandal, Ranga Reddy District, Hyderabad (Sundew Properties Limited)		1	3,305	1	335	5	-	3,645	12,846	0.73	2.57
Secured, listed, rated, secured, non-cumulative, taxable, transferable, redeemable non-convertible debentures ("Mindspace REIT Green Bond 1")	First and exclusive charge registered by way of equitable mortgage (including receivables ansing therefrom) on the aggregate leasable area of approximately 1 067 million square feet or thereabouts in buildings no 5B and 9 of Mindspace Madhapur under SPV Intime Properties Limited (approx. 245,977 sq. ft. in building no 5B and approx. 821,717 building no 9) together with the proportionate undivided right, title and interest in (i) the notionally demarcated land admeasuring approximately 7,169 90 square metres (equivalent to 1.7717 acres) on which Building 5B is situated. and (ii) the notionally demarcated land admeasuring approximately 16,871.82 square metres (equivalent to 4.17 acres) on which Building 9 is situated.		1	1,048	174	æ	25	e.,	1.247	11,996	0 23	2.19
Secured, listed, rated, non-cumulative, taxable, ransferable, redeemable non-convertible debentures NCD Series 6)	a) first ranking sole and exclusive security interest, by way of a registered simple mortgage on identified units in buildings 6, 7 and 8 of Commerzone Yerwada adding to a cumulative carpet area of approximately 0.7msf across these 3 buildings at Commerzone Yerwada, Pune along with the common areas, usage and access rights appurenant to the units mortgaged in Buildings 6, 7 and 8 as mentioned in the trust deed, situated on a notionally demarcated land admeasuring approximately 26,162 square metres, forming part of a portion of land larger land admeasuring 1,03,919 square metres (after deducting 21 square metres for road from total extent of 1,03,940 square metres) at Village Yerwada, Taluka Haveli, District Pune and within the limits of Pune Municipal Corporation.		Ţ	2.373	11	48	13	:=	2,446	10,917	0 49	2 19
secured, listed, rated, non-cumulative, taxable, ransferable, redeemable non-convertible debentures NCD Series 7)	first ranking sole and exclusive security interest, by way of an equitable mortgage on identified units in buildings 2A, 2B and 10 of Mindspace Madhapur adding to a cumulative carpet area of approximately 0.73 msf across these 3 buildings in buildings 2A, 2B and 10 as mentioned in the trust deed, situated on a notionally demarcated land admeasuring approximately 36,258 square metres, being and situated at Mindspace Madhapur, Madhapur Village, Serilingampally Mandal, Ranga Reddy District, Hyderabad		- 1	865	192		42	72	1,099	11,382	0.22	2.28
secured, listed, rated, non-cumulative, taxable, ransferable, redeemable non-convertible debentures NCD Series 8)	first ranking sole and exclusive security interest, by way of an equitable mortgage on identified units in buildings 1, 4, 5 and Amenity building of Commerzone Yerwada adding to a cumulative leasable area of approximately 0.55 msf and carpet area of c.0.43 msf across these 4 buildings in buildings as mentioned in the trust deed, situated on a notionally demarcated land admeasuring approximately 27,826 square metres, being and situated at Village Yerawada, Taluka Haveli, District Pune and within the limits of Pune Municipal Corporation, and bounded as follows		1	1,669		176	2	·	1,847	6,233	0.54	1 83
	ngly Security cover ratio for NCD 4 is 2.57	40,658	805	16,787	472	579	120	2	17,958	76,636	0.69	2.24

^{*} This certificate is issued for the NCD 4 and accordingly Security cover ratio for NCD 4 is 2.57





Statement of Security Cover and Compliance Status of Financial Covenants for the year ended and as at 31 March 2024

c) Compliance of all the covenants of the issue in respect of listed debt securities of the Trust:

We have examined the compliances made by the listed entity in respect of the covenants of the issue of the listed debt securities (NCD's) and certify that the such covenants of the issue

I. Other covenants at Mindspace Business Parks REIT (the "REIT") Consolidated level

Particulars	Rs. in million
Net Debt to NOI before regulatory income and expenses	RS. III IIIIIIOII
Net Debt (A) [Refer Note 3 & 4]	67,368
NOI before regulatory income and expense for the year ended 31 March 2024 (B) [Refer Note 1 & 2]	
Net Debt to NOI before regulatory income and expenses (A)/(B)	19,181
Maximum Net Debt to NOI before regulatory income and expenses as per Debenture Trust Deed for the aforesaid debentures	5.00
Loan to Value Ratio	
Loan to Value Ratio Loan (C)	67.769
	67,368
Loan (C)	67,368 3,12,048 22%

Notes

- 1 Net operating income is determined on the basis of revenues from operation less: direct operating expenses which includes maintenance services expense, property tax, insurance expense, cost of materials sold and cost of power purchased, if any

Wichlied

- 2 Net operating income is for the year from 1 April 2023 to 31 March 2024
 3 Gross debt for REIT is external financial indebtedness availed including interest on the basis of its consolidated financial statements
 4 Gross Debt includes amortization charges recorded as per Ind-AS in the financial statements
- 5 Value of asset at consolidated level for the purpose of this calculation is fair value of investment properties, investment properties under construction and fair value of Camplus

For and on behalf of K Raheja Corp Investment Managers Private Limited (Formerly known as K Raheja

Corp Investment Managers LLP)

(acting as Manager of Mindspace Business Parks REIT)

Preeti Chheda Chief Financial Officer

30 April 2024 Place Mumbai

Chartered Accountants Lotus Corporate Park 1st Floor, Wing A- G CTS No.185/A, Jay Coach Off Western Express Highway Goregaon (East) Mumbai - 400 063 Maharashtra, India

Tel: +91 22 6245 1000 Fax: +91 22 6245 1001

REF: NVS/2023-24/061

Independent Auditor's Certificate on "Statement of Security Cover and Compliance Status of Financial Covenants" ("the Statement") in respect of Non-convertible debentures ("Green Bond 1") of the Trust for the year ended and as at 31 March 2024

To,
The Board of Directors,
K. Raheja Corp Investment Managers Private Limited (formerly known as K Raheja Corp
Investment Managers LLP) (The "Investment Manager")
(Acting in capacity as the Investment Manager of Mindspace Business Parks REIT)
Plot No. C -30, Block 'G',
Opp. SIDBI, Bandra Kurla Complex,
Bandra (East), Mumbai 400051

- 1. This certificate is issued in accordance with the terms of our engagement letter dated July 18, 2023.
- 2. We, Deloitte Haskins & Sells LLP, Chartered Accountants, the Statutory Auditors of Mindspace Business Parks REIT ("the Trust"/ "REIT"), have been requested by the Management of the Trust to certify the Statement in respect of Non-convertible debentures ("Green Bond 1") of the Trust for the year ended and as at 31 March 2024.

The Statement is prepared by the Management of Investment Manager from the audited books of account and other relevant records and documents maintained by the Trust and its subsidiaries (REIT SPVs) as at 31 December 2023 pursuant to requirements of Circular no. SEBI / HO / MIRSD / MIRSD _ CRADT / CIR / P / 2022 / 67 dated May 19, 2022 issued by Securities and Exchange Board of India in terms of Regulation 54 read with Regulation 56(1)(d) of Securities and Exchange Board of India (Listing Obligations and Disclosure Requirements) Regulations, 2015 and Regulation 15(1)(t) of Securities and Exchange Board of India (Debenture Trustees) Regulations, 1993 (hereinafter referred together as "the SEBI Regulations"), as amended, for the purpose of submission to Catalyst Trusteeship Limited, Debenture Trustee of the above mentioned Non-convertible debentures ("Green Bond 1") (hereinafter referred to as "the Debenture Trustee")/Stock exchanges. The responsibility for compiling the information contained in the Statement is of the Management of the Investment Manager and the same is initialed by us for identification purposes only.

Management's Responsibility

- 3. The preparation of the Statement is the responsibility of the Management of the Investment Manager, including the preparation and maintenance of all accounting and other relevant supporting records and documents. This responsibility includes collecting, collating, validating data and design, implementation and maintenance of internal control relevant to the preparation and presentation of the Statement and applying an appropriate basis of preparation; and making estimates that are reasonable in the circumstances. The management is solely and entirely responsible for determining the fair value of the assets included in the statement.
- 4. The Management of the Investment Manager is also responsible for ensuring that the Trust complies with all the relevant requirements of the SEBI Regulations and Debenture Trust Deed for providing all relevant information to the Debenture Trustees and for complying with all the covenants as prescribed in the Debenture Trust Deed.

Auditor's Responsibility

- 5. Pursuant to the requirements of Circular no. SEBI / HO / MIRSD / MIRSD _ CRADT / CIR / P / 2022 / 67 dated May 19, 2022 issued by Securities and Exchange Board of India, our responsibility for the purpose of this certificate is to provide a limited assurance on whether the details included in the Statement related to the Trust in respect of the Nonconvertible debentures ("Mindspace REIT Green Bond 1") for the year ended and as at 31 March 2024 have been accurately extracted from the audited books of account and other relevant records and documents maintained by the Trust and REIT SPVs . This did not include the evaluation of adherence by the Trust and REIT SPVs with all the applicable guidelines of the SEBI Regulations.
- 6. The engagement involves performing procedures to obtain sufficient appropriate evidence to provide limited assurance on the Statement as mentioned in paragraph 5 above. The procedures performed vary in nature and timing from, and are less in extent than for, a reasonable assurance engagement. Consequently, the level of assurance obtained in a limited assurance engagement is substantially lower than the assurance that would have been obtained had a reasonable assurance engagement been performed.

Accordingly, we have performed the following procedures in relation to verification of the Statement:

- a) Read the Statement received from the management of Investment manager.
- b) Traced the book value of assets from the audited books of account of the Trust as at 31 March 2024 and other relevant records and documents maintained by the Trust, in the normal course of its business.
- c) Reviewed the Debenture Trust Deed to understand the nature of charge (viz. exclusive charge or pari-passu charge) on assets.
- d) Obtained Register of Charges filed by the REIT SPVs as per the requirements of the Companies Act, 2013 to confirm the disclosure of the secured assets.

- e) Obtained a confirmation provided by management of Intime Properties Limited ("REIT SPV") for the book value of assets against which Non-convertible debentures (" Green Bond 1") are mortgaged and traced to the book value of assets included in the Statement of security cover.
- f) Obtained a confirmation provided by management of Mindspace Business Parks Private Limited, Sundew Properties Limited, Gigaplex Estate Private Limited and K. Raheja IT Park (Hyderabad) Limited ("REIT SPVs") for the book value of assets against which other Debt Securities are mortgaged and traced to the book value of assets included in Table II Security cover on consolidated basis for the listed entity.
- g) Performed necessary inquiries with the management and obtained necessary representations.
- h) Tested the arithmetical accuracy of the information included in the Statement.
- i) Traced the fair value of the assets from the Valuation report issued by valuers provided to us by the Management on which we have placed reliance.
- j) Obtained the working prepared by the Management for compliance with the relevant ratios related to the Trust and REIT SPVs and recomputed the ratios.

The audited financial statements for the year ended 31 March 2024, have been audited by us, on which we have issued unmodified opinion vide our report dated 30 April 2024. Our audit of these financial statements was conducted in accordance with the Standard on Auditing("SAs") and other applicable authoritative pronouncements, issued by the Institute of Chartered Accountants of India ("ICAI"). This Standard requires that we plan and perform the audit to obtain reasonable assurance about whether the financial statements are free from material misstatement.

- 7. We conducted our examination and obtained the explanations in accordance with the Guidance Note on Reports or Certificates for Special Purposes issued by the ICAI. This Guidance Note requires that we comply with the ethical requirements of the Code of Ethics issued by the ICAI.
- 8. We have complied with the relevant applicable requirements of the Standard on Quality Control (SQC) 1, Quality Control for Firms that Perform Audits and Review Historical Financial Information, and Other Assurance and Related Services Engagements.

Conclusion

9. Based on the procedures performed as referred to in paragraph 6 above and according to the information, explanations and representation provided to us by the Management of the Investment Manager, nothing has come to our attention that causes us to believe that the details included in the Statement read with the notes related to the Trust have not been accurately extracted from audited books of account of the Trust and REIT SPVs for the year ended and as at 31 March 2024 and other relevant records and documents maintained by the Trust and REIT SPVs.

Restriction on Use and Distribution

10. This certificate is addressed and provided to the Board of Directors of the Investment Manager solely for the purpose of submission to the Stock exchanges/Debenture Trustee and should not be used by any other person or for any other purposes without our prior consent in writing. Accordingly, we do not accept or assume any liability or any duty of care for any other purpose or to any other person to whom this certificate is shown or into whose hands it may come without our prior consent in writing.

For **DELOITTE HASKINS & SELLS LLP**

Chartered Accountants (Firm's Registration No.117366W / W-100018)

Nilesh Digitally signed by Nilesh Vasant Shah Date: 2024.04.30 13:39:08 +05'30'

Nilesh Shah

Partner Membership No. 49660 UDIN: 24049660BKFRQO4013

Place: Mumbai Date: 30 April 2024

Statement of Security Cover and Compliance Status of Financial Covenants for the year ended and as at 31 March 2024

a. The listed entity viz. Mindspace Business Parks REIT ("Mindspace REIT" / "REIT") through its manager K Raheja Corp Investment Managers LLP), ("Manager"), has vide its Executive Committee Meeting dated 15 March 2023, has issued the following listed debt securities:

ISIN	Private Placement/Public Issue	Secured/Unsecured	Sanctioned amount (Rs. in Million)
INE0CCU07074	Private Placement	Secured	5,500

b. Security Cover for listed debt securities at Stadalone level:

The financial information as at 31 March 2024 has been extracted from the audited books of account for the year ended 31 March 2024 and other records of the REIT and Intime Properties Limited ("Intime/ REIT SPV") (the "books of account and other records of REIT and Intime").

Table I - Security cover on standalone basis for the listed entity

Column A	Column B	Column C	Column D	Column E	Column F	Column G	Column H	Column 1	Column J	Column K	Column L	Column M	Column N	Column O
Particulars		Exclusive Charge		Pari- Passu Charge Debt for which this certifica te being issued	Pari- Passu Charge Assets shared by pari passu debt holder (includes debt for which this certificate is issued & other debt with paripassu charge)		Assets not offered as Security	Eliminati on (amount in negative) debt amount considere d more than once (due to exclusive plus pari passu charge)	(Total C to I)		Related to only t	hose items covered	by this certificate	
	Description of asset for which this certificate relate	Debt for which this certificate being issued								Market Value for Assets charged on Exclusive basis	Carrying /book value for exclusive charge assets where market value is not ascertainable or applicable (For Eg. Bank Balance, DSRA market value is not applicable)	Market Value for Pari passu charge Assetsviii Relating to Column F	Carrying value/book value for pari passu charge assets where market value is not ascertainable or applicable (For Eg. Bank Balance, DSRA market value is not applicable)	Total Value(=K+L+M
(Rs. In Million)		Book Value	Book Value	Yes/No	Book Value	Book Value								
ASSETS								5						
Property, Plant and Equipment/ Investment Property	NA	NA	NA	No	NA	NA	-	NA		NA	NA	NA	NA	
Capital Work-in- Progress	NA	NA	NA	No	NA	NA	- 3	NA			NA	NA	NA	
Right of Use Assets	NA	NA	NA	No	NA	NA	-	NA			NA	NA	NA	
Goodwill	NA	NA	NA	No	NA	NA	(*)				NA	NA	NA	1
Intangible Assets	NA	NA	NA	No	NA	NA			· ·		NA.	NA	NA	-
Intangible Assets under Development	NA	NA	NA	No	NA	NA	74	NA	1		NA	NA	NA	
Investment	NA.	NA	NA	No	NA	NA	1,54,103		1,54,103		NA.	NA	NA	1
Investment Property (Note 6, 7, 2 and 10)	Note 8	1.048	NA	No	NA	NA					NA NA	NA	NA	
Investment Property under Construction (Note 10)	Note 8	174	NA	No	NA	NA		(174)		11.996	NA	NA	NA	11,99
Finance Lease (Note 10)	Note 8		NA	No	NA	NA	1	- 4	522	,	NA	NA	NA	1
Loans	NA	NA	NA	No	NA	NA	43,818	NA	43.818	NA	NA NA	NA	NA	5
Inventories	Note 8		NA	No	NA	NA	-		101010	NA		NA	NA	
Trade Receivables (Note 4, 5 and 2)	Note 8	25		No	NA	NA.	-	(25)	7+1	NA	25		NA	2
Cash and Cash Equivalents	NA	NA	NA	No	NA	NA	3.038	()	3,038		NA NA	NA	NA	
Bank Balances other than Cash and							3,030		5.050					
Cash Equivalents	NA	NA	NA	No	NA	NA	-	NA	192	NA	NA	NA	NA	1
Others (Note 9)	NA	NA	NA	No	NA	NA	952	NA	952	NA	NA	NA	NA	7
Total	777	1,246		140	l NA	.NA	2,01,911	(1,246)	2.01.911	11,996	25		I NA	12,02
		1,240					2.01.711	(1,240)	2,01,911	11,990	25			12,02
LIABILITIES														
Debt securities to which this certificate											-			
pertains (Note 1)	Secured, listed, rated, secured, non-cumulative, taxable, transferable, redeemable non- convertible debentures (GB 1)	5,500	NA	No	NA	NA	NA	(27)	5,473	NA	NA	NA	NA	
Other debt sharing pari-passu charge with above debt	NA		NA	No	NA	NA	NA	NA		NA	NA	NA	NA	
Other Debt (Note 3 and 10A)	NA		27,817	No	NA	4.986	1.446	(4.986)	29.263	NA	NA	NA	NA	9
Subordinated debt	NA	i i	NA	No	NA NA	NA NA	NA NA	NA NA	27,203	NA NA	NA NA	NA	NA NA	9
Borrowings	NA	not to be filled	NA	No	NA NA	NA NA	NA	NA NA		NA	NA NA	NA	NA NA	
Bank	NA		NA	No	NA NA	NA NA	NA	NA NA	-		NA NA	NA	NA	7
Debt Securities	NA		NA	No	NA NA	NA NA	NA	NA NA			NA NA	NA	NA NA	
Others	NA		NA	No	NA NA	NA NA	NA	NA NA			NA NA	NA	NA	
Trade payables	NA		NA	No	NA NA	NA NA	15		15		NA NA	NA NA	NA NA	1
Lease Liabilities	NA NA		NA NA	No	NA NA	NA NA	NA NA	NA NA	13		NA NA	NA NA	NA NA	
Provisions	NA NA		NA	No	NA NA	NA NA	NA.	NA NA	32	NA NA	NA NA	NA NA	NA NA	
Accrued Interest on Debt	NA NA		795		NA NA	IVA	NA. 34				INA.	INA	INA	
Others	NA NA	NA I	NA NA	No	NA NA	NA NA	62		62		NA NA	NA	NA	- 50
Total	IVA	5,501	28,612		INA	NA 4,995	1,557		35.643		NA NA	NA	INA	1
Cover on Book Value			28,012	*	N/A	4,995	1,557	(5,022)	35,643		,-	-	<u> </u>	1
Cover on Book value Cover on Market Value (Note 7 and 10)		0.23			NA NA								+	
Cover on Market value (Mote / and 10)		2.19 Exclusive Security Cover Ratio			NA Pari-Passu Security Cover Ratio									

Note 1: Value of Bonds excludes Ind AS adjustment amounting to Rs. 27 million which is eliminated to ensure liability is reconciled with balance sheet





Note 2: For the purpose of the preparation of the table above, we have considered book value of assets Secured which are in the books of Intime Properties Limited (Subsidiary/ REIT SPV). We have eliminated the same through column I to reconcile with financials.

Note 3: Other debts are secured against assets of other REIT SPVs which are disclosed in Table II - Security cover on consolidated basis

Note 4: While determining outstanding receivables as on 31 March 2024, the balances considered are net of advances, if any Also, common area maintenance charges and other utility charges payable by the tenant with respect to the maintenance of the Mortgaged Properties are included

Note 5: The above receivables are with respect to the mortgaged properties only. Fair value of receivable approximates its carrying value.

Note 6: Book value of Investment Property is written down value of the secured asset. The common cost which is not identifiable against secured assets is not allocated (including cost of Power Assets). Further, Ind AS adjustment for initial direct cost are not considered on secured assets

Note 7: Market value of secured assets has been calculated as per the requirement of the Debenture Trust Deed

Note 8. First and exclusive charge registered by way of equitable mortgage (including receivables arising therefrom) on the aggregate leasable area of approximately 1.067 million square feet or thereabouts in building no. 5B and approx. 821.717 building no. 9) together with the proportionate undivided right, title and interest in (i) the notionally demarcated land admeasuring approximately 1.6871 82 square metres (equivalent to 1.7717 acres) on which Building 9 is situated. (intime Properties Limited)

Note 9: Assets which are not identifiable at the building level but are mortgaged against the debt/borrowing have not been bifurcated/ disclosed separately

Note 10. The market value of the security has been considered based on the valuation reports issued by an independent valuer for valuation as at 31 March 2024.

Note 10A: other debt includes commercial paper issued during Q3 FY 2023-2024.

Note 11. The monies lying to the credit of Escrow account as set out under the Mortgage Documents is excluded for computing Security cover in the above table.

Mindspace Business Parks REIT Statement of Security Cover and Compliance Status of Financial Covenants for the year ended and as at 31 March 2024

b. Security Cover on Consolidated basis for listed debt securities:

Column A	Column B	Column C.	Column D	Column E	Column F	Column G	Column H	Column I	Column J	Column K	Column L	Column M	Columa N	Column O
	LE PROPERTY DESIGNATION	Exclusive Charge	Exclusive Charge Other Secured Debt	Pari- Passu Charge Debt for which this certificate te being issued	(includes debt for which	Pari-Passu Charge Other assets on which there is pari-Passu charge (excluding items covered in column F)		Elimination (amount in negative) debt amount considere d more than once (due to exclusive plus pari passu charge)	(Total C to I)					
Particulars	Description of asset for which this certificate relate	Debt for which this certificate being issued								Market Value for Assets charged on Exclusive basis	Carrying /book value for exclusive charge assets where market value is not ascertainable or applicable (For Eg. Bank Balance, DSRA market value is not applicable)	Pari passu charge	Carrying value/book value for pari passu charge assets where market value is not ascertainable or applicable (For Eg. Bank Balance, DSRA market value is not applicable)	Total Value
(Rs. In Million)		Book Value	Book Value	Yes/ No	Book Value	Book Value								
ASSETS														
Property, Plant and Equipment/Investment Property	NA	NA	NA	No	NA	NA		NA NA		NA	NA	NA	NA	
Capital Work-in- Progress	NA	NA	NA	No	NA NA	NA		NA NA	14	NA	NA	NA	NA	
Right of Use Assets	NA	NA NA	NA	No	NA NA	NA		NA NA	3	NA	NA	NA	NA	
Goodwill	NA	NA	NA	No	NA	NA		NA NA		NA	NA	NA	NA	
Intangible Assets	NA	NA	NA	No	NA	NA		NA NA		NA	NA	NA	NA	
Intangible Assets under Development	NA	NA	NA	No	NA NA	NA		NA NA	5	NA	NA	NA	NA	V.
Investment	NA	NA	NA	No	NA	NA	1,54,103	3 NA	1,54,103	NA	NA	NA	NA	
Investment Property (Note 6, 7, 2, 8 and 11)	Note 11	15,311	NA	No	1,476	NA.		(16,787)			NA	NA	NA	
Investment Property under Construction	Note 11	390	NA	No	82	NA NA		(472)	-	76,636	NA	NA	NA	76,63
Finance Lease	Note 11	579	NA	No	NA	NA		(579)			NA	NA	NA	1
Loans	NA	NA NA	NA	No	NA.	NA	43.818		43,818	NA	NA	NA	NA	
Inventories	Note 11	2	NA	No	NA	NA						NA	NA	
Trade Receivables (Note 4, 5 and 2)	Note 11	120	NA	No	NA NA	NA NA		(120)		NA	120		NA	12
Cash and Cash Equivalents (Note 9)	NA NA	NA NA	NA	No	NA NA	NA	3,038		3,038		NA NA	NA.	NA	
Bank Balances other than Cash and	NA	NA	NA.	No	NA.	NA	-	NA NA	-	NA	NA NA	NA	NA	
Others (Note 3)	NA.	NA NA	NA	No	NA NA	NA.	952		952		NA NA	NA	NA	
Total	142	16,399	1171	110	1,558		2.01.911						-	76,75
		10,033			1,000		2,01,711	(17,550)	2,01,711	70,000	120			
LIABILITIES														
Debt securities to which this certificate pertains (Note 1)	Note 10	33,400	NA	No	NA	NA	NA	(110)	33,290	NA	NA	NA	NA	
Other debt sharing pari-passu charge with	NA		NA	Yes	7,258	NA NA	NA	(7,258)	14	NA	NA	NA	NA	
Other Debt (Note 10A)	NA	1	NA	No	NA.	NA	1.446		1,446		NA	NA	NA	
Subordinated debt	NA	1	NA	No	NA NA	NA	NA	NA NA	- 2		NA	NA	NA	
Borrowings	NA NA	1	NA	No	NA	NA	NA	NA NA			NA NA	NA	NA	
Bank	NA	not to be filled	NA	No	NA NA	NA	NA	NA		NA	NA.	NA	NA	1
Debt Securities	NA.		NA	No	NΛ	NA.	NΛ	NA NA		NA.	NA NA	NA	NA	
Others	NA		NA NA	No	NA NA	NA.	NA	NA NA	- N	NA	NA NA	NA	NA	
Trade payables	NA NA		NA NA	No	NA NA	NA	15		15		NA NA	- NA	NA	
Lease Liabilities	NA		NA	No	NA	NA	NA.	NA NA		-	NA.	NA.	NA NA	
Provisions	NA NA	1	NA NA	No	NA NA	NA NA	NA NA	NA NA			NA NA	NA	NA NA	
Accrued Interest on Debt	NA NA	796	NA NA	No	17/4		34				NA NA	NA	NA NA	1
Others	NA NA	NA NA	NA NA	No	NA	NA NA	62		62		NA NA	NA.	NA NA	
Total	1175	34,196	110	110	7,267	1111	1,557		35,643		, and	INA	lua -	
Cover on Book Value		0.48		*************************************	0.21	-	1,55	(7,377)	35,043					†
Cover on Market Value (Note 7 and 11)		2.24		+	Note 7			-		-				+
Cover on man ket value (mote / and 11)		Exclusive Security Cover Ratio			Pari-Passu Security									
		Exclusive Security Cover Kallo		1	Cover Ratio									\vdash

Note 1: Ind AS adjustment amounting to Rs 110 million is disclosed in Column I to reconcile the balance of NCDs/MLDs/GBs with financial statements

Note 2. For the purpose of the preparation of the table above, we have considered book value of assets Secured which are in the books of REIT SPVs. We have eliminated the same through column I to reconcile with financials.

Note 3: Assets which are not identifiable at the building level but are mortgaged against the debt/borrowing have not been bifurcated/ disclosed separately.

Note 4: While determining outstanding receivables as on 31 March 2024, the balances considered are net of advances, if any. Also, common area maintenance charges and other utility charges payable by the tenant with respect to the maintenance of the Mortgaged Properties are included.

Note 5: The above receivables are with respect to the mortgaged properties only. Fair value of receivable approximates its carrying value

Note 6: Book value of Investment Property is written down value of the secured asset is not allocated (including cost of Power Assets). Further, Ind AS adjustment for initial direct cost are not considered on secured assets. Note 7: Market value of Identified Secured Assets as defined in the Debenture Trust Deed has been considered for the purpose of calculation of security cover in connection with exclusive and Pari passu charge of Non-Convertible Debenture Series 3.

Note 8. The market value of the security has been considered based on the valuation reports issued by an independent valuer for the value as at 31 March 2024 except for NCD 6 and NCD 8 where valuation date is 1 April 2024 and 31 January 2024 respectively.

Note 9. The monies lying to the credit of Escrow account as set out under the Mortgage Documents is excluded for computing Security cover in the above table.

Note 10: There are other borrowings in the books of REIT SPV which are sharing the same Pari Passu secured assets and Hence amount of such other debts has been disclosed and then eliminated from column 1 to reconcile with financials.

Note 10A: other debt includes commercial paper issued during Q3 FY 2023-2024





Mindspace Business Parks REIT
Statement of Security Cover and Compliance Status of Financial Covenants for the year ended and as at 31 March 2024
Note 11: Summary of all the debts, security, book value and Market value.

Name of Debt (NCDs/MLDs)	Security	Debt at Face value excluding Ind AS impact	Accrued Interest	Investment Property	Investment Property under	Book \	Trade Receivables	Inventory	Total	Market Value	Ratio Book Value	Market Val
umulative, rated, principal protected – market linked, deemable, non-convertible debentures ("Market inked Debentures / MLD Series 2")	First and exclusive charge being created by way of equitable mortgage on the aggregate leasable area of approximately 13,71,442 Sq. Ft. or thereabouts in buildings no. 12A and Units of Building 12B of Madhapur, Hyderabad (approx. 12,69,140 sq. ft. in building no. 12A and approx. 1,02,302 sq. ft. in building no. 12B) together with the proportionate undivided right, title and interest in the notionally demarcated land admeasuring approximately 29,842 sq. mtrs on which the said two building no. 12A and 12B, out of all those pieces and parcels of larger land that are situated, lying and being in Madhapur Village, Serilingampally Mandal, Ranga Reddy District, Hyderabad ("Mortgaged Properties"), for MLD Series 2. (Sundew Properties Limited).	3,750	791	1,591	Construction 10		22		1,622	10,270	0.36	2.
cured, listed, senior, taxable, non-cumulative, rated, deemable non-convertible debentures (NCD Series 2)	a) First and exclusive charge being registered by way of simple mortgage (including receivables arising therefrom) on the aggregate leasable area of approximately 151,460 Sq. Ft. or thereabouts in building no. 4 of Commerzone Yerawada together with the proportionate undivided right, title and interest in the notionally demarcated land admeasuring approximately 9,561 sq. mtrs. on which the said building, out of all those pieces and parcels of larger land that are situated, lying and being in Village Yerawada. Taluka Haveli, District Pune ("Mortgaged Properties") of NCD Series 2 (Mindspace Business Park Private Limited)	750	(0)	325	,	21	3		348	1,911	0.46	2.
lote 10)	a) First and exclusive charge being registered by way of simple mortgage on the carpet area of approximately 5,52,974 Sq. Ft. (save and except entire 2nd floor admeasuring 11,883 Sq. Ft. carpet area in building no 2) (the building no 2) situated on the Mortgage land along with proportionate covered and open parking spaces, in Building 2 together with all the beneficial rights, title and interest of the Assets SPV in appurtenant to Building 2 and all erections. The Building 2 is situated on a portion of the Mortgage Land admeasuring 8 04 Hectares, which portion is notified as a Special Economic Zone & first and exclusive charge being registered by way of simple mortgage on the identified units with aggregating to carpet area of approximately 4,61,527 Sq. Ft. (identified units of building no. 3) situated on the Mortgage land along with proportionate covered and open parking spaces, in Building 3 together with all the beneficial rights, title and interest of the Assets SPV in appurtenant to Building 3 and all erections ("Mortgaged	5,000	3	4,135	3	*	7	39	4,146	11,081	0.83	2
	Properties") of NCD Series 3 as further detailed in transaction documents. A first ranking pari passu charge by way of a simple mortgage over the Mortgaged Land as further detailed in transaction documents. (Gigaplex Estate Private Limited)	7,258	9	1,476	82			140	1,558	Note 7	0.21	Note 7
deemable non-convertible debentures (NCD Series 4)	a) First ranking sole and exclusive security interest by way of an equitable mortgage on carpet area of approximately 779,466 sq ft in building 12 D (identified units in building) along with the common areas, usage and access rights appurtenant to the units mortgaged in Building 12D as mentioned in the trust deet, situated on a notionally demarcated land admeasuring approximately 17414.77 square metres (equivalent to 4.30 acres), forming part of a portion of land admeasuring 14.02 hectares equivalent to 34.64 acres or thereabout declared as "Special Economic Zone" land from and out of the larger piece of land bearing Survey no 64(part), lying, being and situated at Madhapur Village, Serilingampally Mandal, Ranga Reddy District, Hyderabad. (Sundew Properties Limited).	5,000	ı	3,305	1	335	5	741	3,645	12,846	0.73	2
nsferable redeemable non-convertible debentures Mindspace REIT Green Bond i**) *	First and exclusive charge registered by way of equitable mortgage (including receivables arising therefrom) on the aggregate leasable area of approximately 1.067 million square feet or thereabouts in buildings no 5B and 9 of Mindspace Madhapur under SPV Intime Properties Limited (approx. 245,977 sq. ft. in building no 5B and approx. 821,717 building no 9) together with the proportionate undivided right, title and interest in (i) the notionally demarcated land admeasuring approximately 7.169.90 square metres (equivalent to 1.7717 acres) on which Building 5B is situated, and (ii) the notionally demarcated land admeasuring approximately 16,871.82 square metres (equivalent to 4.17 acres) on which Building 9 is situated		Ĭ	F.048	174		25	×	1,247	11 996	- 0.23	2
	a) first ranking sole and exclusive security interest, by way of a registered simple mortgage on identified units in buildings 6, 7 and 8 of Commerzone Yerwada adding to a cumulative carpet area of approximately 0.7msf across these 3 buildings at Commerzone Yerwada, Pune along with the common areas, usage and access rights appurtenant to the units mortgaged in Buildings 6, 7 and 8 as mentioned in the trust deed, situated on a notionally demarcated land admeasuring approximately 26,162 square metres, forming part of a portion of land larger land admeasuring 1,03,919 square metres (after deducting 21 square metres for road from total extent of 1,03,940 square metres) at Village Yerwada, Taluka Haveli, District Pune and within the limits of Pune Municipal Corporation	5,000	I	2,373	11	48	13	341	2,446	10,917	0 49	2
	first ranking sole and exclusive security interest, by way of an equitable mortgage on identified units in buildings 2A, 2B and 10 of Mindspace Madhapur adding to a cumulative carpet area of approximately 0.73 msf across these 3 buildings in buildings 2A, 2B and 10 as mentioned in the trust deed, situated on a notionally demarcated land admeasuring approximately 36,258 square metres, being and situated at Mindspace Madhapur, Madhapur Village, Serilingampally Mandal, Ranga Reddy District, Hyderabad	5,000	I	865	192	ŧ	42	31	1,099	11,382	0.22	2
ssferable, redeemable non-convertible debentures CD Series 8)	first ranking sole and exclusive security interest, by way of an equitable mortgage on identified units in buildings 1, 4, 5 and Amenity building of Commerzone Yerwada adding to a cumulative leasable area of approximately 0.55 msf and carpet area of c.0.43 msf across these 4 buildings in buildings as mentioned in the trust deed, situated on a notionally demarcated land admeasuring approximately 27,826 square metres, being and situated at Village Yerawada. Taluka Haveli, District Pune and within the limits of Pune Municipal Corporation, and bounded as follows	3,400	1	1,669	12	176	2		1,847	6,233	0.54	1
		40,658	805	16,787	472	579	120		17,958	76,636	0,69	1

^{*} This certificate is issued for the Green Bond 1 and accordingly Security cover ratio for GB 1 is 2.19







Mindspace Business Parks REIT

Statement of Security Cover and Compliance Status of Financial Covenants for the year ended and as at 31 March 2024

c) Compliance of all the covenants of the issue in respect of listed debt securities of the Trust:

We have examined the compliances made by the listed entity in respect of the covenants of the issue of the listed debt securities (GB's) and certify that the such covenants of the issue have been complied by the entity. Compliance with other financial covenant as per debenture trustee deed are disclosed below:

I. Other covenants at Mindspace Business Parks REIT (the "REIT") Consolidated level

Particulars	Rs. in million
Net Debt to NOI before regulatory income and expenses	
Net Debt (A) [Refer Note 3 & 4]	67,368
NOI before regulatory income and expense for the year ended 31 March 2024 (B) [Refer Note 1 & 2]	19,181
Net Debt to NOI before regulatory income and expenses (A)/(B)	3.51
Maximum Net Debt to NOI before regulatory income and expenses as per Debenture Trust Deed	6.00
for the aforesaid debentures	
Loan to Value Ratio	
Loan (C)	67,368
Value of asset (D) [Refer Note 5]	3,12,048
Loan to Value Ratio (C)/(D)	22%
Maximum Loan to Value ratio as per Debenture Trust Deed for the aforesaid debentures	49%

Notes:

- I NOI is determined on the basis of earnings before interest, depreciation and amortisation and tax after extinguishing the movement in all regulatory deferral account balances from other income and expenses.
- 2 NOI is for the year ended from 1 April 2023 to 31 March 2024.
- 3 Gross debt for REIT is external financial indebtedness availed including interest on the basis of its consolidated financial statements.
- 4 Gross Debt includes amortization charges recorded as per Ind-AS in the financial statements.
- 5 Value of asset at consolidated level for the purpose of this calculation is fair value of invesment properties, investment properties under construction and fair value of Camplus.

For and on behalf of K Raheja Corp Investment Managers Private Limited (Formerly known as K Raheja Corp Investment Managers LLP) (acting as Manager of Mindspace Business Parks REIT)

Preeti Chheda **Chief Financial Officer** 30 April 2024

meeti v cheer

Place Mumbai

Chartered Accountants
Lotus Corporate Park
1st Floor, Wing A- G
CTS No.185/A, Jay Coach
Off Western Express Highway
Goregaon (East)
Mumbai - 400 063
Maharashtra. India

Tel: +91 22 6245 1000 Fax: +91 22 6245 1001

REF: NVS/2023-24/062

Independent Auditor's Certificate on "Statement of Security Cover and Compliance Status of Financial Covenants" ("the Statement") in respect of Non-Convertible Debentures Series 6 of the Trust for the year ended and as at 31 March 2024

To,

The Board of Directors,

K. Raheja Corp Investment Managers Private Limited (formerly known as K Raheja Corp Investment Managers LLP) (The "Investment Manager")

(Acting in capacity as the Investment Manager of Mindspace Business Parks REIT)

Plot No. C -30, Block 'G',

Opp. SIDBI, Bandra Kurla Complex,

Bandra (East), Mumbai 400051

- 1. This certificate is issued in accordance with the terms of our engagement letter dated 18 July 2024.
- 2. We, Deloitte Haskins & Sells LLP, Chartered Accountants, the Statutory Auditors of Mindspace Business Parks REIT ("the Trust"/ "REIT"), have been requested by the Management of the Trust to certify the Statement in respect of Non-Convertible Debentures Series 6 of the Trust for the year ended and as at 31 March 2024.

The Statement is prepared by the Management of Investment Manager from the audited books of account and other relevant records and documents maintained by the Trust and its subsidiaries (REIT SPVs) as at 31 December 2023 pursuant to requirements of Circular no. SEBI / HO / MIRSD / MIRSD _ CRADT / CIR / P / 2022 / 67 dated May 19, 2022 issued by Securities and Exchange Board of India in terms of Regulation 54 read with Regulation 56(1)(d) of Securities and Exchange Board of India (Listing Obligations and Disclosure Requirements) Regulations, 2015 and Regulation 15(1)(t) of Securities and Exchange Board of India (Debenture Trustees) Regulations, 1993 (hereinafter referred together as "the SEBI Regulations"), as amended, for the purpose of submission to Catalyst Trusteeship Limited, Debenture Trustee of the above mentioned Non-Convertible Debentures Series 6 (hereinafter referred to as "the Debenture Trustee")/Stock exchanges. The responsibility for compiling the information contained in the Statement is of the Management of the Investment Manager and the same is initialed by us for identification purposes only.

Management's Responsibility

- 3. The preparation of the Statement is the responsibility of the Management of the Investment Manager, including the preparation and maintenance of all accounting and other relevant supporting records and documents. This responsibility includes collecting, collating, validating data and design, implementation and maintenance of internal control relevant to the preparation and presentation of the Statement and applying an appropriate basis of preparation; and making estimates that are reasonable in the circumstances. The management is solely and entirely responsible for determining the fair value of the assets included in the statement.
- 4. The Management of the Investment Manager is also responsible for ensuring that the Trust complies with all the relevant requirements of the SEBI Regulations and Debenture Trust Deed for providing all relevant information to the Debenture Trustees and for complying with all the covenants as prescribed in the Debenture Trust Deed.

Auditor's Responsibility

- 5. Pursuant to the requirements of Circular no. SEBI / HO / MIRSD / MIRSD _ CRADT / CIR / P / 2022 / 67 dated May 19, 2022 issued by Securities and Exchange Board of India, our responsibility for the purpose of this certificate is to provide a limited assurance on whether the details included in the Statement related to the Trust in respect of the Non-Convertible Debentures Series 6 for the year ended and as at 31 March 2024 have been accurately extracted from the audited books of account and other relevant records and documents maintained by the Trust and REIT SPVs . This did not include the evaluation of adherence by the Trust and REIT SPVs with all the applicable guidelines of the SEBI Regulations.
- 6. The engagement involves performing procedures to obtain sufficient appropriate evidence to provide limited assurance on the Statement as mentioned in paragraph 5 above. The procedures performed vary in nature and timing from, and are less in extent than for, a reasonable assurance engagement. Consequently, the level of assurance obtained in a limited assurance engagement is substantially lower than the assurance that would have been obtained had a reasonable assurance engagement been performed.

Accordingly, we have performed the following procedures in relation to the Statement:

- a) Read the Statement received from the management of Investment manager.
- b) Traced the book value of assets from the audited books of account of the Trust as at 31 March 2024 and other relevant records and documents maintained by the Trust, in the normal course of its business.
- c) Reviewed the Debenture Trust Deed to understand the nature of charge (viz. exclusive charge or pari-passu charge) on assets.
- d) Obtained Register of Charges filed by the REIT SPVs as per the requirements of the Companies Act, 2013 to confirm the disclosure of the secured assets.
- e) Obtained a confirmation provided by management of Mindspace Business Parks Private Limited ("REIT SPV") for the book value of assets against which Non-Convertible Debentures Series 6 are mortgaged and traced to the book value of assets included in the Statement of security cover.
- f) Obtained a confirmation provided by management of Sundew Properties Limited, Intime Properties Limited, Gigaplex Estate Private Limited and K. Raheja IT Park (Hyderabad) Limited ("REIT SPVs") for the book value of assets against which other Debt Securities are mortgaged and traced to the book value of assets included in Table II Security cover on consolidated basis for the listed entity.
- g) Performed necessary inquiries with the management and obtained necessary representations.
- h) Tested the arithmetical accuracy of the information included in the Statement.
- i) Traced the fair value of the assets from the Valuation report issued by valuers provided to us by the Management on which we have placed reliance.
- j) Obtained the working prepared by the Management for compliance with the relevant ratios related to the Trust and REIT SPVs and recomputed the ratios.

The audited financial statements for the year ended 31 March 2024, have been audited by us, on which we have issued unmodified opinion vide our report dated 30 April 2024. Our audit of these financial statements was conducted in accordance with the Standard on Auditing("SAs") and other applicable authoritative pronouncements, issued by the Institute of Chartered Accountants of India ("ICAI"). This Standard requires that we plan and perform the audit to obtain reasonable assurance about whether the financial statements are free from material misstatement.

- 7. We conducted our examination and obtained the explanations in accordance with the Guidance Note on Reports or Certificates for Special Purposes issued by the ICAI. This Guidance Note requires that we comply with the ethical requirements of the Code of Ethics issued by the ICAI.
- 8. We have complied with the relevant applicable requirements of the Standard on Quality Control (SQC) 1, Quality Control for Firms that Perform Audits and Review Historical Financial Information, and Other Assurance and Related Services Engagements.

Conclusion

9. Based on the procedures performed as referred to in paragraph 6 above and according to the information, explanations and representation provided to us by the Management of the Investment Manager, nothing has come to our attention that causes us to believe that the details included in the Statement read with the notes related to the Trust have not been accurately extracted from audited books of account of the Trust and REIT SPVs for the year ended and as at 31 March 2024 and other relevant records and documents maintained by the Trust and REIT SPVs.

Restriction on Use and Distribution

10. This certificate is addressed and provided to the Board of Directors of the Investment Manager solely for the purpose of submission to the Stock exchanges/Debenture Trustee and should not be used by any other person or for any other purposes without our prior consent in writing. Accordingly, we do not accept or assume any liability or any duty of care for any other purpose or to any other person to whom this certificate is shown or into whose hands it may come without our prior consent in writing.

For **DELOITTE HASKINS & SELLS LLP**

Chartered Accountants (Firm's Registration No.117366W / W-100018)

Nilesh Vasant Shah Date: 2024.04.30 13:47:32 +05'30'

Nilesh Shah

Partner Membership No. 49660 UDIN: 24049660BKFRQP9843

Place: Mumbai Date: 30 April 2024

Mindspace Business Parks REIT

Statement of Security Cover and Compliance Status of Financial Covenants for the year ended and as at 31 March 2024

a. The listed entity viz. Mindspace Business Parks REIT ("Mindspace REIT" / "REIT") through its manager K Raheja Corp Investment Managers LLP), ("Manager"), has vide its Executive Committee Meeting dated 2 June 2023, has issued the following listed debt securities:

ISIN	Private Placement/Public Issue	Secured/ Unsecured	Sanctioned amount (Rs. in Million)
INE0CCU07082	Private Placement	Secured	5,000

b. Security Cover for listed debt securities at Standalone level:

The financial information as at 31 March 2024 has been extracted from the audited books of account for the year ended 31 March 2024 and other records of the REIT and Mindspace Business Parks Private Limited ("MBPPL/ REIT SPV") (the "books of account and other records of REIT and MBPPL").

Column A	Column B	Column C	Column D	Column E	Column F	Column G	Column H	Column I	Column J	Column K	Column L	Column M	Column N	Column O
		Exclusive Charge	Exclusive Charge	Pari- Passu Charge	Pari- Passu Charge	Pari- Passu Charge	Assets not offered as Security	Elimination (amount in negative)	(Total C to I)		Related to only the			
Particulars	Description of asset for which this certificate relate	Debt for which this certificate being issued	Other Secured Debt	Debt for which this certifica te being issued	Assets shared by pari passu debt holder (includes debt for which this certificate is issued & other debt with pari- passu charge)			debt amount considere d more than once (due to exclusive plus pari passu charge)		Market Value for Assets charged on Exclusive basis	Carrying /book value for exclusive charge assets where market value is not ascertainable or applicable (For Eg. Bank Balance, DSRA market value is not applicable)	Market Value for Pari passu charge Assetsviii Relating to Column F	Carrying value/book value for pari passu charge assets where market value is not ascertainable or applicable (For Eg, Bank Balance, DSRA market value is not applicable)	Total Vulue(=K+L+P + N)
(Rs. In Million)		Hook Value	Book Value	Yes/No	Book Value	Book Value								
ASSETS														
Property, Plant and Equipment/ Investment Property	NA	NA	NA	No	NA	NA		NA		NA	NA	NA	NA	
Capital Work-in- Progress	NA	NA	NA	No	NA	NA		NA		NA	NA	NA	NA NA	
Right of Use Assets	NA	NA	NA	No	NA	NA		NA		NA	NA	NA	NA NA	7
Goodwill	NA	NA	NA	No	NA	NA		NA		NA	NA	NA	NA NA	
Intangible Assets	NA	NA	NA	No	NA	NA	31	NA		NA	NA	NA	NA.	
Intangible Assets under Development	NA	NA	NA	No	NA	NA		NA	-	NA	NA	NA	NA NA	
Investment	NA	NA	NA	No	NA	NA	1,54,103	NA	1,54,103	NA	NA	NA	NA NA	
Investment Property (Note 6, 7, 2 and 10)	Note 8	2,373	NA	No	NA	NA		(2,373)			NA	NA	NA NA	
Investment Property under Construction (Note10)	Note 8	11	NA	No	NA	NA	3	(11)	-	10,917	NA	NA	NA NA	10,91
Finance Lease (Note 6, 7, 2 and 10)	Note 8	48						(48)		NA	NA NA	NA	NA	
Loans	NA	NA	NA	No	NA NA	NA	43,818		43,818		NA	NA	NA NA	
Inventories (Note 4. 5 and 8)	Note 8		NA	No	NA	NA			1.60	NA	NA	NA	NA	
Trade Receivables (Note 4, 5 and 8)	NA	13	NA	No	NA	NA		(13)	- 40	NA	13	NA	NA	1
Cash and Cash Equivalents (Note 11)	NA	NA	NA	No	NA	NA	3.038	NA	3,038	NA	NA NA	NA	NA	
Bank Balances other than Cash and Cash Equivalents (Note 11)	NA	NA	NA	No	NA	NA	-	NA	ā	NA	NA	NA	NA	
Others	NA	NA	NA	No	NA	NA	952	NA	952	NA	NA	NA	NA	
Total		2,445				8	2,01,911	(2,445)	2,01,911	10,917	13	343	2	10,93
LIABILITIES														73,75
Debt securities to which this certificate pertains (Note 1)	Secured, listed, rated, non-cumulative, taxable, transferable, redeemable non-convertible debentures (NCD Series 6)	5,000	NA	No	NA	NA	NA	(22)	4.978	NA	NA	NA	NA	
Other debt sharing pari-passu charge withabove debt	NA		NA	No	NA	NA	NA	NA	12	NA	NA	NA	NA	
Other Debt (Note 2)	NA		28.312	No	NA	4,986	1,446		29,758	NA	NA NA	NA	NA	
Subordinated debt	NA NA		NA	No	NA.	NA	NA	NA NA	23,730	NA.	NA NA	NA NA	NA NA	
Borrowings (Note 3)	NA		NA	No	NA	NA	NA	NA		NA	NA NA	NA	NA NA	
Bank	NA	not to be filled	NA	No	NA	NA	NA	NA -	-	NA	NA NA	NA.	NA NA	
Debt Securities	NA		NA	No	NA	NA	NA	NA	-	NA	NA NA	NA	NA NA	
Others	NA		NA	No	NA	NA	NA	NA		NA	NA NA	NA	NA NA	
Trade payables	NA NA		NA	No	NA.	NA NA	15		15		NA NA	NA NA	NA NA	
Lease Liabilities	NA		NA	No	NA	NA NA	NA	NA	- 15	NA NA	NA NA	NA NA	NA NA	
Provisions	NA		NA	No	NA.	NA	NA	NA		NA NA	NA NA	NA.	NA NA	
Accrued Interest on Debt	NA	1	795	No	NA NA	9	34		830	1971	IVA.	INA	IVA	ļ .
Others	NA	NA	NA	No	NA NA	NA NA	62		62	NA	NA	NA	NA	
Total	*	5,001	29,107	3		4,995	1,557	(5,018)	35,643	191	11/4	IVA .	IIA	
Cover on Book Value		0.49			NA		1,557	(2,010)	55,045					
Cover on Market Value (Note 7)		2.19			NA									
		Exclusive Security Cover Ratio			Pari-Passu Security Cover Ratio									

Note 1: Value of NCD excludes Ind AS adjustment of Rs 22 Million, which is eliminated to ensure liability is reconciled with balance sheet

Note 2: For the purpose of the preparation of the table above, we have considered book value of assets Secured which are in the books of Mindspace Business Park Private Limited (Subsidiary/ REIT SPV). We have eliminated the same through column I to reconcile with financials.

Note 3: Other debts are secured against assets of other REIT SPVs which are disclosed in Table II - Security cover on consolidated basis

Note 4: While determining outstanding receivables as on 31 March 2024, the balances considered are net of advances, if any. Also, common area maintenance charges and other utility charges payable by the tenant with respect to the maintenance of the Mortgaged Properties are included

Note 5: The above receivables are with respect to the mortgaged properties only. Fair value of receivable approximates its carrying value.

Note 6: Book value of Investment Property is written down value of the secured asset. The common cost which is not identifiable against secured asset is not allocated (including cost of Power Assets). Further, Ind AS adjustment are not considered on secured assets.

Note 7: Market value of secured assets has been calculated as per the requirement of the Debenture Trust Deed.

Note 8: a) first ranking sole and exclusive security interest. by way of a registered simple mortgage on identified units in buildings 6, 7 and 8 of Commerzone Yerwada. Pune along with the common areas, usage and access rights appurtenant to the units mortgaged in Buildings 6, 7 and 8 as mentioned in the trust deed, situated on a notionally demarcated land admeasuring approximately 26,162 square metres (after deducting 21 square metres) at Village Yerwada, Taluka Haveli, District Pune and within the limits of Pune Municipal Corporation Note 9: Assets which are not identifiable at the building level but are mortgaged against the debt/borrowing have not been bifurcated/ disclosed separately

Note 10. The market value of the security has been considered based on the valuation reports issued by an independent valuer as at 1 April 2024.

Note 10A other debt includes commercial paper issued during Q3 FY 2023-2024.

Note 11 The monies lying to the credit of Escrow account as set out under the Mortgage Documents is excluded for computing Security cover in the above table







Mindspace Business Parks REIT
Statement of Security Cover and Compliance Status of Financial Covenants for the year ended and as at 31 March 2024

b. Security Cover on Consolidated basis for listed debt securities:

Table II Security cover on Consolidated basis for the listed entity

Column A	Column B	Column C	Column D	Column E	Column F	Column G	Column H	Column I	Column J	Column K	Column L	Column M	Column N	Column O
		Exclusive Charge	Exclusive Charge	Pari-Passu Charge	Pari-Passu Charge	Pari-Passu Charge	Assets not offered as Security	Eliminati on (amount in negative)	(Total C to I)		Related to only	those items covered	by this certificate	
Particulars (Rs. In Million)	Description of asset for which this certificate relate	Debt for which this certificate being issued	Other Secured Debt	Debt for which this certifica te being issued	Assets shared by pari passu debt holder (includes debt for which this certificate is issued & other debt with pari-passu charge)	Other assets on which there is pari- Passu charge (excluding items covered in column F)		debt amount considere d more than once (due to exclusive plus pari passu charge)		Market Value for Assets charged on Exclusive basis	Carrying /book value for exclusive charge assets where market value is not ascertainable or applicable (For Eg. Bank Balance, DSRA market value is not applicable)	Market Value for Pari passo charge Assessiti Relating to Column F	Carrying value/book value for pari passu charge assets where market value is not ascertainable or applicable (For Eg. Bank Balance, DSRA market value is not applicable)	Total Value(=K+L+N N)
The state of the s		Book Value	Book Value	Yes/No	Book Value	Book Vaine								
ASSETS														
Property, Plant and Equipment/ Investment Property	NA	NA NA	NA	No	NA	NA.		NA	15	NA	NA	NA	NA NA	
Capital Work-in- Progress	NA	NA NA	NA	No	NA	NA NA		NA		NA	NA	NA	NA NA	
Right of Use Assets	NA	NA NA	NA	No	NA	NA		NA		NA	NA	NA	NA NA	
Goodwill	NA NA	NA NA	NA	No	NA NA	NA NA	-	NA NA		NA	NA	NA	NA	
Intangible Assets	NA NA	NA NA	NA	No	NA	NA NA		NA		NA	NA	NA	NA	
Intangible Assets under Development	NA NA	NA NA	NA	No	NA	NA NA		NA		NA	NA	NA	NA NA	
Investment	NA NA	NA NA	NA	No	NA	NA NA	1,54,103	NA	1,54,103	NA	NA	NA	NA	<u> </u>
Investment Property (Note 6, 7, 2 and 8)	Note 11	15,311	NA	No	1,476			(16,787)			NA	NA	NA	1
Investment Property under Construction	Note II	390	NA	No	82	1		(472)		76,636	NA	NA	NA	76,6
Finance Lease	Note 11	579	NA	No	NA	NA .		(579)			NA	NA	NA NA	
Loans	NA NA	NA	NA	No	NA	NA	43,818	NA	43,818	NA	NA	NA	NA	
Inventories	Note 1		NA	No	NA NA	NA .				NA	-	NA NA	NA NA	
Trade Receivables (Note 4, 5 and 2)	Note 11	120	NA	No	NA	NA		(120)		NA	120		NA	1
Cash and Cash Equivalents (Note 9)	NA	NA	NA	No	NA	NA	3,038	NA.	3,038	NA	NA NA	NA	NA	
Bank Balances other than Cash and	NA	NA NA	NA	No	NA.	NA		NA		NA.	NA	NA	NA	l
Cash Equivalents (Note 9)	INA			140	INA	IVA	3	INA	- 22	INA	INA			
Others (Note 3)	NA NA	NA NA	NA	No	NA	NA NA	952	NA	952		NA NA	NA	NA.	
Total	-	16,399			1,558		2,01,911	(17,957)	2,01,911	76,636	120	- 19	· · · · · · · · · · · · · · · · · · ·	76,7
T LA MALL PROPERTY.				_		-								
LIABILITIES						-								
Debt securities to which this certificate pertains (Note 1)	Note 10	33,400	NA	No	NA	NA	NA	(110)	33,290	NA	NA	NA	NA	E.
Other debt sharing pari-passu charge with	214		274		7,258		NA	(7.050)		37.1	37.4	N/A	NA	
The state of the s	NA NA	-	NA	Yes				(7,258)		NA	NA	NA		
Other Debt	NA NA	_	NA	No	NA	NA	1 446	NA	1.446		NA	NA	NA	
Subordinated debt	NA		NA	No	NA.	NA.	NA	NA	140	NA	NA	NA	NA	
Borrowings	NA	not to be filled	NA	No	NA	NA	NA	NA	1 10	NA	NA	NA	NA	
Rank	NA NA	-	N.A.	No	NA	NA	NA	NA	(€	NA	NA	NA	NA	
Deht Securities	NA		NA	No	NA	NA	NA	NA	7.4	NA	NA	NA	NA	-
Others	NA:		NA	No	NA	NA NA	NA	NA	18	NA	NA NA	NA	NA NA	
Trade payables	NA NA		NA NA	No	NA	NA	15	NA	15	NA	NA NA	NA	NA NA	
Lease Liabilities	NA.		NA	No	NA NA	NA NA	NA	NA NA	18	NA	NA NA	NA NA	NA NA	
Provisions	NA		NA	No	NA	NA	NA	NA		NA	NA	NA	NA NA	
Accrued Interest on Debt	NA NA	796	NA	No	9	NA NA	34	(9)	830		NA NA	NA	NA NA	
Others	NA	NA	NA	No	NA	NA	62	NA	62		NA	NA	NA	-
Total		34.196			7,267		1,557	(7.377)	35,643					
Cover on Book Value		0.48		_	0.21									-
over on Market Value (Note 7 and 11)		2 24			Note 7									
		Exclusive Security Cover Ratio			Pari-Passu Security Cover Ratio									

Note 1: Ind AS adjustment amounting to Rs 110 million is disclosed in Column I to reconcile the balance of NCDs/MLDs/GBs with financial statements.

Note 2: For the purpose of the preparation of the table above, we have considered book value of assets Secured which are in the books of REIT SPVs. We have eliminated the same through column I to reconcile with financials. Note 3: Assets which are not identifiable at the building level but are mortgaged against the debt/borrowing have not been bifurcated/ disclosed separately.

Note 4: While determining outstanding receivables as on 31 March 2024, the balances considered are net of advances, if any. Also, common area maintenance charges and other utility charges payable by the tenant with respect to the maintenance of the Mortgaged Properties are included. Note 5: The above receivables are with respect to the mortgaged properties only. Fair value of receivable approximates its carrying value.

Note 6: Book value of Investment Property is written down value of the secured asset. The common cost which is not identifiable against secured asset is not allocated (including cost of Power Assets). Further, Ind AS adjustment are not considered on secured assets.

Note 7 Market value of secured assets has been calculated as per the requirement of the Debenture Trust Deed

Note 8 The market value of the security has been considered based on the valuation reports issued by an independent valuer for the value as at 31 March 2024 except for NCD 6 and NCD 8 where valuation date is 1 April 2024 and 31 January 2024 respectively. Note 9. The monies lying to the credit of Escrow account as set out under the Mortgage Documents is excluded for computing Security cover in the above table.

Note 10: There are other borrowings in the books of REIT SPV which are sharing the same Pari Passu secured assets and Hence amount of such other debts has been disclosed and then eliminated from column I to reconcile with financials.

Note 10A other debt includes commercial paper issued during Q3 FY 2023-2024





Mindspace Business Parks REIT
Statement of Security Cover and Compliance Status of Financial Covenants for the year ended and as at 31 March 2024
Note 11: Summary of all the debts, security, book value and Market value.

(Rs. In Million)

(Rs. In Million)												
		Debt at Face			Investment		Book Value				Ratio	
Name of Debt (NCDs/MLDs)	Security	Value excluding Ind AS impact	Accrued Interest	Investment Property	Property under	Finance Lease	Trade Receivables	Inventory	Total	Market Value	Book Value	Market Value
10 year G-Sec linked secured, listed, senior, taxable, non- cumulative, rated, principal protected – market linked, tedeemable, non-convertible debentures ("Market Linked Debentures / MLD Series 2")	First and exclusive charge being created by way of equitable mortgage on the aggregate leasable area of approximately 13,71,442 Sq. Ft. or thereabouts in buildings no. 12A and Units of Building 12B of Madhapur, Hyderabad (approx. 12,69,140 sq. ft. in building no. 12A and approx. 1,02,302 sq. ft. in building no. 12B) together with the proportionate undivided right, title and interest in the notionally demarcated land admeasuring approximately 29,842 sq. mtrs on which the said two building no. 12A and 12B, out of all those pieces and parcels of larger land that are situated, lying and being in Madhapur Village, Serilingampally Mandal, Ranga Reddy District, Hyderabad ("Mortgaged Properties"), for MLD Series 2 (Sundew Properties Limited).	3,750	791	1,591	Construction 10		22		1,622	10,270	0.36	2.27
Secured, listed, senior, taxable, non-cumulative, rated, redeemable non-convertible debentures (NCD Series 2)	a) First and exclusive charge being registered by way of simple mortgage (including receivables arising therefrom) on the aggregate leasable area of approximately 151,460 Sq. Ft or thereabouts in building no. 4 of Commerzone Yerawada together with the proportionate undivided right, title and interest in the notionally demarcated land admeasuring approximately 9,561 sq. mtrs on which the said building, out of all those pieces and parcels of larger land that are situated, lying and being in Village Yerawada, Taluka Haveli, District Pune ("Mortgaged Properties") of NCD Series 2 (Mindspace Business Park Private Limited)	750	2	325		21	3	+	348	1,911	0.46	2.55
Secured, listed, senior, taxable, non-cumulative, rated, redeemable non-convertible debentures (NCD Series 3) (Note 10)	a) First and exclusive charge being registered by way of simple mortgage on the carpet area of approximately 5,52,974 Sq. Ft (save and except entire 2nd floor admeasuring 11,883 Sq. Ft carpet area in building no. 2) (the building no. 2) situated on the Mortgage land along with proportionate covered and open parking spaces, in Building 2 together with all the beneficial rights, title and interest of the Assets SPV in appurtenant to Building 2 and all erections. The Building 2 is situated on a portion of the Mortgage Land admeasuring 8.04 Hectares, which portion is notified as a Special Economic Zone & first and exclusive charge being registered by way of simple mortgage on the identified units with aggregating to carpet area of approximately 4,61,527 Sq. Ft (identified units of building no. 3) situated on the Mortgage land along with proportionate covered and open parking spaces, in Building 3 together with	5,000	æ	4,135	3	5.	7	-	4,146	11,081	0.83	2.22
	all the beneficial rights, title and interest of the Assets SPV in appurtenant to Building 3 and all erections ("Mortgaged Properties") of NCD Series 3 as further detailed in transaction documents. A first ranking pari passu charge by way of a simple mortgage over the Mortgaged Land as further detailed in transaction documents. (Gigaplex Estate Private Limited)	7,258	9	1,476	82	-	:	-	1,558	Note 7	0.21	Note 7
Secured, listed, senior, taxable, non-cumulative, rated, redeemable non-convertible debentures (NCD Series 4)	a) First ranking sole and exclusive security interest by way of an equitable mortgage on carpet area of approximately 779,466 sq ft in building 12 D (identified units in building) along with the common areas, usage and access rights appurtenant to the units mortgaged in Building 12D as mentioned in the trust deet, situated on a notionally demarcated land admeasuring approximately 17414.77 square metres (equivalent to 4.30 acres), forming part of a portion of land admeasuring 14.02 hectares equivalent to 34.64 acres or thereabout declared as 'Special Economic Zone' land from and out of the larger piece of land bearing Survey no 64(part), lyang, being and situated at Madhapur Village, Serilingampally Mandal, Ranga Reddy District, Hyderabad (Sundew Properties Limited)	5,000	[4	3,305	1	335	5	2	3,645	12,846	0.73	2.57
Secured, listed, rated, secured, non-cumulative, taxable, transferable, redeemable non-convertible debentures ("Mindspace REIT Green Bond I")	First and exclusive charge registered by way of equitable mortgage (including receivables ansing therefrom) on the aggregate leasable area of approximately 1 067 million square feet or thereabouts in buildings no 5B and 9 of Mindspace Madhapur under SPV Intime Properties Limited (approx 245.977 sq. ft. in building no 5B and approx 821,717 building no 9) together with the proportionate undivided right, title and interest in (i) the notionally demarcated land admeasuring approximately 7,169.90 square metres (equivalent to 1.7717 acres) on which Building 5B is situated, and (ii) the notionally demarcated land admeasuring approximately 16,871.82 square metres (equivalent to 4.17 acres) on which Building 9 is situated.	5.500	1	1,048	174	3	25	-	1,247	11,996	0 23	2 19
Secured, listed, rated, non-cumulative, taxable, transferable, redeemable non-convertible debentures (NCD Series 6) *	a) first ranking sole and exclusive security interest, by way of a registered simple mortgage on identified units in buildings 6, 7 and 8 of Commerzone Yerwada adding to a cumulative carpet area of approximately 0.7msf across these 3 buildings at Commerzone Yerwada, Pune along with the common areas, usage and access rights appurtenant to the units mortgaged in Buildings 6, 7 and 8 as mentioned in the trust deed, situated on a notionally demarcated land admeasuring approximately 26,162 square metres. forming part of a portion of land larger land admeasuring 1,03,919 square metres (after deducting 21 square metres for road from total extent of 1,03,940 square metres) at Village Yerwada, Taluka Haveli, District Pune and within the limits of Pune Municipal Corporation	5,000	1	2,373	11	48	13	2	2,446	10,917	0.49	2 19
Secured, listed, rated, non-cumulative, taxable, transferable, redeemable non-convertible debentures (NCD Series 7)	first ranking sole and exclusive security interest, by way of an equitable mortgage on identified units in buildings 2A, 2B and 10 of Mindspace Madhapur adding to a cumulative carpet area of approximately 0.73 msf across these 3 buildings in buildings 2A, 2B and 10 as mentioned in the trust deed, situated on a notionally demarcated land admeasuring approximately 36,258 square metres, being and situated at Mindspace Madhapur, Madhapur Village, Serilingampally Mandal, Ranga Reddy District, Hyderabad	5,000	1	865	192		42	-	1,099	11,382	0.22	2 28
Secured, listed, rated, non-cumulative, taxable, transferable, redeemable non-convertible debentures (NCD Series 8)	first ranking sole and exclusive security interest, by way of an equitable mortgage on identified units in buildings 1, 4, 5 and Amenity building of Commerzone Yerwada adding to a cumulative leasable area of approximately 0.55 msf and carpet area of c.0.43 msf across these 4 buildings in buildings as mentioned in the trust deed, situated on a notionally demarcated land admeasuring approximately 27,826 square metres, being and situated at Village Yerawada, Taluka Haveli, District Pune and within the limits of Pune Municipal Corporation, and bounded as follows	3,400	l	1,669	3	176	2	35/	1,847	6,233	0.54	1 83
* This certificate is issued for the NCD 6 and accordingly Se	5 NOD (- 0.10	40,658	805	16,787	472	579	120		17,958	76,636	0.69	2.24

^{*} This certificate is issued for the NCD 6 and accordingly Security cover ratio for NCD 6 is 2.19.





Mindspace Business Parks REIT

Statement of Security Cover and Compliance Status of Financial Covenants for the year ended and as at 31 March 2024

c) Compliance of all the covenants of the issue in respect of listed debt securities of the Trust:

We have examined the compliances made by the listed entity in respect of the covenants of the issue of the listed debt securities (NCD's) and certify that the such covenants of the issue

I. Other covenants at Mindspace Business Parks REIT (the "REIT") Consolidated level

Particulars	D. I
Net Debt to NOI before regulatory income and expenses	Rs. in million
Net Debt (A) [Refer Note 3 & 4]	
NOI before regulatory income and expense for the year ended 31 March 2024 (B) [Refer Note 1 & 2]	67,368
Net Debt to NOI before regulatory income and expenses (A)/(B)	19,181
Maximum Net Daleta NOVA C	3,51
Maximum Net Debt to NOI before regulatory income and expenses as per Debenture Trust Deed for the aforesaid debentures	6.00
Loan to Value Ratio	
Loan (C)	
Value of asset (D) [Refer Note 5]	67,368
Loan to Value Ratio (C)/(D)	3,12,048
Maximum Loan to Value ratio as per Debenture Trust Deed for the aforesaid debentures	22%
and the same ratio as per Depending Trust Deed for the Aloresaid debentures	49%

- 1 Net operating income is determined on the basis of revenues from operation less direct operating expenses which includes maintenance services expense, property tax, insurance expense, cost of materials sold and cost of power purchased, if any
- 2 Net operating income is for the year from 1 April 2023 to 31 March 2024

- 2 Net operating income is for the year from 1 April 2023 to 31 March 2024
 3 Gross debt for REIT is external financial indebtedness availed including interest on the basis of its consolidated financial statements
 4 Gross Debt includes amortization charges recorded as per Ind-AS in the financial statements.
 5 Value of asset at consolidated level for the purpose of this calculation is fair value of investment properties, investment properties under construction and fair value of Camplus

For and on behalf of K Raheja Corp Investment Managers Private Limited (Formerly known as K Raheja

Corp Investment Managers LLP)
(acting as Manager of Mindspace Business Parks REIT)

Puete v chler

Preeti Chheda Chief Financial Officer 30 April 2024

Place Mumbai

Chartered Accountants
Lotus Corporate Park
1st Floor, Wing A- G
CTS No.185/A, Jay Coach
Off Western Express Highway
Goregaon (East)
Mumbai - 400 063
Maharashtra. India

Tel: +91 22 6245 1000 Fax: +91 22 6245 1001

REF: NVS/2023-24/063

Independent Auditor's Certificate on "Statement of Security Cover and Compliance Status of Financial Covenants" ("the Statement") in respect of Non-Convertible Debentures Series 7 of the Trust for the year ended and as at 31 March 2024

To,

The Board of Directors,

K. Raheja Corp Investment Managers Private Limited (formerly known as K Raheja Corp Investment Managers LLP) (The "Investment Manager")

(Acting in capacity as the Investment Manager of Mindspace Business Parks REIT)

Plot No. C -30, Block 'G',

Opp. SIDBI, Bandra Kurla Complex,

Bandra (East), Mumbai 400051

- 1. This certificate is issued in accordance with the terms of our engagement letter dated 18 July 2023.
- 2. We, Deloitte Haskins & Sells LLP, Chartered Accountants, the Statutory Auditors of Mindspace Business Parks REIT ("the Trust"/ "REIT"), have been requested by the Management of the Trust to certify the Statement in respect of Non-Convertible Debentures Series 7 of the Trust for the year ended and as at 31 March 2024.

The Statement is prepared by the Management of Investment Manager from the audited books of account and other relevant records and documents maintained by the Trust and its subsidiaries (REIT SPVs) as at 31 December 2023 pursuant to requirements of Circular no. SEBI / HO / MIRSD / MIRSD _ CRADT / CIR / P / 2022 / 67 dated May 19, 2022 issued by Securities and Exchange Board of India in terms of Regulation 54 read with Regulation 56(1)(d) of Securities and Exchange Board of India (Listing Obligations and Disclosure Requirements) Regulations, 2015 and Regulation 15(1)(t) of Securities and Exchange Board of India (Debenture Trustees) Regulations, 1993 (hereinafter referred together as "the SEBI Regulations"), as amended, for the purpose of submission to Catalyst Trusteeship Limited, Debenture Trustee of the above mentioned Non-Convertible Debentures Series 7 (hereinafter referred to as "the Debenture Trustee")/Stock exchanges. The responsibility for compiling the information contained in the Statement is of the Management of the Investment Manager and the same is initialed by us for identification purposes only.

Management's Responsibility

- 3. The preparation of the Statement is the responsibility of the Management of the Investment Manager, including the preparation and maintenance of all accounting and other relevant supporting records and documents. This responsibility includes collecting, collating, validating data and design, implementation and maintenance of internal control relevant to the preparation and presentation of the Statement and applying an appropriate basis of preparation; and making estimates that are reasonable in the circumstances. The management is solely and entirely responsible for determining the fair value of the assets included in the statement.
- 4. The Management of the Investment Manager is also responsible for ensuring that the Trust complies with all the relevant requirements of the SEBI Regulations and Debenture Trust Deed for providing all relevant information to the Debenture Trustees and for complying with all the covenants as prescribed in the Debenture Trust Deed.

Auditor's Responsibility

- 5. Pursuant to the requirements of Circular no. SEBI / HO / MIRSD / MIRSD _ CRADT / CIR / P / 2022 / 67 dated May 19, 2022 issued by Securities and Exchange Board of India, our responsibility for the purpose of this certificate is to provide a limited assurance on whether the details included in the Statement related to the Trust in respect of the Non-Convertible Debentures Series 7 for the year ended and as at 31 March 2024 have been accurately extracted from the audited books of account and other relevant records and documents maintained by the Trust and REIT SPVs . This did not include the evaluation of adherence by the Trust and REIT SPVs with all the applicable guidelines of the SEBI Regulations.
- 6. The engagement involves performing procedures to obtain sufficient appropriate evidence to provide limited assurance on the Statement as mentioned in paragraph 5 above. The procedures performed vary in nature and timing from, and are less in extent than for, a reasonable assurance engagement. Consequently, the level of assurance obtained in a limited assurance engagement is substantially lower than the assurance that would have been obtained had a reasonable assurance engagement been performed.

Accordingly, we have performed the following procedures in relation to the Statement:

- a) Read the Statement received from the management of Investment manager.
- b) Traced the book value of assets from the audited books of account of the Trust as at 31 March 2024 and other relevant records and documents maintained by the Trust, in the normal course of its business.
- c) Reviewed the Debenture Trust Deed to understand the nature of charge (viz. exclusive charge or pari-passu charge) on assets.
- d) Obtained Register of Charges filed by the REIT SPVs as per the requirements of the Companies Act, 2013 to confirm the disclosure of the secured assets.
- e) Obtained a confirmation provided by management of K. Raheja IT Park (Hyderabad) Limited ("REIT SPV") for the book value of assets against which Non-Convertible Debentures Series 7 are mortgaged and traced to the book value of assets included in the Statement of security cover.
- f) Obtained a confirmation provided by management of Mindspace Business Parks Private Limited, Sundew Properties Limited, Gigaplex Estate Private Limited and Intime Properties Limited ("REIT SPVs") for the book value of assets against which other Debt Securities are mortgaged and traced to the book value of assets included in Table II – Security cover on consolidated basis for the listed entity.
- g) Performed necessary inquiries with the management and obtained necessary representations.
- h) Tested the arithmetical accuracy of the information included in the Statement.
- i) Traced the fair value of the assets from the Valuation report issued by valuers provided to us by the Management on which we have placed reliance.
- j) Obtained the working prepared by the Management for compliance with the relevant ratios related to the Trust and REIT SPVs and recomputed the ratios.

The audited financial statements for the year ended 31 March 2024, have been audited by us, on which we have issued unmodified opinion vide our report dated 30 April 2024. Our audit of these financial statements was conducted in accordance with the Standard on Auditing("SAs") and other applicable authoritative pronouncements, issued by the Institute of Chartered Accountants of India ("ICAI"). This Standard requires that we plan and perform the audit to obtain reasonable assurance about whether the financial statements are free from material misstatement.

- 7. We conducted our examination and obtained the explanations in accordance with the Guidance Note on Reports or Certificates for Special Purposes issued by the ICAI. This Guidance Note requires that we comply with the ethical requirements of the Code of Ethics issued by the ICAI.
- 8. We have complied with the relevant applicable requirements of the Standard on Quality Control (SQC) 1, Quality Control for Firms that Perform Audits and Review Historical Financial Information, and Other Assurance and Related Services Engagements.

Conclusion

9. Based on the procedures performed as referred to in paragraph 6 above and according to the information, explanations and representation provided to us by the Management of the Investment Manager, nothing has come to our attention that causes us to believe that the details included in the Statement read with the notes related to the Trust have not been accurately extracted from audited books of account of the Trust and REIT SPVs for the year ended and as at 31 March 2024 and other relevant records and documents maintained by the Trust and REIT SPVs.

Restriction on Use and Distribution

10. This certificate is addressed and provided to the Board of Directors of the Investment Manager solely for the purpose of submission to the Stock exchanges/Debenture Trustee and should not be used by any other person or for any other purposes without our prior consent in writing. Accordingly, we do not accept or assume any liability or any duty of care for any other purpose or to any other person to whom this certificate is shown or into whose hands it may come without our prior consent in writing.

For **DELOITTE HASKINS & SELLS LLP**

Chartered Accountants (Firm's Registration No.117366W / W-100018)

Nilesh Vasant Shah Digitally signed by Nilesh Vasant Shah Date: 2024.04.30 13:48:29 +05'30'

Nilesh Shah

Partner Membership No. 49660 UDIN: 24049660BKFRQQ9179

Place: Mumbai Date: 30 April, 2024

Mindspace Business Parks REIT

Statement of Security Cover and Compliance Status of Financial Covenants for the year ended and as at 31 March 2024

a. The listed entity viz. Mindspace Business Parks REIT ("Mindspace REIT" / "REIT") through its managers Kaheja Corp Investment Managers LLP), ("Manager"), has vide its Executive Committee Meeting dated 2 June 2023, has issued the following listed debt securities:

ISIN	Private Placement/Public Issue	Secured/ Unsecured	Sanctioned amount (Rs. in Million)
INE0CCU07090	Private Placement	Secured	5,000

b. Security Cover for listed debt securities at Standalone level:

The financial information as at 31 March 2024 has been extracted from the audited books of account for the year ended 31 March 2024 and other records of the REIT and K Raheja IT Park Limited ("KRIT/ REIT SPV") (the "books of account and other records of REIT and KRIT").

ASSETS Property, Plant and Equipment/ Investment Property Capital Work-in- Progress	Description of asset for which this certificate relate NA	Debt for which this certificate being issued Book Value NA NA NA	Exclusive Charge Other Secured Debt Book Value	Pari-Passu Charge Debt for which this certifica te being issued Yes/No	Pari- Passu Charge Assets shared by pari passu debt holder (includes debt for which this certificate is issued & other debt with paripassu charge) Book Value	Pari- Passu Charge Other assets on which there is pari- Passu charge (excluding items covered in column F)	Assets not offered as Security	Elimination (amount in negative) debt amount considere d more than once (due to exclusive plus	(Total C to I)	Market Value for Assets	Related to only tho Carrying /book value for exclusive charge assets where market value is not ascertainable or applicable (For	Market Value for Pari passu charge	by this certificate Carrying value/book value for pari passu charge assets where market value is not	Total
ASSETS Property, Plant and Equipment/ Investment Property Capital Work-in- Progress Right of Use Assets Goodwill Intangible Assets Intangible Assets under Development Investment Investment Property (Note 6, 7, 2 and 10) Investment Property under Construction (Note 10)	NA	Book Value NA NA NA NA	Book Value NA	this certifica te being issued	passu debt holder (includes debt for which this certificate is issued & other debt with pari- passu charge)	which there is pari- Passu charge (excluding items covered in column		considere d more than once (due to		for Assets	charge assets where market value is	for Pari passu charge	pari passu charge assets	
ASSETS Property, Plant and Equipment/ Investment Property Capital Work-in- Progress Right of Use Assets Goodwill Intangible Assets Intangible Assets under Development Investment Investment Property (Note 6, 7, 2 and 10) Investment Property under Construction (Note 10)	NA NA NA NA NA	NA NA NA	NA	Yes/No	Bank Value		F-15-F	pari passu charge)		charged on Exclusive basis	Eg. Bank Balance, DSRA market value is not applicable)	Assetsviii Relating to Column F	ascertainable or applicable (For Eg. Bank Balance, DSRA market value is not applicable)	Value(=K+L+ + N)
Property, Plant and Equipment/ Investment Property Capital Work-in- Progress Right of Use Assets Goodwill Intangible Assets Intangible Assets under Development Investment Investment Property (Note 6, 7, 2 and 10) Investment Property under Construction (Note 10)	NA NA NA NA NA	NA NA			SPORT THEE	Book Value								
Capital Work-in- Progress Right of Use Assets Goodwill Intangible Assets Intangible Assets under Development Investment Investment Property (Note 6, 7, 2 and 10) Investment Property under Construction (Note 10)	NA NA NA NA NA	NA NA												
Right of Use Assets Goodwill Intangible Assets Intangible Assets under Development Investment Investment Property (Note 6, 7, 2 and 10) Investment Property under Construction (Note 10)	NA NA NA NA	NA		No	NA	NA		NA		NA	NA	NA	NA NA	
Goodwill Intangible Assets Intangible Assets under Development Investment Investment Property (Note 6, 7, 2 and 10) Investment Property under Construction (Note 10)	NA NA NA		NA	No	NA	NA	- 1	NA		NA	NA	NA	NA NA	
Intangible Assets Intangible Assets under Development Investment Investment Property (Note 6, 7, 2 and 10) Investment Property under Construction (Note 10)	NA NA	3.7.4	NA	No	NA	NA	• 1	NA		NA	NA	NA	NA	
Intangible Assets under Development Investment Investment Property (Note 6, 7, 2 and 10) Investment Property under Construction (Note 10)	NA	NA	NA	No	NA .	NA	•	NA	- 3	NA	NA	NA	NA NA	
Investment Investment Property (Note 6, 7, 2 and 10) Investment Property under Construction (Note 10)		NA	NA	No	NA	NA	-	NA		NA	NA	NA	NA NA	
Investment Property (Note 6, 7, 2 and 10) Investment Property under Construction (Note 10)		NA	NA	No	NA	NA	*	NA		NA	NA	NA	NA NA	
Investment Property under Construction (Note 10)	NA	NA	NA	No	NA	NA	1,54,103	NA	1,54,103	NA	NA	NA	NA NA	
	Note 8	865	NA	No	NA	NA	*:	(865)		11,382	NA	NA	NA NA	11,3
Finance Lease (Note 6, 7, 2 and 10)	Note 8	192	NA	No	NA	NA	-	(192)	- 2		NA	NA	NA NA	
	Note 8								10.010	NA	NA	NA	NA NA	
Loans	NA	NA	NA	No	NA	NA	43,818	NA	43,818	NA	NA NA	NA	NA NA	_
Inventories (Note 4, 5 and 8)	Note 8		NA	No	NA	NA		***		NA	NA 42	NA	NA NA	
Trade Receivables (Note 4, 5 and 8)	NA	42		No	NA	NA		(42)		NA		NA NA	NA NA	
Cash and Cash Equivalents (Note 11)	NA	NA NA	NA	No	NA	NA	3.038	NA	3,038	NA	NA NA	NA NA	INA .	
Bank Balances other than Cash and Cash Equivalents (Note 11)	NA	NA	NA	No	NA	NA		NA	3	NA	NA	NA	NA	
Others	NA	NA	NA	No	NA	NA	952	NA	952	NA	NA	NA	NA NA	1
Total	(F)	1,099				2	2,01,911	(1,099)	2,01,911	11,382	42	(37)	-	11,4
LIABILITIES													<u> </u>	1
pertains (Note 1)	secured listed rated non-cumulative axable, transferable, redeemable non-convertible debentures (NCD Series 7)	5,000	NA	No	NA:	NA	NA	(14)	4,986	NA.	.NA	NA	NA	
Other debt sharing pari-passu charge withabove debt	NA		NA	No	NA	NA	NA	NA	12	NA	NA	NA	NA	
Other Debt (Note 2 and 10A)	NA		28,304	No	NA	4,986	1,446	(4,986)	29,750	NA	NA	NA	NA	
Subordinated debt	NA		NA	No	NA	NA	NA	NA	-	NA	NA	NA	NA	
Borrowings (Note 3)	NA		NA	No	NA	NA	NA	NA		NA	NA	NA	NA	1
Bank	NA	not to be filled	NA	No	NA	NA	NA	NA	3	NA	NA	NA	NA	
Debt Securities	NA	1	NA	No	NA	NA	NA	NA		NA	NA	NA	NA	
Others	NA		NA	No	NA	NA .	NA	NA		NA	NA	NA	NA	
Trade payables	NA		NA	No	NA	NA NA	15	NA	15	NA	NA	NA	NA	
Lease Liabilities	NA		NA	No	NA	NA	NA	NA		NA	NA	NA	NA NA	
Provisions	NA		NA	No	NA	NA	NA	NA	- 3	NA	NA .	NA	NA	
Accrued Interest on Debt	NA	1	795	No	NA	9	34	(9)	830					
Others	NA NA	NA	NA	No	NA	NA	62		62	NA	NA	NA	NA	2
Total		5,001	29,099			4,995	1,557	(5,009)	35,643					-
Cover on Book Value		0.22			NA									
Cover on Market Value (Note 7)		2.28 Exclusive Security Cover Ratio			NA Pari-Passu Security Cover Ratio									+

Note 1: Value of NCD excludes Ind AS adjustment of Rs 14 Million, which is eliminated to ensure liability is reconciled with balance sheet

Note 2: For the purpose of the preparation of the table above, we have considered book value of assets Secured which are in the books of K Raheja IT Park Limited (Subsidiary/ REIT SPV). We have eliminated the same through column I to reconcile with financials

Note 3: Other debts are secured against assets of other REIT SPVs which are disclosed in Table II - Security cover on consolidated basis

Note 4: While determining outstanding receivables as on 31 March 2024, the balances considered are net of advances, if any Also, common area maintenance charges and other utility charges payable by the tenant with respect to the maintenance of the Mortgaged Properties are included

Note 5: The above receivables are with respect to the mortgaged properties only. Fair value of receivable approximates its carrying value.

Note 6: Book value of Investment Property is written down value of the secured asset. The common cost which is not identifiable against secured asset is not allocated (including cost of Power Assets). Further, Ind AS adjustment are not considered on secured assets.

Note 7: Market value of secured assets has been calculated as per the requirement of the Debenture Trust Deed

Note 8: a) first ranking sole and exclusive security interest. by way of an equitable mortgage on identified units in buildings 2A. 2B and 10 of Mindspace Madhapur adding to a cumulative carpet area of approximately 36.258 square metres, being and situated at Mindspace Madhapur, Madhapur Village, Serilingampally Mandal, Ranga Reddy District, Hyderabad.

Note 9 Assets which are not identifiable at the building level but are mortgaged against the debt/borrowing have not been bifurcated/ disclosed separately

Note 10. The market value of the security has been considered based on the valuation reports issued by an independent valuer as at 31 March 2024.

Note 10A: other debt includes commercial paper issued during Q3 FY 2023-2024

Note 11. The monies lying to the credit of Escrow account as set out under the Mortgage Documents is excluded for computing Security cover in the above table





Mindspace Business Parks REIT
Statement of Security Cover and Compliance Status of Financial Covenants for the year ended and as at 31 March 2024

b. Security Cover on Consolidated basis for listed debt securities:

Table H. Camaita anno a Camaita and ball for the Paris and

Column A	Column B	Column C	Column D	Column E	Column F	Column G	Column H	Column I	Column J	Column K	Column L	Column M	Column N	Column O
		Exclusive Charge	Exclusive Charge	Pari-Passu Charge	Pari-Passu Charge	Pari- Passu Charge	Assets not offered as Security	Elimination (amount in negative)	(Total C to I)		Related to only	hose items covere	d by this certificate	
Particulars	Description of asset for which this certificate relate	Debt for which this certificate being issued	Other Secured Debt	Debt for which this certifica te being issued	Assets shared by pari passu debt holder (includes debt for which this certificate is issued & other debt with pari-passu charge)	items covered in column F)		debt amount considere d more than once (due to exclusive plus pari passu charge)		Market Value for Assets charged on Exclusive basis	Carrying /book value for exclusive charge assets where market value is not ascertainable or applicable (For Eg. Bank Balance, DSRA market value is not applicable)	Market Value for Pari passa charge Assetsvii Relating to Column F	Carrying value/book value for pari passa charge assets where market value is not ascertainable or applicable (For Eg. Bank Balance, DSRA market value is not applicable)	Value(=K+L+N
(Rs. In Million)		Book Value	Book Value	Yes/No	Book Value	Book Value				See 1 L				
ASSETS														
Property, Plant and Equipment/Investment Property	NA	NA NA	NA	No	NA	NA	3.8	141		NA	NA	NA	NA	
Capital Work-in- Progress	NA	NA NA	NA	No	NA	NA	925	1321	(4)	NA	NA	NA.	NA	
Right of Use Assets	NA	NA NA	NA	No	NA	NA		NA	[2]	NA	NA	NA	NA	
Goodwill	NA	NA NA	NA	No	NA	NA	3#	IVA	34)	NA	NA	NA	NA	
Intangible Assets	NA	NA	NA	No	NA NA	ÑĀ		1.111	13	NA	NA	NA	NA	
Intangible Assets under Development	NA	NA NA	NA	No	NA	NA		1.01	- 4	NA	NA	NA	NA	4
Investment	NA	NA NA	NA	No	NA	NA NA	1,54,103		1,54,103	NA	NA	NA	NA NA	
Investment Property (Note 6, 7, 2 and 8)	Note 11	15,311	NA	No	1,476			(16,787)			NA	NA	NA	_
Investment Property under Construction	Note 11	390	NA	No	82		(6	(472)	54	76,636		NA	NA	76,63
Finance Lease	Note 11	579	NA	No	NA	NA NA		(317)			NA	NA	NA	
Loans	NA:	NA NA	NA	No	NA	NA	43,818	NA	43,818	NA	NA	NA	NA	
Inventories	Note 11	-	NA	No	NA	NA NA	16			NA	:•	NA	NA	
Trade Receivables (Note 4, 5 and 2)	Note 11	120	NA	No	NA	NA		(120)	€.	NA	120		NA	12
Cash and Cash Equivalents (Note 9)	NA	NA NA	NA	No	NA	NA	3,038	NA	3,038	NA	NA	NA	NA	
Bank Balances other than Cash and ash Equivalents (Note 9)	NA	NA	NA	No	NA	NA	1.40	NA	=	NA	NA	NA	NA	
Others (Note 3)	NA	NA	NA	No	NA	NA -	952	NA	952	NA	NA.	NA	NA	
Fotal		16.399			1,558	-	2.01.911	(17.957)	2.01.911	76,636	120			76.75
LIABILITIES														
Debt securities to which this certificate ertains (Note 1)	Note 10	33.400	NA	No	NA	NA	NA	(110)	33.290	NA	NA	NA	NA	
Other debt sharing pari-passu charge with bove debt (Note 10)	NA		NA	Yes	7,258	NA	NA	(7.258)	3	NA	NA	NA	NA	
Other Debt (Note 10A)	NA		NA	No	NA	NA	1,446	NA	1,446	NA	NA	NA	NA NA	
Subordinated debt	NA		NA	No	NA	NA	NA	NA	-	NA	NA NA	NA	NA	
Borrowings	NA	not to be filled	NA	No	NA	NA	NA	NA NA	7	NA	NA	NA	NA NA	
lank	NA NA		NA	No	NA	NA NA	NA	NA	- 2	NA	NA	NA	NA NA	
Dehr Securities	NA		NA	No	NA	NA	NA	NA	-	NA	NA	NA	NA	
Jihers	NA		NA	No	NA.	NA	NA	NA.		NΛ	NA	NA	NA	
rade payables	NA		NA	No	NA	NA	15	NA	15	NA	NA	NA	NA.	
Lease Liabilities	NA		NA	No	NA	NA	NA	NA	3	NA	NA	NA	NA	
Provisions	NA		NA	No	NA	NA	NA	NA	20	NA	NA NA	NA	NA	
Accrued Interest on Debt	NA	796	NA	No	9	NA	34	(9)	830	NA	NA	NA	NA	
Others	NA	NA NA	NA	No	NA	NA	62		62	NA	NA	NA	NA	
l'otal	4	34,196		\\e^{-1}	7,267		1.557	(7.377)	35,643	- 2	2			
over on Book Value		0.48			0.21									
over on Market Value (Note 7 and 11)		2.24			Note 7									
		Exclusive Security Cover Ratio			Pari-Passu Security Cover Ratio									

Note 1: Ind AS adjustment amounting to Rs. 110 million is disclosed in Column I to reconcile the balance of NCDs/MLDs/GBs with financial statements

Note 2: For the purpose of the preparation of the table above, we have considered book value of assets Secured which are in the books of REIT SPVs. We have eliminated the same through column I to reconcile with financials

Note 3: Assets which are not identifiable at the building level but are mortgaged against the debt/borrowing have not been bifurcated/ disclosed separately.

Note 4: While determining outstanding receivables as on 31 March 2024, the balances considered are net of advances, if any. Also, common area maintenance charges and other utility charges payable by the tenant with respect to the maintenance of the Mortgaged Properties are included.

Note 5: The above receivables are with respect to the mortgaged properties only. Fair value of receivable approximates its carrying value.

Note 6: Book value of Investment Property is written down value of the secured asset. The common cost which is not identifiable against secured asset is not allocated (including cost of Power Assets). Further, Ind AS adjustment are not considered on secured assets.

Note 7: Market value of secured assets has been calculated as per the requirement of the Debenture Trust Deed.

Note 8: The market value of secured assets has been calculated as per the requirement of the Debenture Trust Deed.

Note 9: Market value of secured assets has been calculated as per the requirement of the Debenture Trust Deed.

Note 8: The market value of the security has been considered based on the valuation reports issued by an independent valuer for the value as at 31 March 2024 except for NCD 6 and NCD 8 where valuation date is 1 April 2024 and 31 January 2024 respectively. Note 9: The monies lying to the credit of Escrow account as set out under the Mortgage Documents is excluded for computing Security cover in the above table.

Note 10: There are other borrowings in the books of REIT SPV which are sharing the same Pari Passu secured assets and Hence amount of such other debts has been disclosed and then eliminated from column I to reconcile with financials.

Note 10A other debt includes commercial paper issued during Q3 FY 2023-2024





Mindspace Business Parks REIT
Statement of Security Cover and Compliance Status of Financial Covenants for the year ended and as at 31 March 2024
Note 11: Summary of all the debts, security, book value and Market value.

(Rs. In Million)

(Rs. In Million)												
Name of Debt (NCDs/MLDs)	Security	Debt at Face value excluding Ind AS impact	Accraed Interest	Investment Property	Investment Property under Construction	Finance Lease	Book Value Trade Receivables	Inventory	Total	Market Value	Book Value	Market Value
10 year G-Sec linked secured, listed, senior, taxable, non- cumulative, rated, principal protected – market linked, redeemable, non-convertible debentures ("Market Linked Debentures / MLD Series 2")	First and exclusive charge being created by way of equitable mortgage on the aggregate leasable area of approximately 13,71,442 Sq. Ft. or thereabouts in buildings no. 12A and Units of Building 12B of Madhapur, Hyderabad (approx. 1,05,9140 sq. ft. in building no. 12B) together with the proportionate undivided right, title and interest in the notionally demarcated land admeasuring approximately 29,842 sq. mtrs on which the said two building no. 12A and 12B, out of all those pieces and parcels of larger land that are situated, lying and being in Madhapur Village, Serilingampally Mandal, Ranga Reddy District, Hyderabad ("Mortgaged Properties"), for MLD Series 2. (Sundew Properties Limited).		791	1,591	10	-	22	:=1	1,622	10,270	0.36	2.27
Secured, listed, senior, taxable, non-cumulative, rated, redeemable non-convertible debentures (NCD Series 2)	a) First and exclusive charge being registered by way of simple mortgage (including receivables arising therefrom) on the aggregate leasable area of approximately 151,460 Sq. Ft. or thereabouts in building no. 4 of Commerzone Yerawada together with the proportionate undivided right, title and interest in the notionally demarcated land admeasuring approximately 9,561 sq. mtrs. on which the said building, out of all those pieces and parcels of larger land that are situated, lying and being in Village Yerawada, Taluka Haveli, District Pune ("Mortgaged Properties") of NCD Series 2. (Mindspace Business Park Private Limited)			325		21	3	*	348	1,911	0 46	2.55
Secured, listed, senior, taxable, non-cumulative, rated, redeemable non-convertible debentures (NCD Series 3) (Note 10)	a) First and exclusive charge being registered by way of simple mortgage on the carpet area of approximately 5,52,974 Sq. Ft. (save and except entire 2nd floor admeasuring 11,883 Sq. Ft. carpet area in building no. 2) (the building no. 2) situated on the Mortgage land along with proportionate covered and open parking spaces, in Building 2 together with all the beneficial rights, title and interest of the Assets SPV in appurtenant to Building 2 and all erections. The Building 2 is situated on a portion of the Mortgage Land admeasuring 8.04 Hectares, which portion is notified as a Special Economic Zone & first and exclusive charge being registered by way of simple mortgage on the identified units with aggregating to carpet area of approximately 4,61,527 Sq. Ft. (identified units of building no. 3) situated on the Mortgage land along with proportionate covered and open parking spaces, in Building 3 together with		~	4,135	3	-	7	(2)	4,146	11,081	0.83	2 22
	all the beneficial rights, title and interest of the Assets SPV in appurtenant to Building 3 and all erections ("Mortgaged Properties") of NCD Series 3 as further detailed in transaction documents A first ranking pari passu charge by way of a simple mortgage over the Mortgaged Land as further detailed in transaction documents. (Gigaplex Estate Private Limited)	7,258	9	1,476	82			12	1,558	Note 7	0.21	Note 7
Secured, listed, senior, taxable, non-cumulative, rated, redeemable non-convertible debentures (NCD Series 4)	a) First ranking sole and exclusive security interest by way of an equitable mortgage on carpet area of approximately 779,466 sq ft in building 12 D (identified units in building) along with the common areas, usage and access rights appurtenant to the units mortgaged in Building 12D as mentioned in the trust deet, situated on a notionally demarcated land admeasuring approximately 17414 77 square metres (equivalent to 4 30 acres), forming part of a portion of land admeasuring 14 02 hectares equivalent to 34 64 acres or thereabout declared as 'Special Economic Zone' land from and out of the larger piece of land bearing Survey no 64(part), lying being and situated at Madhapur Village, Serilingampally Mandal, Ranga Reddy District, Hyderabad (Sundew Properties Limited)		1	3,305	1	335	5	35	3,645	12,846	0.73	2.57
Secured, listed, rated, secured, non-cumulative, taxable, ransferable, redeemable non-convertible debentures "Mindspace REIT Green Bond I')	First and exclusive charge registered by way of equitable mortgage (including receivables ansing therefrom) on the aggregate leasable area of approximately 1 067 million square feet or thereabouts in buildings no 5B and 9 of Mindspace Madhapur under SPV Intime Properties Limited (approx 245,977 sq. ft. in building no 5B and approx 821,717 building no 9) together with the proportionate undivided right, title and interest in (i) the notionally demarcated land admeasuring approximately 7,169.90 square metres (equivalent to 17717 acres) on which Building 5B is situated, and (ii) the notionally demarcated land admeasuring approximately 16,871.82 square metres (equivalent to 4.17 acres) on which Building 9 is situated.		,	1,048	174	-	25	.2.	1,247	11,996	0 23	2 19
ecured, listed, rated, non-cumulative, taxable, transferable, edeemable non-convertible debentures (NCD Series 6)	a) first ranking sole and exclusive security interest, by way of a registered simple mortgage on identified units in buildings 6, 7 and 8 of Commerzone Yerwada adding to a cumulative carpet area of approximately 0.7msf across these 3 buildings at Commerzone Yerwada. Pune along with the common areas, usage and access rights appurtenant to the units mortgaged in Buildings 6, 7 and 8 as mentioned in the trust deed, situated on a notionally demarcated land admeasuring approximately 26,162 square metres, forming part of a portion of land larger land admeasuring 1,03,919 square metres (after deducting 21 square metres for road from total extent of 1,03,940 square metres) at Village Yerwada, Taluka Haveli, District Pune and within the limits of Pune Municipal Corporation		1	2,373	11	48	13	(e)	2,446	10,917	0 49	2 15
ecured, listed, rated, non-cumulative, taxable, transferable, edeemable non-convertible debentures (NCD Series 7) *	first ranking sole and exclusive security interest, by way of an equitable mortgage on identified units in buildings 2A, 2B and 10 of Mindspace Madhapur adding to a cumulative carpet area of approximately 0.73 msf across these 3 buildings in buildings 2A, 2B and 10 as mentioned in the trust deed, situated on a notionally demarcated land admeasuring approximately 36,258 square metres, being and situated at Mindspace Madhapur, Madhapur Village, Serilingampally Mandal, Ranga Reddy District, Hyderabad		1	865	192	-	42	(*	1,099	11,382	0 22	2 28
ecured, listed, rated, non-cumulative, taxable, transferable, edeernable non-convertible debentures (NCD Series 8)	first ranking sole and exclusive security interest, by way of an equitable mortgage on identified units in buildings 1, 4, 5 and Amenity building of Commerzone Yerwada adding to a cumulative leasable area of approximately 0.55 msf and carpet area of c.0.43 msf across these 4 buildings in buildings as mentioned in the trust deed, situated on a notionally demarcated land admeasuring approximately 27,826 square metres, being and situated at Village Yerawada, Taluka Haveli, District Pune and within the limits of Pune Municipal Corporation, and bounded as follows		1	1,669		176		*	1,847		0 54	
		40,658	805	16,787	472	579	120	(4)	17,958	76,636	0.69	2.24

^{*} This certificate is issued for the NCD 7 and accordingly Security cover ratio for NCD 7 is 2.28





Statement of Security Cover and Compliance Status of Financial Covenants for the year ended and as at 31 March 2024

c) Compliance of all the covenants of the issue in respect of listed debt securities of the Trust:

We have examined the compliances made by the listed entity in respect of the covenants of the issue of the listed debt securities (NCD's) and certify that the such covenants of the issue

I. Other covenants at Mindspace Business Parks REIT (the "REIT") Consolidated level

Particulars	Rs. in million
Net Debt to NOI before regulatory income and expenses	To in minion
Net Debt (A) [Refer Note 3 & 4]	67,368
NOI before regulatory income and expense for the year ended 31 March 2024 (B) [Refer Note 1 & 2]	
Net Debt to NOI before regulatory income and expenses (A)/(B)	19 181
Maximum Net Debt to NOI before regulatory income and expenses as per Debenture Trust Deed for the aforesaid debentures	6,00
Loan to Value Ratio	
Loan (C)	67.368
Value of asset (D) [Refer Note 5]	
Loan to Value Ratio (C)/(D)	3,12,048
Maximum Loan to Value ratio as per Debenture Trust Deed for the aforesaid debentures	22%
to value ratio as per processing retain Deed for the atoresaid dependings	49%

- NOI is determined on the basis of earnings before interest, depreciation and amortisation and tax after extinguishing the movement in all regulatory deferral account balances from other income and expenses
- 2 NOI is for the year ended from 1 April 2023 to 31 March 2024

- 3 Gross debt for REIT is external financial indebtedness availed including interest on the basis of its consolidated financial statements
 4 Gross Debt includes amortization charges recorded as per Ind-AS in the financial statements
 5 Value of asset at consolidated level for the purpose of this calculation is fair value of investment properties, investment properties under construction and fair value of Camplus

For and on behalf of K Raheja Corp Investment Managers Private Limited (Formerly known as K Raheja Corp Investment Managers LLP)

(acting as Manager of Mindspace Business Parks REIT)

Preeti Chheda Chief Financial Officer 30 April 2024 Place Mumbai

Chartered Accountants
Lotus Corporate Park
1st Floor, Wing A- G
CTS No.185/A, Jay Coach
Off Western Express Highway
Goregaon (East)
Mumbai - 400 063
Maharashtra. India

Tel: +91 22 6245 1000 Fax: +91 22 6245 1001

REF: NVS/2023-24/064

Independent Auditor's Certificate on "Statement of Security Cover and Compliance Status of Financial Covenants" ("the Statement") in respect of Non-Convertible Debentures Series 8 of the Trust for the year ended and as at 31 March 2024

To,

The Board of Directors,

K. Raheja Corp Investment Managers Private Limited (formerly known as K Raheja Corp Investment Managers LLP) (The "Investment Manager")

(Acting in capacity as the Investment Manager of Mindspace Business Parks REIT)

Plot No. C -30, Block 'G',

Opp. SIDBI, Bandra Kurla Complex,

Bandra (East), Mumbai 400051

- 1. This certificate is issued in accordance with the terms of our engagement letter dated 18 July 2023.
- 2. We, Deloitte Haskins & Sells LLP, Chartered Accountants, the Statutory Auditors of Mindspace Business Parks REIT ("the Trust"/ "REIT"), have been requested by the Management of the Trust to certify the Statement in respect of Non-Convertible Debentures Series 8 of the Trust for the year ended and as at 31 March 2024.

The Statement is prepared by the Management of Investment Manager from the audited books of account and other relevant records and documents maintained by the Trust and its subsidiaries (REIT SPVs) as at 31 December 2023 pursuant to requirements of Circular no. SEBI / HO / MIRSD / MIRSD _ CRADT / CIR / P / 2022 / 67 dated May 19, 2022 issued by Securities and Exchange Board of India in terms of Regulation 54 read with Regulation 56(1)(d) of Securities and Exchange Board of India (Listing Obligations and Disclosure Requirements) Regulations, 2015 and Regulation 15(1)(t) of Securities and Exchange Board of India (Debenture Trustees) Regulations, 1993 (hereinafter referred together as "the SEBI Regulations"), as amended, for the purpose of submission to IDBI Trusteeship Services Limited, Debenture Trustee of the above mentioned Non-Convertible Debentures Series 8 (hereinafter referred to as "the Debenture Trustee")/Stock exchanges. The responsibility for compiling the information contained in the Statement is of the Management of the Investment Manager and the same is initialed by us for identification purposes only.

Management's Responsibility

- 3. The preparation of the Statement is the responsibility of the Management of the Investment Manager, including the preparation and maintenance of all accounting and other relevant supporting records and documents. This responsibility includes collecting, collating, validating data and design, implementation and maintenance of internal control relevant to the preparation and presentation of the Statement and applying an appropriate basis of preparation; and making estimates that are reasonable in the circumstances. The management is solely and entirely responsible for determining the fair value of the assets included in the statement.
- 4. The Management of the Investment Manager is also responsible for ensuring that the Trust complies with all the relevant requirements of the SEBI Regulations and Debenture Trust Deed for providing all relevant information to the Debenture Trustees and for complying with all the covenants as prescribed in the Debenture Trust Deed.

Auditor's Responsibility

- 5. Pursuant to the requirements of Circular no. SEBI / HO / MIRSD / MIRSD _ CRADT / CIR / P / 2022 / 67 dated May 19, 2022 issued by Securities and Exchange Board of India, our responsibility for the purpose of this certificate is to provide a limited assurance on whether the details included in the Statement related to the Trust in respect of the Non-Convertible Debentures Series 8 for the year ended and as at 31 March 2024 have been accurately extracted from the audited books of account and other relevant records and documents maintained by the Trust and REIT SPVs . This did not include the evaluation of adherence by the Trust and REIT SPVs with all the applicable guidelines of the SEBI Regulations.
- 6. The engagement involves performing procedures to obtain sufficient appropriate evidence to provide limited assurance on the Statement as mentioned in paragraph 5 above. The procedures performed vary in nature and timing from, and are less in extent than for, a reasonable assurance engagement. Consequently, the level of assurance obtained in a limited assurance engagement is substantially lower than the assurance that would have been obtained had a reasonable assurance engagement been performed.

Accordingly, we have performed the following procedures in relation to the Statement:

- a) Read the Statement received from the management of Investment manager.
- b) Traced the book value of assets from the audited books of account of the Trust as at 31 March 2024 and other relevant records and documents maintained by the Trust, in the normal course of its business.
- c) Reviewed the Debenture Trust Deed to understand the nature of charge (viz. exclusive charge or pari-passu charge) on assets.
- d) Obtained Register of Charges filed by the REIT SPVs as per the requirements of the Companies Act, 2013 to confirm the disclosure of the secured assets.
- e) Obtained a confirmation provided by management of Mindspace Business Parks Private Limited ("REIT SPV") for the book value of assets against which Non-Convertible Debentures Series 8 are mortgaged and traced to the book value of assets included in the Statement of security cover.
- f) Obtained a confirmation provided by management of Sundew Properties Limited, Intime Properties Limited, Gigaplex Estate Private Limited and K. Raheja IT Park (Hyderabad) Limited ("REIT SPVs") for the book value of assets against which other Debt Securities are mortgaged and traced to the book value of assets included in Table II Security cover on consolidated basis for the listed entity.
- g) Performed necessary inquiries with the management and obtained necessary representations.
- h) Tested the arithmetical accuracy of the information included in the Statement.
- i) Traced the fair value of the assets from the Valuation report issued by valuers provided to us by the Management on which we have placed reliance.
- j) Obtained the working prepared by the Management for compliance with the relevant ratios related to the Trust and REIT SPVs and recomputed the ratios.

The audited financial statements for the year ended 31 March 2024, have been audited by us, on which we have issued unmodified opinion vide our report dated 30 April 2024. Our audit of these financial statements was conducted in accordance with the Standard on Auditing("SAs") and other applicable authoritative pronouncements, issued by the Institute of Chartered Accountants of India ("ICAI"). This Standard requires that we plan and perform the audit to obtain reasonable assurance about whether the financial statements are free from material misstatement.

- 7. We conducted our examination and obtained the explanations in accordance with the Guidance Note on Reports or Certificates for Special Purposes issued by the ICAI. This Guidance Note requires that we comply with the ethical requirements of the Code of Ethics issued by the ICAI.
- 8. We have complied with the relevant applicable requirements of the Standard on Quality Control (SQC) 1, Quality Control for Firms that Perform Audits and Review Historical Financial Information, and Other Assurance and Related Services Engagements.

Conclusion

9. Based on the procedures performed as referred to in paragraph 6 above and according to the information, explanations and representation provided to us by the Management of the Investment Manager, nothing has come to our attention that causes us to believe that the details included in the Statement read with the notes related to the Trust have not been accurately extracted from audited books of account of the Trust and REIT SPVs for the year ended and as at 31 March 2024 and other relevant records and documents maintained by the Trust and REIT SPVs.

Restriction on Use and Distribution

10. This certificate is addressed and provided to the Board of Directors of the Investment Manager solely for the purpose of submission to the Stock exchanges/Debenture Trustee and should not be used by any other person or for any other purposes without our prior consent in writing. Accordingly, we do not accept or assume any liability or any duty of care for any other purpose or to any other person to whom this certificate is shown or into whose hands it may come without our prior consent in writing.

For **DELOITTE HASKINS & SELLS LLP**

Chartered Accountants (Firm's Registration No.117366W / W-100018)

Nilesh Vasant Shah Digitally signed by Nilesh Vasant Shah Date: 2024.04.30 13:49:49 +05'30'

Nilesh Shah

Partner Membership No. 49660 UDIN: 24049660BKFRQR6367

Place: Mumbai Date: 30 April 2024

Mindspace Business Parks REIT

Statement of Security Cover and Compliance Status of Financial Covenants for the year ended and as at 31 March 2024

Private Placement

a. The listed entity viz. Mindspace Business Parks REIT ("Mindspace REIT" / "REIT") through its manager K Raheja Corp Investment Managers LLP), ("Manager"), has vide its Executive Committee Meeting dated 28 February 2024, has issued the following listed debt securities: ISIN Private Placement/Public Issue Secured/ Unsecured Sanctioned amount (Rs. in Million) 3 400

b. Security Cover for listed debt securities at Standalone level:

INE0CCU07108

The financial information as at 31 March 2024 has been extracted from the audited books of account for the year ended 31 March 2024 and other records of the REIT and Mindspace Business Parks Private Limited ("MBPPL/ REIT SPV") (the "books of account and other records of REIT and MBPL").

Column A	Column B	Column C	Column D	Column E	Column F	Column G	Column H	Column I	Column J	Column K	Column L	Column M	Column N	Column O
		Exclusive Charge	Exclusive Charge	Pari- Passu Charge	Pari- Passu Charge	Pari- Passu Charge	Assets not offered as Security	Elimination (amount in negative)	(Total C to I)		Related to only the	ose items covered	by this certificate	
Particulars	Description of asset for which this certificate relate	Debt for which this certificate being issued	Other Secured Debt	Debt for which this certifica te being issued	Assets shared by pari passu debt holder (includes debt for which this certificate is issued & other debt with pari- passu charge)	Other assets on which there is pari- Passu charge (excluding items covered in column F)		debt amount considere d more than once (due to exclusive plus pari passu charge)		Market Value for Assets charged on Exclusive basis	Carrying /book value for exclusive charge assets where market value is not ascertainable or applicable (For Eg. Bank Balance, DSRA market value is not applicable)	Market Value for Pari passu charge Assetsviii Relating to Column F	Carrying value/book value for pari passu charge assets where market value is not ascertainable or applicable (For Eg. Bank Balance, DSRA market value is not applicable)	Total Value(=K+L+N + N)
(Rs. In Million)		Book Value	Book Value	Yes/No	Book Value	Book Value								
ASSETS														-
Property, Plant and Equipment/ Investment Property	NA	NA	NA	No	NA	NA		NA		NA	NA	NA	NA	
Capital Work-in- Progress	NA	NA	NA	No	NA	NA	- 4	NA	-	NA	NA	NA	NA	-
Right of Use Assets	NA	NA	NA	No	NA NA	NA		NA	-	NA	NA	NA	NA	-
Goodwill	NA	NA	NA	No	NA	NA		NA	-	NA	NA	NA	NA NA	-
Intangible Assets	NA	NA	NA	No	NA	NA		NA		NA	NA	NA	NA.	
Intangible Assets under Development	NA	NA	NA	No	NA	NA		NA		NA	NA	NA	NA NA	-
Investment	NA	NA	NA NA	No	NA	NA	1,54,103	NA	1,54,103	NA	NA	NA	NA NA	
Investment Property (Note 6, 7, 2 and 10)	Note 8	1,669	NA	No	NA	NA		(1,669)		6,233	NA	NA	NA	6,23
Investment Property under Construction (Note 10)	Note 8		NA	No	NA	NA					NA	NA	NA NA	
Finance Lease (Note 6, 7, 2 and 10)	Note 8	176						(176)		NA	NA	NA	NA NA	
Loans	NA	NA	NA	No	NA	NA	43,818	NA	43,818	NA	NA	NA	NA NA	
Inventories (Note 4, 5 and 8)	Note 8	3	NA	No	NA	NA		*		NA	NA	NA	NA NA	
Trade Receivables (Note 4, 5 and 8)	NA	2	NA	No	NA	NA		(2)		NA	2		NA NA	-
Cash and Cash Equivalents (Note 11)	NA	NA	NA	No	NA NA	NA	3.038	NA	3,038	NA NA	NA	NA	NA	-
Bank Balances other than Cash and Cash Equivalents (Note 11)	NA NA	NA	NA	No	NA	NA	*	NA		NA	NA	NA	NA	
Others	NA	NA	NA	No	NA	NA	952		952	NA	NA	NA	NA	
Total	i i	1,847		-	120	2	2.01.911	(1,847)	2,01,911	6,233	2	- 1	-	6,23
LIABILITIES														
Debt securities to which this certificate pertains (Note 1)	Secured, listed, rated, non-cumulative, taxable, transferable, redeemable non-convertible debentures (NCD Series 8)*	3,400	NA	No	NA	NA	NA	(8)	3,392	NA	NA	N.A	NĄ	
Other debt sharing pari-passu charge withabove debt	NA		NA	No	NA	NA	NA	NA	-	NA	NA	NA	NA	1 -
Other Debt (Note 2 and 10A)	NA		29,898	No	NA	4,986	1,446	(4.986)	31.344	NA	NA	NA	NA	-
Subordinated debi	NA		NA	No	NA	NA	NA	NA		NA	NA	NA	NA	
Borrowings (Note 3)	NA	1	NA	No	NA	NA	NA	NA	341	NA	NA	NA	NA	
Bank	NA	not to be filled	NA	No	NA	NA	NA	NA	-	NA	NA	NA	NA	
Debt Securities	NA		NA	No	NA	NA	NA	NA	12.1	NA	NA	NA	NA	3
Others	NA		NA	No	NA	NA	NA	NA		NA	NA	NA	NA	
Trade payables	NA	2	NA	No	NA	NA	15	NA	15	NA	NA	NA	NA	
Lease Liabilities	NA		NA	No	NA	NA	NA	NA	5+1	NA	NA	NA	NA	
Provisions	NA		NA	No	NA	NA	NA	NA	14.0	NA	NA	NA	NA	
Accrued Interest on Debt	NA	1	795	No	NA	9	34	(9)	830					
Others	NA	NA	NA	No	NA	NA	62	NA	62	NA	NA	NA	NA	
Total		3,401	30,693		Ve.	4,995	1,557	(5,003)	35,643	12	ue:		<u>_</u>	33
Cover on Book Value		0.54			NA									
Cover on Market Value (Note 7)		1.83			NA									
		Exclusive Security Cover Ratio			Pari-Passu Security Cover Ratio									

Note 1: Value of NCD excludes Ind AS adjustment of Rs 8 Million, which is eliminated to ensure liability is reconciled with balance sheet

Note 2: For the purpose of the preparation of the table above, we have considered book value of assets Secured which are in the books of K Raheja IT Park Limited (Subsidiary/ REIT SPV). We have eliminated the same through column I to reconcile with financials.

Note 3: Other debts are secured against assets of other REIT SPVs which are disclosed in Table II - Security cover on consolidated basis.

Note 4: While determining outstanding receivables as on 31 March 2024, the balances considered are net of advances, if any. Also, common area maintenance charges and other utility charges payable by the tenant with respect to the maintenance of the Mortgaged Properties are included.

Note 5: The above receivables are with respect to the mortgaged properties only. Fair value of receivable approximates its carrying value.

Note 6: Book value of Investment Property is written down value of the secured asset. The common cost which is not identifiable against secured asset is not allocated (including cost of Power Assets). Further, Ind AS adjustment are not considered on secured assets.

Note 7: Market value of secured assets has been calculated as per the requirement of the Debenture Trust Deed.

Note 8: first ranking sole and exclusive security interest, by way of an equitable mortgage on identified units in buildings 1, 4, 5 and Amenity buildings as mentioned in the trust deed. situated on a notionally demarcated land admeasuring approximately 27.826 square metres. being and situated at Village Yerawada. Taluka Haveli. District Pune and within the limits of Pune Municipal Corporation, and bounded

Note 9: Assets which are not identifiable at the building level but are mortgaged against the debt/borrowing have not been bifurcated/ disclosed separately.

Note 10. The market value of the security has been considered based on the valuation reports issued by an independent valuer as at 31 January 2024.

Note 10A: other debt includes commercial paper issued during Q3 FY 2023-2024.

Note 11. The monies lying to the credit of Escrow account as set out under the Mortgage Documents is excluded for computing Security cover in the above table







Statement of Security Cover and Compliance Status of Financial Covenants for the year ended and as at 31 March 2024

b. Security Cover on Consolidated basis for listed debt securities:

Table II - Security cover on Consolidated basis for the listed entity

Column A	Column B	Column C	Column D	Column E	Column F	Column G	Column H	Column I	Column J	Column K	Column L	Column M	Column N	Column O
		Exclusive Charge	Exclusive Charge	Pari-Passu Charge	Pari-Passu Charge	Pari- Passu Charge	Assets not offered as Security	Eliminati on (amount in negative)	(Total C to I)		Related to only t	hose items covered	t by this certificate	
Particulars	Description of asset for which this certificate relate	Debt for which this certificate being issued	Other Secured Debt	Debt for which this certifics te being issued	Assets shared by pari- passu debt holder (includes debt for which this certificate is issued & other debt with pari-passu charge)	Other assets on which there is pari- Passu charge (excluding items covered in column F)		debt amount considere d more than once (due to exclusive plus pari passu charge)		Market Value for Assets charged on Exclusive basis	Carrying /book value for exclusive charge assets where market value is not ascertainable or applicable (For Eg. Bank Balance, DSRA market value is not applicable)	Market Value for Pari passa charge Assesswii Relating to Column F	Carrying value/book value for pari passu charge assets where market value is not ascertainable or applicable (For Eg. Bank Balance, DSRA market value is not applicable)	Volume Set 43
(Rs. In Million)		Book Value	Book Value	Yes/No	Book Value	Book Value	7 1		W					
ASSETS														
Property, Plant and Equipment/ Investment Property	NA NA	NA NA	NA	No	NA.	NA		NA	-	NA	NA	NA	NA	
Capital Work-in- Progress	NA NA	NA NA	NA	No	NA	NA		1321		NA	NA	NA	NA	
Right of Use Assets	NA NA	NA NA	NA	No	NA	ÑĀ		NA	-	NA	NA	NA	NA	
Goodwill	NA NA	NA NA	NA	No	NA	NA		NA		NA	NA	NA	NA	
Intangible Assets	NA NA	NA NA	NA	No	NA	NA		101		NA	NA	NA	NA NA	
Intangible Assets under Development	NA NA	NA NA	NA	No	NA NA	NA		1.77	3	NA	NA	NA	NA	
Investment	NA NA	NA	NA	No	NA	NA	1,54,103	NA	1,54,103	NA	NA	NA	NA	
Investment Property (Note 6, 7, 2 and 8)	Note 11	15,311	NA	No	1,476	NA		(16,787)	*		NA	NA	NA	-
Investment Property under Construction	Note 11	390	NA	No	82	NA NA		(472)	9	76,636	NA	NA	NA	76,6
Finance Lease	Note 11	579	NA	No	NA	NA		(517)			NA	NA	NA	
Loans	NA	NA	NA	No	NA	NA	43,818	NA	43,818		NA	NA	NA	
Inventories	Note 11	•	NA	No	NA	NA				NA		NA	NA	
Trade Receivables (Note 4, 5 and 2)	Note 11	120	NA	No	NA	NA		(120)	3	NA	120		NA	1
Cash and Cash Equivalents (Note 9)	NA	NA NA	NA	No	NA	NA	3,038	NA.	3,038	NA	NA	NA	NA	-
Bank Balances other than Cash and	NA	NA	NA	No	NA	NA		NA		NA	NA	NA	NA	
Cash Equivalents (Note 9)	NA.	NA NA	NA	140	INA	NA NA		INA						
Others (Note 3)	NA	NA	NA	No	NA	NA	952		952		NA	NA	NA	
Total		16,399		16	1,558		2,01,911	(17,957)	2,01,911	76,636	120			76.
LIABILITIES														
Debt securities to which this certificate ertains (Note 1)	Note 10	33.400	NA	No	NA	NA	NA	(110)	33,290	NA	NA	NA	NA	
Other debt sharing pari-passu charge with bove debt (Note 10)	NA		NA	Yes	7,258	NA	NA	(7,258)	-	NA	NA	NA	NA	
Other Debt (Note 10A)	NA		NA	No	NA	NA	1,440	NA	1.446	NA	NA	NA	NA	
Subordinated debt	NA		NA	No	NA	NA	NA	NA		NA	NA	NA	NA	
Вогтоwings	NA	not to be filled	NA	No	NA.	NA	NA	NA	0	NA	NA	NA	NA NA	
Bank	NA NA		NA	No	NA	NA	NA	NA	= =	NA NA	NA	NA	NA	
Debt Securities	NA NA		NA	No	NA NA	NA	NA	NA NA	7	NA	NA	NA	NA	
Others	NA NA		NA	No	NA	NA	NA	NA	24	NA	NA	NA	NA	
rade pavables	NA		NA	No.	NA	NA	15		15	1111	NA	NA	NA	
Lease Liabilities	NA		NA	No	NA	NA	NA	NA	- 2	NA	NA	NA	NA	-
rovisions	NA		NA	No	NA	NA	NA	NA		NA	NA	NA	NA	
Accrued Interest on Debt	NA	796	NA	No	9	NA NA	34				NA	NA	NA	
Others	NA	NA NA	NA	No	NA	NA	62		62		NA	NA	NA	
Total .		34,196		3 2 3	7,267	-	1,557	(7,377)	35,643					
over on Book Value		0.48			0.21									
over on Market Value (Note 7 and 11)		2.24			Note 7									
		Exclusive Security Cover Ratio			Pari-Passu Security Cover Ratio									

Note 1: Ind AS adjustment amounting to Rs 110 million is disclosed in Column 1 to reconcile the balance of NCDs/MLDs/GBs with financial statements.

Note 2: For the purpose of the preparation of the table above, we have considered book value of assets Secured which are in the books of REIT SPVs. We have eliminated the same through column I to reconcile with financials

Note 3: Assets which are not identifiable at the building level but are mortgaged against the debt/borrowing have not been bifurcated/ disclosed separately

Note 4: While determining outstanding receivables as on 31 March 2024, the balances considered are net of advances, if any Also, common area maintenance charges and other utility charges payable by the tenant with respect to the maintenance of the Mortgaged Properties are included. Note 5: The above receivables are with respect to the mortgaged properties only. Fair value of receivable approximates its carrying value.

Note 6: Book value of Investment Property is written down value of the secured asset. The common cost which is not identifiable against secured asset is not allocated (including cost of Power Assets). Further, Ind AS adjustment are not considered on secured assets.

Note 7: Market value of investment Properly is written down value of the secured asset. The common cost which is not identifiable against secured asset is not allocated (including cost of Power Assets). Further, the AS adjustment are not considered on secured asset. The common cost which is not identifiable against secured asset is not allocated (including cost of Power Assets). Further, the AS adjustment are not considered on secured asset. Note 7: Market value of security has been considered based on the valuation reports issued by an independent valuer for the value as at 31 March 2024 except for NCD 6 and NCD 8 where valuation date is 1 April 2024 and 31 January 2024 respectively Note 9. The monies lying to the credit of Escrow account as set out under the Mortgage Documents is excluded for computing Security cover in the above table.

Note 10: There are other borrowings in the books of REIT SPV which are sharing the same Pari Passu secured assets and Hence amount of such other debts has been disclosed and then eliminated from column I to reconcile with financials.

Note 10A other debt includes commercial paper issued during Q3 FY 2023-2024.





Mindspace Business Parks REIT
Statement of Security Cover and Compliance Status of Financial Covenants for the year ended and as at 31 March 2024
Note 11: Summary of all the debts, security, book value and Market value.

(Rs. In Million)

(Rs. In Million)											Rutio	200
Name of Debt (NCDs/MLDs)	Security	Debt at Face value excluding Ind AS impact	Accraed Interest	Investment Property	Investment Property under	Finance Lease	Trade Receivables	Inventory	Total	Market Value	Book Value	Market Value
10 year G-Sec linked secured, listed, senior, taxable, non- cumulative, rated, principal protected – market linked, redeemable, non-convertible debentures ("Market Linked Debentures / MLD Series 2")	First and exclusive charge being created by way of equitable mortgage on the aggregate leasable area of approximately 13,71,442 Sq. Ft. or thereabouts in buildings no. 12A and Units of Building 12B of Madhapur, Hyderabad (approx. 12,69,140 sq. ft. in building no. 12A and approx. 1,02,302 sq. ft. in building no. 12B) together with the proportionate undivided right, title and interest in the notionally demarcated land admeasuring approximately 29,842 sq. mtrs on which the said two building no. 12A and 12B, out of all those pieces and parcels of larger land that are situated, lying and being in Madhapur Village, Serilingampally Mandal, Ranga Reddy District, Hyderabad ("Mortgaged Properties"), for MLD Series 2 (Sundew Properties Limited).	3,750	791	1,591	Construction 10		22		1,622	2 10,270	0.36	2,27
Secured, listed, senior, taxable, non-cumulative, rated, edeemable non-convertible debentures (NCD Series 2)	a) First and exclusive charge being registered by way of simple mortgage (including receivables arising therefrom) on the aggregate leasable area of approximately 151,460 Sq. Ft. or thereabouts in building no. 4 of Commerzone Yerawada together with the proportionate undivided right, title and interest in the notionally demarcated land admeasuring approximately 9,561 sq. mtrs on which the said building, out of all those pieces and parcels of larger land that are situated, lying and being in Village Yerawada, Taluka Haveli, District Pune ("Mortgaged Properties") of NCD Series 2 (Mindspace Business Park Private Limited)			325		21	3		34	3 1,911	0.46	2.55
Secured, listed, senior, taxable, non-cumulative, rated, edecmable non-convertible debentures (NCD Series 3) Note 10)	a) First and exclusive charge being registered by way of simple mortgage on the carpet area of approximately 5,52,974 Sq. Ft. (save and except entire 2nd floor admeasuring 11,883 Sq. Ft. carpet area in building no. 2) (the building no. 2) situated on the Mortgage land along with proportionate covered and open parking spaces, in Building 2 together with all the beneficial rights, title and interest of the Assets SPV in appurtenant to Building 2 and all erections. The Building 2 is situated on a portion of the Mortgage Land admeasuring 8.04 Hectares, which portion is notified as a Special Economic Zone & first and exclusive charge being registered by way of simple mortgage on the identified units with aggregating to carpet area of approximately 4,61,527 Sq. Ft. (identified units of building no. 3) situated on the Mortgage land along with proportionate covered and open parking spaces, in Building 3 together with	5,000	3	4,135	3		7	Sè.	4,14	5 11,081	0.83	2 22
	all the beneficial rights, title and interest of the Assets SPV in appurtenant to Building 3 and all erections ("Mortgaged Properties") of NCD Series 3 as further detailed in transaction documents A first ranking pari passu charge by way of a simple mortgage over the Mortgaged Land as further detailed in transaction documents (Gigaplex Estate Private Limited)	7,258	9	1,476	82	2	•	Ų.	1,55	8 Note 7	0.21	Note 7
Secured, listed, senior, taxable, non-cumulative, rated, redeemable non-convertible debentures (NCD Series 4)	a) First ranking sole and exclusive security interest by way of an equitable mortgage on carpet area of approximately 779,466 sq ft in building 12 D (identified units in building) along with the common areas, usage and access rights appurtenant to the units mortgaged in Building 12D as mentioned in the trust deet, situated on a notionally demarcated land admeasuring approximately 17414.77 square metres (equivalent to 4.30 acres), forming part of a portion of land admeasuring 14.02 hectares equivalent to 34.64 acres or thereabout declared as 'Special Economic Zone' land from and out of the larger piece of land bearing Survey no. 64(part), lying, being and situated at Madhapur Village, Serilingampally Mandal, Ranga Reddy District, Hyderabad (Sundew Properties Limited).	5,000	1	3,305	1	335	5	. 51	3,64	5 12,846	0 73	2.57
Secured, listed, rated, secured, non-cumulative, taxable, ransferable, redeemable non-convertible debentures "Mindapace REIT Green Bond 1")	First and exclusive charge registered by way of equitable mortgage (including receivables arising therefrom) on the aggregate leasable area of approximately 1.067 million square feet or thereabouts in buildings no. 5B and 9 of Mindspace Madhapur under SPV Intime Properties Limited (approx. 245,977 sq. ft. in building no. 5B and approx. 821,717 building no. 9) together with the proportionate undivided right, title and interest in (i) the notionally demarcated land admeasuring approximately 7,169.90 square metres (equivalent to. 1.7717 acres) on which Building 5B is situated, and (ii) the notionally demarcated land admeasuring approximately 16,871.82 square metres (equivalent to. 4.17 acres) on which Building 9 is situated.		1	1.048	174		25	2	1,24	7 11,996	0.23	2 15
recured. Iisted, rated, non-cumulative, taxable, transferable, edeemable non-convertible debentures (NCD Series 6)	a) first ranking sole and exclusive security interest, by way of a registered simple mortgage on identified units in buildings 6, 7 and 8 of Commerzone Yerwada adding to a cumulative carpet area of approximately 0.7msf across these 3 buildings at Commerzone Yerwada, Pune along with the common areas, usage and access rights appurtenant to the units mortgaged in Buildings 6, 7 and 8 as mentioned in the trust deed, situated on a notionally demarcated land admeasuring approximately 26,162 square metres, forming part of a portion of land larger land admeasuring 1,03,919 square metres (after deducting 21 square metres for road from total extent of 1,03,940 square metres) at Village Yerwada, Taluka Haveli, District Pune and within the limits of Pune Municipal Corporation		1	2.373	11	48	13	=	2.44	6 10,917	0.49	2.19
Secured, listed, rated, non-cumulative, taxable, transferable, edeemable non-convertible debentures (NCD Series 7)	first ranking sole and exclusive security interest, by way of an equitable mortgage on identified units in buildings 2A, 2B and 10 of Mindspace Madhapur adding to a cumulative carpet area of approximately 0.73 msf across these 3 buildings in buildings 2A, 2B and 10 as mentioned in the trust deed, situated on a notionally demarcated land admeasuring approximately 36,258 square metres, being and situated at Mindspace Madhapur. Madhapur Village, Serilingampally Mandal, Ranga Reddy District, Hyderabad		1	865	192	2	42	÷	1,09	9 11,382	0.22	2 28
Secured, listed, rated, non-cumulative, taxable, transferable, edeemable non-convertible debentures (NCD Series 8)*	first ranking sole and exclusive security interest, by way of an equitable mortgage on identified units in buildings 1, 4, 5 and Amenity building of Commerzone Yerwada adding to a cumulative leasable area of approximately 0.55 msf and carpet area of e.0.43 msf across these 4 buildings in buildings as mentioned in the trust deed, situated on a notionally demarcated land admeasuring approximately 27,826 square metres, being and situated at Village Yerawada, Taluka Haveli, District Pune and within the limits of Pune Municipal Corporation, and bounded		ď	1,669	5	176	2	-	1,84	7 6,233	0.54	1.8.
* This certificate is issued for the NCD 7 and accordingly Se		40,658	805	16,787	472	579	120	- 32	17,95	8 76,636	0.69	2.2





Mindspace Business Parks REIT

Statement of Security Cover and Compliance Status of Financial Covenants for the year ended and as at 31 March 2024

c) Compliance of all the covenants of the issue in respect of listed debt securities of the Trust:

We have examined the compliances made by the listed entity in respect of the covenants of the issue of the listed debt securities (NCD's) and certify that the such covenants of the issue

I. Other covenants at Mindspace Business Parks REIT (the "REIT") Consolidated level

Particulars Particular Part	Rs. in million
Net Debt to NOI before regulatory income and expenses	
Net Debt (A) [Refer Note 3 & 4]	67,368
NOI before regulatory income and expense for the year ended 31 March 2024 (B) [Refer Note 1 & 2]	19,181
Net Debt to NOI before regulatory income and expenses (A)/(B)	3.51
Maximum Net Debt to NOI before regulatory income and expenses as per Debenture Trust Deed for the aforesaid debentures	6.00
Loan to Value Ratio	
Loan (C)	67,368
Value of asset (D) [Refer Note 5]	3,12,048
Loan to Value Ratio (C)/(D)	22%
Maximum Loan to Value ratio as per Debenture Trust Deed for the aforesaid debentures	49%

Notes:

- I NOI is determined on the basis of earnings before interest, depreciation and amortisation and tax after extinguishing the movement in all regulatory deferral account balances from other income and expenses
- 2 NOI is for the year ended from 1 April 2023 to 31 March 2024

weete N chlica

- 3 Gross debt for REIT is external financial indebtedness availed including interest on the basis of its consolidated financial statements
- 4 Gross Debt includes amortization charges recorded as per Ind-AS in the financial statements
 5 Value of asset at consolidated level for the purpose of this calculation is fair value of investment properties, investment properties under construction and fair value of Camplus

For and on behalf of K Raheja Corp Investment Managers Private Limited (Formerly known as K Raheja

Corp Investment Managers LLP)
(acting as Manager of Mindspace Business Parks REIT)

Preeti Chheda

Chief Financial Officer

30 April 2024 Place Mumbai

Chartered Accountants Lotus Corporate Park 1st Floor, Wing A- G CTS No.185/A, Jay Coach Off Western Express Highway Goregaon (East) Mumbai - 400 063 Maharashtra, India

Tel: +91 22 6245 1000 Fax: +91 22 6245 1001

REF: NVS/2023-24/053

Independent Auditor's Certificate on Statement of Other Covenants ("the Statement") in respect of Non-convertible Debentures issued at Asset SPV - Sundew Properties Limited

To,

The Board of Directors,

K. Raheja Corp Investment Managers Private Limited (formerly known as K Raheja Corp Investment Managers LLP) (The "Investment Manager")

(Acting in capacity as the Investment Manager of Mindspace Business Parks REIT) Plot No. C -30, Block 'G',

Opp. SIDBI, Bandra Kurla Complex, Bandra (East), Mumbai 400051

- 1. This certificate is issued in accordance with the terms of our engagement letter dated July 18, 2023.
- 2. We, Deloitte Haskins & Sells LLP, the statutory auditors of Mindspace Business Parks REIT ("the Trust"/ "REIT") and Sundew Properties Limited ("Sundew") have been requested by the Management of the Investment Manager to certify the Statement in respect of Nonconvertible Debenture issued at Asset SPV Sundew for the year ended 31 March 2024.

The Statement is prepared by the Management of Investment Manager and Sundew from the audited books of account and other relevant records and documents maintained by the Trust and Sundew as at 31 March 2024 pursuant to Regulation 56(1)(d) of Securities and Exchange Board of India (Listing Obligations and Disclosure Requirements) Regulations, 2015 and Regulation 15(1)(t) of Securities and Exchange Board of India (Debenture Trustees) Regulations, 1993 as amended (hereinafter referred together as "the SEBI Regulations")and Debenture Trust Deed dated September 24, 2021 for the purpose of submission to Catalyst Trusteeship Limited, Debenture Trustee of the above mentioned Non-convertible Debentures (hereinafter referred to as "the Debenture Trustee"). The responsibility for compiling the information contained in the Statement is of the Management of the Investment Manager and the same is initialed by us for identification purposes only.

Management's responsibility

3. The preparation of the Statement is the responsibility of the Management of the Investment Manager and Sundew, including the preparation and maintenance of all accounting and other relevant supporting records and documents. This responsibility includes collecting, collating, validating data and design, implementation and maintenance of internal control relevant to the preparation and presentation of the Statement and applying an appropriate basis of preparation; and making estimates that are reasonable

in the circumstances. The management is solely and entirely responsible for determining the fair value of the assets included in the statement.

4. The Management of the Investment Manager and Sundew is also responsible for ensuring that the Trust complies with all the relevant requirements of the SEBI Regulations and Debenture Trust Deed for providing all relevant information to the Debenture Trustees and for complying with all the covenants as prescribed in the Debenture Trust Deed.

Auditor's responsibility

- 5. Our responsibility, for the purpose of this certificate is to provide a limited assurance on whether the details included in the Statement related to the Sundew in respect of the Nonconvertible Debentures for the year ended 31 March 2024 have been accurately extracted from the audited books of account and other relevant records and documents maintained by the Trust and Sundew. This did not include the evaluation of adherence by the Trust and Sundew with all the applicable guidelines of the SEBI Regulations.
- 6. The engagement involves performing procedures to obtain sufficient appropriate evidence to provide limited assurance on the Statement as mentioned in paragraph 5 above. The procedures performed vary in nature and timing from, and are less in extent than for, a reasonable assurance engagement. Consequently, the level of assurance obtained in a limited assurance engagement is substantially lower than the assurance that would have been obtained had a reasonable assurance engagement been performed.

Accordingly, we have performed the following procedures in relation to verification of the Statement:

- a) Read the Statement received from the management of Investment manager.
- b) Obtained the working prepared by the Management for compliance with the relevant ratios related to the Trust and Sundew and recomputed the ratios.
- c) Traced the fair value of the assets from the Valuation report issued by Independent valuers provided to us by the Management on which we have placed reliance.
- d) Tested the arithmetical accuracy of the information included in the Statement.
- e) Performed necessary inquiries with the management and obtained necessary representations.

The audited financial statements for the year ended 31 March 2024, have been audited by us, on which we have issued unmodified opinion vide our report dated 29 April 2024 and 30 April 2024 for Sundew and Trust. Our audit of these financial statements was conducted in accordance with the Standard on Auditing (SAs) and other applicable authoritative pronouncements issued by the Institute of Chartered Accountants of India ("ICAI"). Those Standards require that we plan and perform the audit to obtain reasonable assurance about whether the financial statements are free of material misstatement.

7. We conducted our examination and obtained the explanations in accordance with the Guidance Note on Reports or Certificates for Special Purposes issued by the ICAI. This Guidance Note requires that we comply with the ethical requirements of the Code of Ethics issued by the ICAI.

8. We have complied with the relevant applicable requirements of the Standard on Quality Control (SQC) 1, Quality Control for Firms that Perform Audits and Review Historical Financial Information, and Other Assurance and Related Services Engagements.

Conclusion

9. Based on the procedures performed as referred to in paragraph 6 above and according to the information, explanations and representation provided to us by the Management of the Investment Manager and Sundew, nothing has come to our attention that causes us to believe that the details included in the Statement related to the Sundew have not been accurately extracted from audited books of account of the Trust and Sundew for the year ended 31 March 2024 and other relevant records and documents maintained by the Trust and Sundew.

Restriction on Distribution

10. This certificate is addressed to and provided to the Governing Board of the Investment Manager solely for the purpose to submission to the Stock exchanges/Debenture Trustee and should not be used by any other person or for any other purpose. Accordingly, we do not accept or assume any liability or any duty of care for any other purpose or to any other person to whom this certificate is shown or into whose hands it may come without our prior consent in writing.

For Deloitte Haskins & Sells LLP
Chartered Accountants

(Firm's Registration No. 117366W/ W-100018)

Nilesh Digitally signed by Nilesh Vasant Shah

Vasant Shah
Date: 2024.04.30
13:46:39 +05'30'

Nilesh Shah

Partner Membership No. 49660

UDIN: 24049660BKFRQS3298

Mumbai, 30 April, 2024

Mindspace Business Parks REIT Statement of Security Cover and Compliance Status of Financial Covenants

The listed entity viz. Sundew Properties Limited ('the Company' or 'Issuer') has vide its Finance committee resolution 28 September 2021 and information memorandum/ offer document and under Debenture Trust Deed (including Supplementary Debenture Trust Deed), has issued listed debt securities. We certify that the financial covenants at Mindspace Business Parks REIT Consolidated level and at Sundew Properties Limited (Issuer) level have been complied by the entity.

i. Statement of covenants at Mindspace Business Parks REIT (the "REIT") Consolidated level

Particulars	Rs. in million
Gross Debt to EBITDA before regulatory income and expenses	
Gross Debt (A) [Refer Note 3 & 4]	70,618
EBITDA before regulatory income and expense for the year ended 31 March 2024 (B) [Refer Note 1 & 2]	17,988
Gross Debt to EBITDA before regulatory income and expenses (A)/(B)	3.93
Maximum Gross Debt to EBITDA before regulatory income and expenses as per Debenture Trust Deed for	5.00
Loan to Value Ratio	
Gross Debt	70,618
Less: Cash & Cash Equivalents	3,250
Loan (C)	67,368
Value of asset (D) [Refer Note 5]	3,12,048
Loan to Value Ratio (C)/(D)	22%
Maximum Loan to Value ratio as per Debenture Trust Deed for the aforesaid debentures	49%

Notes:

- 1 EBITDA for REIT is determined on the basis of earnings before interest, depreciation and amortisation and tax after extinguishing the movement in all regulatory deferral account balances from other income and expenses.
- 2 EBITDA is for the year ended from 1 April 2023 to 31 March 2024.
- Gross debt for REIT is external financial indebtedness availed including interest on the basis of its consolidated financial statements.
- Gross Debt includes amortization charges recorded as per Ind-AS in the financial statements.
- Value of asset at consolidated level for the purpose of this calculation is fair value of investment properties, investment properties under construction and fair value of Camplus

For and on behalf of K Raheja Corp Investment Managers Private Limited (Formerly known as K Raheja Corp Investment Managers LLP) (acting as Manager of Mindspace Business Parks REIT)

fuctor ochlice

Preeti Chheda Chief Financial Officer 30 April 2024





ANNEXURE 3



A. Statement of utilization of issue proceeds:

Name of the Issuer	ISIN	Mode of Fund Raising (Public issues/ Private placement)	Type of instrument	Date of raising funds	Amount Raised (Rs. in crore.)	Funds utilized (Rs. in crore.)	Any deviation (Yes/ No)	If 8 is Yes, then specify the purpose of for which the funds were utilized	Remarks, if any
1	2	3	4	5	6	7	8	9	10
Mindspace Business Parks REIT	INEOCCU07108	Private Placement	34,000 (thirty-four thousand) listed, rated, secured, non-cumulative, taxable, transferable, redeemable non-convertible debentures of a nominal value of INR 1,00,000 (Indian Rupees one lakh only) each at par for an aggregate principal amount of INR 340,00,00,000 (Indian Rupees three hundred and forty crore only)		340	340	No	NA	-

B. Statement of deviation/ variation in use of Issue proceeds:

Particulars	Remarks
Name of listed entity	Mindspace Business Parks REIT
Mode of fund raising	Private placement
Type of instrument	Non-Convertible Debentures
Date of raising funds	March 21, 2024
Amount raised	Rs. 340 Crores

K Raheja Corp Investment Managers Private Limited

(acting as the Manager to Mindspace Business Parks REIT)

Corporate Identification Number (CIN): U68200MH2023PTC406104

Regd. Office: Raheja Tower, C-30, Block 'G', Bandra Kurla Complex, Bandra (E), Mumbai – 400 051

Phone: +91 - 22- 2656 4000 | www.mindspacereit.com



Report filed for quarter ended	March 31, 2024
Is there a deviation/ variation in use of funds raised?	No
Whether any approval is required to vary the objects of the issue stated in the prospectus/ offer document?	NA
If yes, details of the approval so required?	NA
Date of approval	NA
Explanation for the deviation/ variation	NA
Comments of the audit committee after review	NA
Comments of the auditors, if any	NA

Objects for which funds have been raised and where there has been a deviation/ variation, in the following table:

Original object	Modifie d object, if any	Original allocation (Rs. In crores)	Modified allocation, if any	Funds utilize d (Rs. In crores)	deviation/ variation for the quarter according to applicable object (in	Remarks, if any
For general corporate purposes including for payment of fees and expenses in connection with the Issue, repayment of existing financial indebtedness of the Issuer, direct or indirect acquisition of commercial properties and for providing loans to the Group SPVs of the Issuer (directly or indirectly) for meeting their construction related expenses, working capital or general corporate requirements, repayment of the existing financial indebtedness of the Group SPVs, for providing inter-company deposits to other Group SPVs in connection with their operations, and/or acquisition of commercial properties directly or indirectly by way of purchase of any securities of other entities holding commercial properties in	NA	340	NA	340	Rs. crore and in %) NA	NA

K Raheja Corp Investment Managers Private Limited (acting as the Manager to Mindspace Business Parks REIT)

Corporate Identification Number (CIN): U68200MH2023PTC406104

Regd. Office: Raheja Tower, C-30, Block 'G', Bandra Kurla Complex, Bandra (E), Mumbai – 400 051

Phone: +91 - 22- 2656 4000 | www.mindspacereit.com



accordance with Applicable Laws. The net proceeds may also be
utilized in the interim in cash equivalent investments, fixed
deposits, mutual funds in Accordance with applicable laws.
Deviation could mean:
a. Deviation in the objects or purposes for which the funds have been raised.
b. Deviation in the amount of funds actually utilized as against what was originally disclosed.

For and on behalf of K Raheja Corp Investment Managers Private Limited (Formerly known as K Raheja Corp Investment Managers LLP) (acting as the Manager to Mindspace Business Parks REIT)

Bharat Sanghavi Company Secretary & Compliance Officer Membership No. : A13157

Chartered Accountants
Lotus Corporate Park
1st Floor, Wing A- G
CTS No.185/A, Jay Coach
Off Western Express Highway
Goregaon (East)
Mumbai - 400 063
Maharashtra, India

Tel: +91 22 6245 1000 Fax: +91 22 6245 1001

REF: NVS/2023-24/054

To,

The Board of Directors,

K. Raheja Corp Investment Managers Private Limited (formerly known as K Raheja Corp Investment Managers LLP) (The "Investment Manager")

(Acting in capacity as the Investment Manager of Mindspace Business Parks REIT)

Plot No. C -30, Block 'G',

Opp. SIDBI, Bandra Kurla Complex,

Bandra (East), Mumbai 400051

Statutory Auditor's Certificate on Statement of Utilization of the Funds raised by issuance of Non-Convertible Debentures Series 6 ("NCDs") by Mindspace Business Parks REIT

- 1. This certificate is issued in accordance with the terms of our engagement letter dated July 18, 2023.
- 2. We, Deloitte Haskins & Sells LLP, the statutory auditors of Mindspace Business Parks REIT (the "Trust") have been requested by the Management of the Investment Manager to state whether the financial information contained in the attached "Statement of Utilization of Funds raised by issuance of Non-Convertible Debentures on June 01, 2023 by Mindspace Business Parks REIT as at March 31, 2024 (the "Statement") has been appropriately extracted from the audited books of account and other records of the REIT (the "books of account and other records of Trust"). We have been informed by the Management of Investment Manager that as per Regulation 56(1)(a) of Securities and Exchange Board of India (Listing Obligations and Disclosure Requirements) Regulations, 2015 ("SEBI LODR"), the certificate is required for submission to the Catalyst Trusteeship Limited (the "debentures trustee") in accordance with the requirements of Debenture Trust Deed dated May 26, 2023 The statement has been initialed by us for identification purpose only.

Management's responsibility

- 3. The preparation of the Statement is the responsibility of the Management of the Investment Manager. This responsibility includes designing, implementing and maintaining internal control relevant to the preparation and presentation of the Statement, and applying an appropriate basis of preparation; and making estimates that are reasonable in the circumstances. The Management of the Investment Manager is also responsible for the maintenance of proper books of account and other records and documents containing relevant details about the utilisation of proceeds from NCDs.
- 4. The Management of the Investment Manager is also responsible for ensuring compliance with the requirements of SEBI LODR, the debenture trust deed, debt listing agreement and for providing all relevant information to the Securities and Exchange Board of India.

Auditor's responsibility

- 5. Our responsibility, for the purpose of this certificate, is to provide a limited assurance on the financial information in the Statement by comparing the said information with the corresponding amounts and particulars in the books of account and the records of the Trust.
- 6. We conducted our examination of the Statement in accordance with the Guidance Note on Reports or Certificates for Special Purposes issued by The Institute of Chartered Accountants of India (ICAI) and the Standards on Auditing specified under Section 143(10) of the Act. This Guidance Note requires that we comply with the ethical requirements of the Code of Ethics issued by the ICAI.
- 7. We have complied with the relevant applicable requirements of the Standard on Quality Control (SQC) 1, Quality Control for Firms that Perform Audits and Review Historical Financial Information, and Other Assurance and Related Services Engagements.

- 8. The procedures performed in limited assurance engagement vary in nature and timing from, and are less in extent than for, a reasonable assurance engagement; and consequently, the level of assurance obtained in a limited assurance engagement is substantially lower than the assurance that would have been obtained had we performed a reasonable assurance engagement. For the purpose of this certificate, we have:
 - a. Obtained details of funds raised by issuance of NCD by the Trust, from the management;
 - b. Obtained the accompanying statement prepared by the Management giving details of funds raised and utilised based on audited books of account (the "Statement").
 - c. Obtained the issue memorandum from the management and traced the amount raised as per issue memorandum to the amounts mentioned in the Statement and found such amounts to be in agreement;
 - d. Obtained the bank statement of the Trust and traced the funds raised amount mentioned in the Statement to the bank statement of the Trust for such fund-raised and found such amounts to be in agreement;
 - e. Traced the amounts appearing under row 'Amount of utilization of fund" and amounts as per the bank statements provided by the Management for fund utilisation and found such amounts to be in agreement;
 - f. Re-computed the mathematical accuracy of the Statement and found it to be correct;
 - g. Conducted relevant management inquiries and obtained necessary representation.
- 9. We have no responsibility to update this report for events and circumstances occurring after the date of this report.

Conclusion

10. On the basis of our verification of the audited books of account and other relevant records, nothing has come to our attention that causes us to believe that the amounts contained in the Statement is not appropriately extracted from the audited books of account and other records of the Trust.

Restriction on Distribution

11. This certificate is addressed to and provided to the Board of Directors the Investment Manager solely for the purpose to submit the accompanying statement to Catalyst Trusteeship Limited, the trustee of the NCDs, for compliance with its obligations under the SEBI LODR and debenture trust deed and should not be used by any other person or for any other purpose. Accordingly, we do not accept or assume any liability or any duty of care for any other purpose or to any other person to whom this certificate is shown or into whose hands it may come without our prior consent in writing.

For **Deloitte Haskins & Sells LLP**Chartered Accountants

(Firm's Registration No. 117366W/ W-100018)

Nilesh Digitally signed by Nilesh Vasant Shah Date: 2024.04.30 13:44:05 +05'30'

Nilesh Shah Partner Membership No. 49660 UDIN: 24049660BKFRQT5387

Mumbai, 30 April 2024

Statement of Utilization of Funds raised by issuance of Non-Convertible Debentures Series 6 on June 01, 2023, by Mindspace Business Parks REIT as at March 31, 2024.

Particulars	Rs. in Million
Sources of Funds:	
Funds raised by 50,000 Listed, Rated, Secured, Non-Cumulative, Taxable, Transferable, Redeemable, Non-Convertible Debentures of face value of Rs. 1,00,000 each.	5,000
Total (A)	5,000
Object clause as mentioned in the Information Memorandum:	
For general corporate purposes including for payment of fees and expenses in connection with the Issue, repayment of existing financial indebtedness of the Issuer, direct or indirect acquisition of commercial properties and for providing loans to the Group SPVs of the Issuer (directly or indirectly) for meeting their construction related expenses, working capital or general corporate requirements, repayment of the existing financial indebtedness of the Group SPVs, for providing inter-company deposits to other Group SPVs in connection with their operations, and/or acquisition of commercial properties directly or indirectly by way of purchase of any securities of other entities holding commercial properties in accordance with Applicable Laws.	
Amount of utilization of Funds:	
Payment of fees and expenses in connection with the issuance of the Debentures	
Providing loans to the Group SPVs	5,000
Total (B)	5,000
Balance (A) - (B)	-

Note:

The above amounts are extracted from the audited books of account and other relevant records of Mindspace Business Parks REIT.

For and on behalf of **K Raheja Corp Investment Managers Private Limited** (formerly known as K Raheja Corp Investment Managers LLP)
(acting as the Manager to Mindspace Business Parks REIT)

Puriti v church

Preeti Chheda

Chief Financial Officer Mumbai, 30 April 2024 acting through its Manager K Raheja Corp Investment Managers Private Limited





Chartered Accountants
Lotus Corporate Park
1st Floor, Wing A- G
CTS No.185/A, Jay Coach
Off Western Express Highway
Goregaon (East)
Mumbai - 400 063
Maharashtra, India

Tel: +91 22 6245 1000 Fax: +91 22 6245 1001

REF: NVS/2023-24/055

To,

The Board of Directors,

K. Raheja Corp Investment Managers Private Limited (formerly known as K Raheja Corp Investment Managers LLP) (The "Investment Manager")

(Acting in capacity as the Investment Manager of Mindspace Business Parks REIT)

Plot No. C -30, Block 'G',

Opp. SIDBI, Bandra Kurla Complex,

Bandra (East), Mumbai 400051

Statutory Auditor's Certificate on Statement of Utilization of the Funds raised by issuance of Non-Convertible Debentures Series 7 ("NCDs") by Mindspace Business Parks REIT

- 1. This certificate is issued in accordance with the terms of our engagement letter dated July 18, 2023.
- 2. We, Deloitte Haskins & Sells LLP, the statutory auditors of Mindspace Business Parks REIT (the "Trust") have been requested by the Management of the Investment Manager to state whether the financial information contained in the attached "Statement of Utilization of Funds raised by issuance of Non-Convertible Debentures on September 08, 2023 by Mindspace Business Parks REIT as at March 31, 2024" (the "Statement") has been appropriately extracted from the audited books of account and other records of the REIT (the "books of account and other records of Trust"). We have been informed by the Management of Investment Manager that as per Regulation 56(1)(a) of Securities and Exchange Board of India (Listing Obligations and Disclosure Requirements) Regulations, 2015 ("SEBI LODR"), the certificate is required for submission to the Catalyst Trusteeship Limited (the "debentures trustee") in accordance with the requirements of Debenture Trust Deed dated 31 August, 2023 The statement has been initialed by us for identification purpose only.

Management's responsibility

- 3. The preparation of the Statement is the responsibility of the Management of the Investment Manager. This responsibility includes designing, implementing and maintaining internal control relevant to the preparation and presentation of the Statement, and applying an appropriate basis of preparation; and making estimates that are reasonable in the circumstances. The Management of the Investment Manager is also responsible for the maintenance of proper books of account and other records and documents containing relevant details about the utilisation of proceeds from NCDs.
- 4. The Management of the Investment Manager is also responsible for ensuring compliance with the requirements of SEBI LODR, the debenture trust deed, debt listing agreement and for providing all relevant information to the Securities and Exchange Board of India.

Auditor's responsibility

- 5. Our responsibility, for the purpose of this certificate, is to provide a limited assurance on the financial information in the Statement by comparing the said information with the corresponding amounts and particulars in the books of account and the records of the Trust.
- 6. We conducted our examination of the Statement in accordance with the Guidance Note on Reports or Certificates for Special Purposes issued by The Institute of Chartered Accountants of India (ICAI) and the Standards on Auditing specified under Section 143(10) of the Act. This Guidance Note requires that we comply with the ethical requirements of the Code of Ethics issued by the ICAI.
- 7. We have complied with the relevant applicable requirements of the Standard on Quality Control (SQC) 1, Quality Control for Firms that Perform Audits and Review Historical Financial Information, and Other Assurance and Related Services Engagements.

- 8. The procedures performed in limited assurance engagement vary in nature and timing from, and are less in extent than for, a reasonable assurance engagement; and consequently, the level of assurance obtained in a limited assurance engagement is substantially lower than the assurance that would have been obtained had we performed a reasonable assurance engagement. For the purpose of this certificate, we have:
 - a. Obtained details of funds raised by issuance of NCD by the Trust, from the management;
 - b. Obtained the accompanying statement prepared by the Management giving details of funds raised and utilised based on audited books of account (the "Statement").
 - c. Obtained the issue memorandum from the management and traced the amount raised as per issue memorandum to the amounts mentioned in the Statement and found such amounts to be in agreement;
 - d. Obtained the bank statement of the Trust and traced the funds raised amount mentioned in the Statement to the bank statement of the Trust for such fund-raised and found such amounts to be in agreement;
 - e. Traced the amounts appearing under row 'Amount of utilization of fund" and amounts as per the bank statements provided by the Management for fund utilisation and found such amounts to be in agreement;
 - f. Re-computed the mathematical accuracy of the Statement and found it to be correct;
 - g. Conducted relevant management inquiries and obtained necessary representation.
- 9. We have no responsibility to update this report for events and circumstances occurring after the date of this report.

Conclusion

10. On the basis of our verification of the audited books of account and other relevant records, nothing has come to our attention that causes us to believe that the amounts contained in the Statement is not appropriately extracted from the audited books of account and other records of the Trust.

Restriction on Distribution

11. This certificate is addressed to and provided to the Board of Directors the Investment Manager solely for the purpose to submit the accompanying statement to Catalyst Trusteeship Limited, the trustee of the NCDs, for compliance with its obligations under the SEBI LODR and debenture trust deed and should not be used by any other person or for any other purpose. Accordingly, we do not accept or assume any liability or any duty of care for any other purpose or to any other person to whom this certificate is shown or into whose hands it may come without our prior consent in writing.

For **Deloitte Haskins & Sells LLP Chartered Accountants**

(Firm's Registration No. 117366W/ W-100018)

Nilesh Vasant Shah

Digitally signed by Nilesh Vasant Shah Date: 2024.04.30 13:44:55 +05'30'

Nilesh Shah Partner Membership No. 49660

UDIN: 24049660BKFRQU7044

Mumbai, 30 April 2024

Statement of Utilization of Funds raised by issuance of Non-Convertible Debentures Series 7 on September 08, 2023, by Mindspace Business Parks REIT as at March 31, 2024.

Particulars	Rs. in Million
Sources of Funds:	
Funds raised by 50,000 Listed, Rated, Secured, Non-Cumulative, Taxable, Transferable, Redeemable, Non-Convertible Debentures of face value of Rs. 1,00,000 each.	5,000
Total (A)	5,000
Object clause as mentioned in the Information Memorandum:	
For general corporate purposes including for payment of fees and expenses in connection with the Issue, repayment of existing financial indebtedness of the Issuer, direct or indirect acquisition of commercial properties and for providing loans to the Group SPVs of the Issuer (directly or indirectly) for meeting their construction related expenses, working capital or general corporate requirements, repayment of the existing financial indebtedness of the Group SPVs, for providing inter-company deposits to other Group SPVs in connection with their operations, and/or acquisition of commercial properties directly or indirectly by way of purchase of any securities of other entities holding commercial properties in accordance with Applicable Laws.	
Amount of utilization of Funds:	
Payment of fees and expenses in connection with the issuance of the Debentures	: e-
Providing loans to the Group SPVs	5,000
Total (B)	5,000
Balance (A) - (B)	

Note:

The above amounts are extracted from the audited books of account and other relevant records of Mindspace Business Parks REIT.

acting through its Manager K Raheja Cerp Investment Managers Private Limited

For and on behalf of **K Raheja Corp Investment Managers Private Limited** (formerly known as K Raheja Corp Investment Managers LLP)
(acting as the Manager to Mindspace Business Parks REIT)

funci v chle

Preeti Chheda

Chief Financial Officer Mumbai, 30 April, 2024





Chartered Accountants
Lotus Corporate Park
1st Floor, Wing A- G
CTS No.185/A, Jay Coach
Off Western Express Highway
Goregaon (East)
Mumbai - 400 063
Maharashtra, India

Tel: +91 22 6245 1000 Fax: +91 22 6245 1001

REF: NVS/2023-24/056

To,

The Board of Directors,

K. Raheja Corp Investment Managers Private Limited (formerly known as K Raheja Corp Investment Managers LLP) (The "Investment Manager")

(Acting in capacity as the Investment Manager of Mindspace Business Parks REIT)

Plot No. C -30, Block 'G',

Opp. SIDBI, Bandra Kurla Complex,

Bandra (East), Mumbai 400051

Statutory Auditor's Certificate on Statement of Utilization of the Funds raised by issuance of Non-Convertible Debentures Series 8 ("NCDs") by Mindspace Business Parks REIT

- 1. This certificate is issued in accordance with the terms of our engagement letter dated July 18, 2023.
- 2. We, Deloitte Haskins & Sells LLP, the statutory auditors of Mindspace Business Parks REIT (the "Trust") have been requested by the Management of the Investment Manager to state whether the financial information contained in the attached "Statement of Utilization of Funds raised by issuance of Non-Convertible Debentures on March 20, 2024 by Mindspace Business Parks REIT as at March 31, 2024" (the "Statement") has been appropriately extracted from the audited books of account and other records of the REIT (the "books of account and other records of Trust"). We have been informed by the Management of Investment Manager that as per Regulation 56(1)(a) of Securities and Exchange Board of India (Listing Obligations and Disclosure Requirements) Regulations, 2015 ("SEBI LODR"), the certificate is required for submission to the IDBI Trusteeship Services Limited (the "debentures trustee") in accordance with the requirements of Debenture Trust Deed dated March 18, 2024. The statement has been initialed by us for identification purpose only.

Management's responsibility

- 3. The preparation of the Statement is the responsibility of the Management of the Investment Manager. This responsibility includes designing, implementing and maintaining internal control relevant to the preparation and presentation of the Statement, and applying an appropriate basis of preparation; and making estimates that are reasonable in the circumstances. The Management of the Investment Manager is also responsible for the maintenance of proper books of account and other records and documents containing relevant details about the utilisation of proceeds from NCDs.
- 4. The Management of the Investment Manager is also responsible for ensuring compliance with the requirements of SEBI LODR, the debenture trust deed, debt listing agreement and for providing all relevant information to the Securities and Exchange Board of India.

Auditor's responsibility

- 5. Our responsibility, for the purpose of this certificate, is to provide a limited assurance on the financial information in the Statement by comparing the said information with the corresponding amounts and particulars in the books of account and the records of the Trust.
- 6. We conducted our examination of the Statement in accordance with the Guidance Note on Reports or Certificates for Special Purposes issued by The Institute of Chartered Accountants of India (ICAI) and the Standards on Auditing specified under Section 143(10) of the Act. This Guidance Note requires that we comply with the ethical requirements of the Code of Ethics issued by the ICAI.
- 7. We have complied with the relevant applicable requirements of the Standard on Quality Control (SQC) 1, Quality Control for Firms that Perform Audits and Review Historical Financial Information, and Other Assurance and Related Services Engagements.

- 8. The procedures performed in limited assurance engagement vary in nature and timing from, and are less in extent than for, a reasonable assurance engagement; and consequently, the level of assurance obtained in a limited assurance engagement is substantially lower than the assurance that would have been obtained had we performed a reasonable assurance engagement. For the purpose of this certificate, we have:
 - a. Obtained details of funds raised by issuance of NCD by the Trust, from the management;
 - b. Obtained the accompanying statement prepared by the Management giving details of funds raised and utilised based on audited books of account (the "Statement").
 - c. Obtained the issue memorandum from the management and traced the amount raised as per issue memorandum to the amounts mentioned in the Statement and found such amounts to be in agreement;
 - d. Obtained the bank statement of the Trust and traced the funds raised amount mentioned in the Statement to the bank statement of the Trust for such fund-raised and found such amounts to be in agreement;
 - e. Traced the amounts appearing under row 'Amount of utilization of fund" and amounts as per the bank statements provided by the Management for fund utilisation and found such amounts to be in agreement;
 - f. Re-computed the mathematical accuracy of the Statement and found it to be correct;
 - g. Conducted relevant management inquiries and obtained necessary representation.
- 9. We have no responsibility to update this report for events and circumstances occurring after the date of this report.

Conclusion

10. On the basis of our verification of the audited books of account and other relevant records, nothing has come to our attention that causes us to believe that the amounts contained in the Statement is not appropriately extracted from the audited books of account and other records of the Trust.

Restriction on Distribution

11. This certificate is addressed to and provided to the Board of Directors the Investment Manager solely for the purpose to submit the accompanying statement to IDBI Trusteeship Services Limited, the trustee of the NCDs, for compliance with its obligations under the SEBI LODR and debenture trust deed and should not be used by any other person or for any other purpose. Accordingly, we do not accept or assume any liability or any duty of care for any other purpose or to any other person to whom this certificate is shown or into whose hands it may come without our prior consent in writing.

For **Deloitte Haskins & Sells LLP Chartered Accountants**(Firm's Registration No. 117366W/ W-100018)

Nilesh Vasant Shah
Vasant Shah

Vasant Shah

Digitally signed by
Nilesh Vasant Shah
Date: 2024.04.30
13:45:41 +05'30'

Nilesh Shah Partner Membership No. 49660 UDIN: 24049660BKFRQV9062

Mumbai, 30 April, 2024

Statement of Utilization of Funds raised by issuance of Non-Convertible Debentures Series 8 on March 20, 2024, by Mindspace Business Parks REIT as at March 31, 2024.

Particulars	Rs. in Million
Sources of Funds:	
Funds raised by 34,000 Listed, Rated, Secured, Non-Cumulative, Taxable, Transferable, Redeemable, Non-Convertible Debentures of face value of Rs. 1,00,000 each.	3,400
Total (A)	3,400
Object clause as mentioned in the Information Memorandum:	
For general corporate purposes including for payment of fees and expenses in connection with the Issue, repayment of existing financial indebtedness of the Issuer, direct or indirect acquisition of commercial properties and for providing loans to the Group SPVs of the Issuer (directly or indirectly) for meeting their construction related expenses, working capital or general corporate requirements, repayment of the existing financial indebtedness of the Group SPVs, for providing inter-company deposits to other Group SPVs in connection with their operations, and/or acquisition of commercial properties directly or indirectly by way of purchase of any securities of other entities holding commercial properties in accordance with Applicable Laws.	
Amount of utilization of Funds:	
Payment of fees and expenses in connection with the issuance of the Debentures	-
Providing loans to the Group SPVs	3,400
Total (B)	3,400
Balance (A) - (B)	-

Note:

The above amounts are extracted from the audited books of account and other relevant records of Mindspace Business Parks REIT.

For and on behalf of **K Raheja Corp**Investment Managers Private Limited
(formerly known as K Raheja Corp Investment
Managers LLP)
(acting as the Manager to Mindspace Business
Parks REIT)

Present i chhear

Preeti Chheda

Chief Financial Officer Mumbai, 30 April 2024





